#### CORRECTION



# Correction to: COVID-19 Outcomes and Vaccination in People with Relapsing Multiple Sclerosis Treated with Ofatumumab

Anne H. Cross · Silvia Delgado · Mario Habek · Maria Davydovskaya ·

Brian J. Ward · Bruce A. C. Cree · Natalia Totolyan · Ratnakar Pingili ·

Linda Mancione · Xixi Hu · Roseanne Sullivan · Wendy Su ·

Ronald Zielman  $\cdot$  Ayan Das Gupta  $\cdot$  Xavier Montalban  $\cdot$ 

Kevin Winthrop

Published online: May 3, 2022 © The Author(s) 2022

Correction to: https://doi.org/10.1007/s40120-022-00341-z

In the published article a few errors have been identified, these have subsequently been rectified. Alterations were also made to sentences and reference numbering to improve the clarity of sentences and better reflect the published

The original article can be found online at https://doi. org/10.1007/s40120-022-00341-z.

A. H. Cross (⊠) Department of Neurology, Washington University, St. Louis, MO, USA e-mail: crossa@wustl.edu

S. Delgado University of Miami Miller School of Medicine, Miami, FL, USA

#### M. Habek

University Hospital Center Zagreb, University of Zagreb, School of Medicine, Zagreb, Croatia

M. Davydovskaya Moscow State Public Healthcare InsCity Clinical Hospital 24, Moscow, Russia

B. J. Ward Infectious Diseases Division, Research Institute of the McGill University Health Centre, Montreal, QC, Canada

B. A. C. Cree UCSF Weill Institute for Neurosciences, Department literature. These changes did not impact upon the conclusions of the article.

The specific corrections made are provided below:

#### Abstract

• The value of 14.3% has been amended to 14.4% as the calculated value was 14.38% ~ 14.4%.

#### Introduction:

• The value 9.7% was replaced with 15.5%,

of Neurology, University of California San Francisco, San Francisco, CA, USA

N. Totolyan First Saint Petersburg State Medical University, St. Petersburg, Russia

R. Pingili · L. Mancione · X. Hu · R. Sullivan · W. Su Novartis Pharmaceuticals Corporation, East Hanover, NJ, USA

R. Zielman Novartis Pharma B.V., Amsterdam, The Netherlands

A. D. Gupta Novartis Healthcare Private Limited, Hyderabad, India

X. Montalban Department of Neurology-Neuroimmunology, Centre d'Esclerosi Múltiple de Catalunya (Cemcat), Hospital Universitari Vall d'Hebron, Barcelona, Spain




Fig. 1 Patient designation in the open-label ALITHIOS study and post-marketing setting. <sup>a</sup> Patients in the open-label ALITHIOS study (N = 1703) rolled-over from the


and the value 1.6% was replaced with 1.97% to align with the value from cited reference number 9 (Prosperini L, et al. 2021).

## **Results:**

• The value 69.6% was replaced with accurate value 69.8%.

## **Discussion:**

- Value 1.6% was altered to 1.4% which is reported as the minimum value for mortality in multiple sclerosis (MS) patients treated with disease modifying therapies (DMTs). This value refers to mortality rate for natalizumab-treated MS patients. This aligns with data taken from reference number 12 (Simpson-Yap S, et al.).
- Value 21.5% was replaced with 20.9% as a maximum range value for hospitalization rate specific to general MS population. This aligns with data taken from reference number 12. (Simpson-Yap S, et al.).
- The value 13.3% was changed to 11.5% as a minimum range value from the cited references for hospitalization rate in MS patients



APOLITOS (n = 57), APLIOS (n = 279), and ASCLE-PIOS I/II (n = 1367) studies

treated with DMTs. This value refers to hospitalization rate for natalizumab-treated MS patients. This aligns with data taken from reference number 12. (Simpson-Yap S, et al.).

• The statement "Earlier studies found a higher risk of serious infections in patients with low IgG/IgM levels taking ocrelizumab" has been modified to "Earlier studies found an increased risk of serious infections in patients with low IgG levels taking ocrelizumab", taken from the newly added reference number 36 Hauser SL, et al.

## Figure 1:

• The number of serious cases and non-serious cases in the post-marketing reports section were corrected to Serious cases (n = 10) and Non-serious cases (n = 80).

## Figure 2:

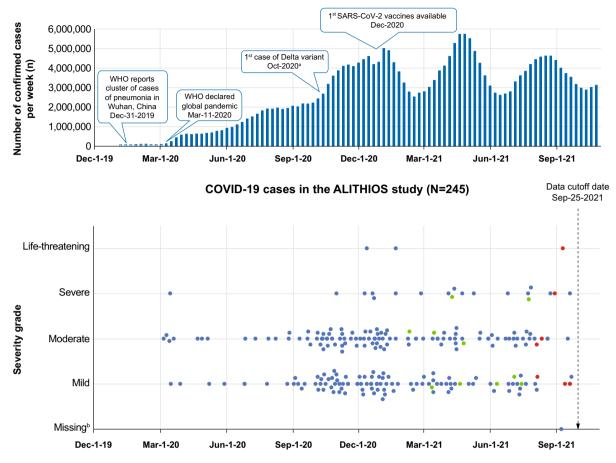
• The date listed for when the WHO declared a global pandemic was incorrect. This has been updated MARCH 11, 2020.

## References

• Reference 36 replaced with new reference: Hauser SL, Kappos L, Montalban X, et al. Safety of Ocrelizumab in Patients With

K. Winthrop

School of Public Health at Oregon Health and Science University, Portland, OR, USA



COVID-19 cases worldwide from WHO dashboard

**Fig. 2** COVID-19 cases over time in the open-label ALITHIOS study by severity and vaccine status. <sup>a</sup>First case of Omicron variant reported after data cut-off: November 24, 2021. <sup>b</sup>Severity grade for one patient was not yet reported at the time of data cut-off, as ALITHIOS is an

Relapsing and Primary Progressive Multiple Sclerosis Neurology. 2021 Oct 19; 97(16): e1546–e1559. https://doi.org/10.1212/WNL. 000000000012700.

• Reference 37 replaced with former #36: Jasin'ska E, Habek M, Wynn D, Dunphy S, Mancione L, Rennie N, Su W, Zielman R, Delgado S. Impact of ofatumumab on immune responses post-vaccination in RMS patients: ALITHIOS vaccination substudy design. In: Presented at 7th Congress of the European Academy of Neurology, (Virtual); June 19–22, 2021, OPR-207. ongoing study, and the data are subject to change. COVID-19, coronavirus disease; SARS-CoV-2, severe acute respiratory syndrome coronavirus-2; WHO, World Health Organization

• Reference 42 replaced with new reference: Apostolidis SA, Kakara M, Painter MM, et al. Cellular and humoral immune responses following SARS-CoV-2 mRNA vaccination in patients with multiple sclerosis on anti-CD20 therapy. Nat Med. 2021;27(11):1990–2001. https://doi.org/10. 1038/s41591-021-01507-2.

The original article has been corrected.

**Open Access.** This article is licensed under a Creative Commons Attribution-NonCommercial 4.0 International License, which permits any non-commercial use, sharing, adaptation, distribution and reproduction in any medium or format, as long as you give appropriate credit to the original author(s) and the source, provide a link to the Creative Commons licence, and indicate if changes were made. The images or other third party material in this article are

included in the article's Creative Commons licence, unless indicated otherwise in a credit line to the material. If material is not included in the article's Creative Commons licence and your intended use is not permitted by statutory regulation or exceeds the permitted use, you will need to obtain permission directly from the copyright holder. To view a copy of this licence, visit http://creativecommons.org/licenses/bync/4.0/.