

ADVERTIMENT. L'accés als continguts d'aquesta tesi queda condicionat a l'acceptació de les condicions d'ús establertes per la següent llicència Creative Commons: [c] ① ③ https://creativecommons.org/licenses/?lang=ca

ADVERTENCIA. El acceso a los contenidos de esta tesis queda condicionado a la aceptación de las condiciones de uso establecidas por la siguiente licencia Creative Commons: lang=es

**WARNING.** The access to the contents of this doctoral thesis it is limited to the acceptance of the use conditions set by the following Creative Commons license: https://creativecommons.org/licenses/?lang=en



Department of Business and Economics

International Doctorate in Entrepreneurship & Management (iDEM)

# **Doctoral Thesis**

Consumer Adoption Behaviour for Electric Vehicles.

A Holistic Research on Theories with Empirical Evidence on Motivational Factors when Adopting Electric Vehicles.

PhD Student: Kathrin Monika Buhmann

Supervisor: Prof. Dr. Josep Rialp

February 2023

## Declaration

I hereby declare that this doctoral thesis represents my own work as dissertation of the iDEM program (international Doctorate in Entrepreneurship and Management) at the Universitat Autònoma of Barcelona (UAB).

Wherever contributions of others are involved, every effort is made to indicate this clearly, with due reference to the literature, and acknowledgement of collaborative research and discussions. I clearly marked and separately listed all of the literature and all of the other sources which I employed.

I am aware that the violation of this regulation will lead to failure of the dissertation.

Kathrin Monika Buhmann

PhD Student, 1398652

Additional information: The doctoral thesis is written in British English as language guideline, although direct citations use the original language, which is often oriented toward American English. The paper "Consumers' preferences for electric vehicles: The role of status and reputation." which was published in the Elsevier Journal Transportation Research Part D: Transport & Environment is written in American language (see paper in Appendix).

### Acknowledgement

This journey of my doctoral thesis started in 2014 when I moved to Barcelona to study and enrol into the Master of Science MAREB program (Master of Applied Research in Economics and Business). It is a master's program focused on providing the relevant academic tools and knowledge necessary to complete a PhD doctoral program. However, after finishing the Master of Science in 2015, I started another master's in marketing to accumulate ECTS points necessary for the PhD program. This was because in Germany my bachelor's degree in "International Management and Relationship" was composed of 7 instead of 8 semesters, compared to the program in Spain. At the same time, and based on my background of coming from an entrepreneurial family and my previous work experiences at different companies, I decided to focus first on my industrial career and to continue with a prestigious Trainee/ Graduate program at Volkswagen Group Spain. However, 3 years later I got the opportunity to give classes at the UAB for Bachelor students in Marketing I and II. I loved this opportunity and learned a lot! After completing three semesters of classes, tutoring and exam preparation, I finally took the decision to focus on my PhD. So, in 2019, I asked Prof. Dr. Josep Rialp if he would be willing to support me as Supervisor and Director for my doctoral dissertation. He had already been my supervisor for my master's thesis, and I highly appreciate his undoubtedly best knowledge for statistics and solution-finding for the empirical part. Luckily, he accepted and for the past almost four years we maintained a very good supervisor-student relationship. He supported me in an excellent way during this time, and I am very grateful for all his help and professional support. I remember him telling me in the beginning, when I decided to realize the PhD parallel to the demanding work I have: "Kathrin, there might come a time where you want to put everything in a box to throw it into the ocean. If this moment comes, call me first and I'll try my best to convince you otherwise." Luckily, such a pronounced feeling didn't present itself, however I must admit that I got to my limits the last years. Specifically, the last two years were a real challenge, and I got the point where I calculated my time in minutes and I did sacrifices both for my social and health life. However, where's passion, there's motivation and determination  $\bigcirc$ . As my grandfather used to say: "You're the master of your own destiny.", which I always recalled to myself.

So, to start with, I'd like to thank Prof. Dr. Josep Rialp for his endless support and valuable help during the last years. He has always taken the time to review the status of my dissertation, to clarify doubts and to provide very useful recommendations. Furthermore, I'd like to thank my partner Johannes and my family who have supported me especially during the moments when I needed them the most. It is a great feeling to know that the people I love the most are always there to support me, to push me and to show me how far I have come. A special thanks to Mum, Papa, and my dear sister Andrea for all you do for me. And importantly, I would like to thank my dearest closest friends who know to whom I turn to. Thank you all for always believing in me! You

pushed me and lifted me back up, and this merit of my PhD doctoral thesis is also thanks to you. I am more than grateful that I can count on you as true friends. And finally, in a very humble way, I'd like to give credits to myself for my determination and prioritization to move forward and to finish my PhD. Now, I am looking forward to defending my dissertation and the next projects life will bring. I am so grateful for everything I have, and I am very excited for the future.

### Publications, Conferences & Invitations received:

Published paper "Consumers' preferences for electric vehicles: The role of status and reputation. Transportation Research Part D: Transport and Environment. Volume 114, 2023. https://doi.org/10.1016/j.trd.2022.103530

EMAC Annual Conference 2023: Chapter 3 sent to EMAC conference for May 2023. https://www.emacconference2023.org/

Invitation to the 2<sup>nd</sup> International Conference on Environmental Science & Green Energy which will be held at Hilton Paris Charles De Gaulle Airport, Paris, France from March 13-15, 2023. https://greenenergy.prideconferences.com/wp-content/uploads/2022/10/GreenEnergy-Brochure-2022-1-1.pdf

Invitation to the 2<sup>nd</sup> International Meet on Infrastructure and Construction (INFRAMEET2023) which will be held in Paris, France on June 05-07, 2023.

Invitation to the International Meet on Environmental Science and Engineering (IMESEMEET2023) which will be held in Rome, Italy during November 02-04, 2023.

## **Doctoral Thesis: Abstract**

The aim of this dissertation is to explore consumer behaviour for the adoption of Electric Vehicles (EVs), to understand the different drivers and barriers consumers face when adopting or not EVs, and to empirically assess the factors and characteristics of consumers. The motivation for this dissertation is the world-wide growing concern for environmentally friendly products and the pressure to reduce the carbon footprint. EVs are considered a sustainable transportation solution to reduce greenhouse gas emission and to mitigate the causes of climate change on a global level. EVs have the potential to alleviate environmental problems, especially in the transport sector. However, the adoption rate for EVs is still low and consumers seem to be a reluctant to adopting this kind of technology.

First, a systematic literature review was conducted to understand the different theories that are used to analyse consumers adoption intentions for EVs. The theories examined in Chapter 1 are systematically compared in their scope, approach, and findings to point out similarities and to create a foundation for future research in this field. Based on existing literature, particular interest is put on the Theory of Planned Behaviour and its antecedents, which is then applied to our own data set in Chapter 3.

Based on the literature review, Chapter 2 explores the perceptual and motivational reasons for consumers when adopting EVs. This chapter offers an empirical approach with a primary data set sample of n>2.000 to better understand the factors for EVs adoption. A multiple logit regression model was developed, and several different analyses were run to explore factors that influence the likelihood of buying an EV, applying different aspects such as demographic variables, car attributes and external environmental factors. It is found that age, being male, having children, education, living in urban areas, and previous experience positively influence EV adoption. Better infrastructure and information availability help to promote EVs. Referring to consumer behaviour, it appears that reputation-driven consumers prefer EVs only when the purchase price is more expensive than that of other vehicles, suggesting that true environmental concern is attenuated by reputation motives and that the desirability of EVs as sustainable products only exists when prices are more expensive. The role of status and reputation as important motive for the adoption of EVs is highlighted and is of great research interest. In summary, this chapter adds new insights into the adoption of EVs from a consumer behavioural perspective and confirms certain earlier findings while implementing new empirical approaches.

Ultimately, in Chapter 3, the Theory of Planned Behaviour is applied to the primary data set sample using Smart PLS4 to analyse the impact of attitude, subjective norm, perceived behavioural control, moral norm, and environmental concern. In addition, based on previous research highlighting the importance of experience, education, and gender, a new dimension of

consumers as variable "profile" is created. Several analyses within PLS SEM Modelling are conducted, such as PLS Algorithms, Bootstrapping, Multigroup Analysis. The empirical analysis shows that the constructs "Attitude", "Perceived behavioural control", "Subjective Norm", and "Moral Norm" have a direct positive impact on the adoption intention for EVs, with "Attitude" having the strongest relationship. As for the effect of "Environmental concerns", this construct showed a positive indirect impact on the adoption intention, while no direct relationship of EC towards adoption intention could be found. Among the mediating variables, "Moral Norm" showed the strongest impact on adoption intention via the construct "Environmental concern". The newly created variable "profile" showed no significant impact on the relationships towards adoption intention for EVs. The results confirm previous findings and serve as guideline for government and manufacturers. Based on the study's results, the appropriateness of the TPB model is confirmed and it has a good explanatory power in predicting consumers' intention to adopt BEVs.

In summary, the dissertation allows a deeper understanding of consumer behaviour for the adoption of EVs by applying systematic literature reviews and different statistical analyses based on an empirical primary dataset, thus revealing valuable contributions to the literature, and allowing for helpful conclusion for governments and industries.

### Keywords:

Electric vehicles, Battery Electric Vehicles, Consumer preferences, Consumer behaviour, Theories, Adoption intention, Reputation, Extended Theory of Planned Behaviour, Environmental concern, Attitude, Subjective norm, Sustainability issues

### **Table of Contents**

1	Intr	roduction	1
	1.1	The Role of Electric Vehicles today	1
	1.2	Description of different types of Electric Vehicles	
	1.3	Problem Statement	5
	1.4	Purpose of the Thesis: Brief Description of the Chapters	7
I)	Chap	ter 1: Systematic Literature Review	
1	The	eories on Consumer Adoption of Electric Vehicles	
	1.1	Abstract	
	1.2	Keywords	
	1.3	Introduction	
	1.4	Identifying relevant studies	
2	Pro	ocess Stages	
	2.1	Process Stage 1	
	2.2	Process Stage 2	
	2.3	Final Process Stage	
3	Sys	stematic Literature Research	
	3.1	Investigation of final Papers	
	3.2	Overview of final Papers	
	3.3	Key Results	
	3.3.	.1 (Extended) Theory of Planned Behaviour	
	3.3.	.2 Theory of Reasoned Action	
	3.3.	.3 Innovation Diffusion Theory	
	3.3.	.4 Technology Acceptance Model TAM	
	3.3.	.5 Other Theories	
4	Cor	nclusion and Recommendations	
	4.1	Discussion and Research Agenda	
	4.2	Policy Recommendations	
	4.3	Limitations and Future Research	
IJ	() Char	pter 2: Empirical Study	
1	Stu	dy on Consumer Behaviour	
	1.1	Abstract	
	1.2	Keywords	
	1.3	Introduction	
2	Lite	erature Review, Conceptual Model and Hypotheses	

	2.1	Past Research	n, Theoretical Framework and Respective Hypotheses	41
	2.1.	Consum	ers' Variables	42
	2.1.	2 Car Attr	ibutes	45
	2.1.	B Environ	mental Settings	46
	2.1.	Others		47
	2.2	Hypotheses a	nd Model	48
	2.2.	Final Mo	odel	49
3	Emj	virical Analysis	s: Introduction	50
	3.1	Data Collecti	on: The Survey	50
	3.2	Data and Des	cription of Variables	52
4	Emj	virical Results		53
	4.1	Most importa	nt Factors when buying a new Car	53
	4.1.	l Explorat	tory Factor Analysis	53
	4.1.	2 Multiple	Correspondence Analysis (MCA)	55
	4.1.	3 Relation	ship among Profiles and Factors	56
	4.2	Estimation of	the Explanatory Model: Analysis and Results	57
	4.2.	Model 1	Option 1: Logit Regression Only with Factors	58
	4.2.	2 Model 1	Option 2: Logit Regression with "Profile" and not Related Factors	59
	4.3	Further Analy	ysis: Consumer Behaviour when ssuming equal Prices	60
	4.3.	Model 2	Option 1: Logit Regression only with Factors	60
	4.3.	2 Model 2	Option 2: Logit Regression with "Profile" and not related Factors	62
	4.4	Results of Hy	potheses for both Models	63
	4.4.	Consum	er Hypotheses	63
	4.4.	2 Car Attr	ibutes Hypotheses	64
	4.4.	B Environ	mental Settings Hypotheses	65
	4.5	Comparison of	of both Models	67
5	Dise	ussion and Co	onclusion	68
	5.1.	Policy R	ecommendations	69
	5.1.	2 Limitatio	ons, Implications and Directions for Future Research	70
II	I) Cha	oter 3: Theory	y of Planned Behaviour	72
1			Behaviour	
	1.1	•		
	1.2			
	1.3	2		
2	Lite			
	2.1		nned Behaviour	

	2.2 Dete	erminants of (Extended) TPB	
	2.2.1	BEVs Adoption Intention	
	2.2.2	Attitude	
	2.2.3	Subjective Norm/ Social Norm	
	2.2.4	Perceived Behavioural Control	
	2.2.5	Moral Norm/ Integrated Personal Norm	
	2.2.6	Environmental Concern	
	2.2.7	Indirect impact of Environmental Concern	
	2.2.8	Moderating variables: Profile with Experience, Gender, and Education	
3	Research	Methodology	
	3.1 Con	structs and Description of Variables	
	3.2 Ana	lysis	
	3.2.1	Structural Equation Model (SEM)	
	3.2.2	Path Models with Latent Variables	
	3.2.3	Common Method Bias	
	3.2.4	Reliability and Validity Analysis	
	3.2.5	Structural Model (Path Coefficients)	
	3.2.6	Indirect effects SEM (Inner Model)	
	3.2.7	Multigroup	
4	Hypothes	ses: Results SEM Analysis	101
5	Discussio	on	103
6	Conclusi	ons	106
	6.1 Prac	tical Implications	106
	6.2 Lim	itations & Future Research	107
I	,	al Conclusions of Dissertation	
7	•	v and Contributions	
		tical Implications and Policy Recommendations	
	7.2 Lim	itations and Future Research	113
8	Reference	es	xiv
9	Appendic	Ces	xxix

### List of Tables

Table 1: Overview EVs Technology	4
Table 2: Overview Literature Review 49 papers (Chapter 1)	19
Table 3: Overview hypotheses with respective references (Chapter 2)	48
Table 4: Overview Variables (Chapter 2)	52
Table 5: 10 Factors defined through factor analysis (Chapter 2)	53
Table 6: Categories of New Variable "Profile" (Chapter 2)	56
Table 7: Oneway factors (Chapter 2)	56
Table 8: Logit regression Model 1 Option 1 (Chapter 2)	59
Table 9: Logit Regression Model 1 Option 2 with "profile" (Chapter 2)	59
Table 10: Logit Regression Model 2 Option 1 "Car_sameprice" (Chapter 2)	61
Table 11: Logit Regression Model 2 Option 2 "Car_sameprice" with "profile" (Chapter 2)	62
Table 12: Results Hypotheses (Chapter 2)	66
Table 13: Results of both Models with Option 1 and Option 2 (Chapter 2)	67
Table 14: Literature Review Research Studies and their constructs (Chapter 3)	78
Table 15: Chapter 3 Variables used to generate consumer's profile	88
Table 16: SEM Variables Likert Scale (Chapter 3)	89
Table 17: CMB VIF Loadings - Original Model (Chapter 3)	93
Table 18: Construct Reliability and Validity Analysis Results (Chapter 3)	94
Table 19: Discriminant validity: Heterotrait-monotrait ratio (HTMT) Matrix (Chapter 3)	95
Table 20: Fornell-Larcker criterion (Chapter 3)	95
Table 21: Bootstrapping Path Coefficient Matrix (Chapter 3)	96
Table 22: Indirect Effects SEM (Chapter 3)	97
Table 23: Variable "Profile" (Chapter 3)	97
Table 24: Results MICOM (Chapter 3)	99
Table 25: Permutation Multigroup Analysis (Chapter 3)	. 100
Table 26: Bootstrapping Multigroup Analysis – 1 (Chapter 3)	. 100
Table 27: Bootstrapping Multigroup Results – 2 (Chapter 3)	. 101
Table 28: Results Hypotheses (Chapter 3)	. 102

## List of Figures

Figure 1: Greenhouse gas emissions form transport in the EU	1
Figure 2: Newly registered electric cars by country	2
Figure 3: Targets per countries to phase out sales ICE cars	
Figure 4: Greenhouse gas emissions from transport in the EU	4
Figure 5: Focus Chapters Dissertation	7
Figure 6: Dissertation Approach	
Figure 7: 1st stage Web of Science Research process (Chapter 1)	
Figure 8: Evolution papers Web of Science "Electric vehicles" (Chapter 1)	14
Figure 9: Keywords combination EV and Consumer (Chapter 1)	
Figure 10: Final process of Literature Review (Chapter 1)	
Figure 11: Systematic Literature Review "The research cycle" (Chapter 1)	
Figure 12: R-Studio - Annual Scientific Production (Chapter 1)	
Figure 13: R-Studio Key words Results (Chapter 1)	
Figure 14: Theory of Planned behaviour (Chapter 1)	
Figure 15: Theory of Diffusion of Innovation by Rogers (Chapter 1)	
Figure 16: Framework TRA, TPB and TAM model (Chapter 1)	
Figure 17: Final Model Overview (Chapter 2)	
Figure 18: Results MCA Analysis (Chapter 2)	
Figure 19: Logit Regression Approach 2 Models (Chapter 2)	
Figure 20: TPB Examples Literature Review Other Models (Chapter 3)	
Figure 21: Overview Model with hypotheses (Chapter 3)	
Figure 22: PLS-SEM Model evaluation (Chapter 3)	
Figure 23: Final SEM Model with its relationships (Chapter 3)	
Figure 24: MCA Coordinate plot (Chapter 3)	
Figure 25: MICOM Approach (Chapter 3)	

## Appendix

Appendix 1: Extended Literature Review Chapter 1	xxx
Appendix 2: Results most important Factors Likert Scale (Chapter 2)	xxxix
Appendix 3: Factors Definition, Meand and Std. Dev.(Chapter 2)	xxxix
Appendix 4: Definition Variables for Factor Analysis	xl
Appendix 5: Factor Analysis/ Correlation (Chapter 2)	xli
Appendix 6: Factor Loadings and Unique Variances (Chapter 2)	xli
Appendix 7: Rotated Factor Loadings and Unique Variances -1 (Chapter 2)	xlii
Appendix 8: Rotated Factor Loadings and Unique Variances -2 (Chapter 2)	xliii
Appendix 9: Factor Rotation Matrix (Chapter 2)	xliii
Appendix 10: Survey for Empirical Research - English Version	xliv
Appendix 11: Harmans one-factor test (Chapter 3)	lvi
Appendix 12: Loading items SEM (Chapter 3)	lvi
Appendix 13: Convergent Validity Outer Loadings all items included except AI2	(Chapter 3)lvii
Appendix 14: Bootstrapping Path coefficients (Chapter 3)	lvii
Appendix 15: sFrancia Test Stata Results (Chapter 3)	lviii
Appendix 16: Published Paper Transportation Research Part D	lix

### List of Abbreviations

AFVs	Alternative Fuel Vehicles
AFVS	
ATT	Adoption Intention Attitude
AVE	Average variance explained
BEV	Battery Electric Vehicles
CFA	Confirmatory Factor Analysis
CMB	Common method bias
CMV	Common Method Variances
CO2	Carbon dioxide
CR	Composite reliability
CS	Car Sharing
CT	Constructive theory
DCE	Discrete Choice Experiment
DoI	Diffusion of Innovation
EC	Environmental Concern
EFA	Exploratory Factor Analysis
EM	Electro mobility
EU	European Union
EVs	Electric Vehicles
FCEVs	Fuel-cell electric vehicles
FFV	Flexible Fuel Vehicle
FT	Functional Theory
GHG	Greenhouse gas
HEVs	Hybrid Electric Vehicles
HTMT	Heterotrait-monotrait ratio matrix
ICEV	Internal Combustion Engine Vehicles
IDT	Innovation Diffusion Theory
IEA	International Energy Agency
JIF	Journal Impact Factor
LCM	Latent class model
MCA	Multiple Correspondence Analysis
MHEV	Mild-hybrid Electric Vehicle
MICOM	Measurement Invariance of Composite Models
MN	Moral Norm
NMIP	
OEM	Non-monetary incentives policy Original Equipment Manufacturer
OEMs	
PBC	Original Equipment Manufacturer Perceived behavioural control
PEOU	Perceived ease of use
PHEVs	
PLS	Plug-in Hybrid Vehicles
	Partial Least Squares
PSS	Product-service system
PU	Perceived usefulness
PVS	Personal Vehicle Sharing
REEV	Range-extended electric vehicle

SCI	Science Citation Index
SEM	Structural Equation Model
SN	Social/ Subjective norm
S-O-R	Stimulus-organism-response
TAM	Technology acceptance mode
TPB	Theory of Planned Behavior
TRA	Theory of Reasoned Action
UAB	Universitat Autonoma de Barcelona
UTAM	Unified Technology Acceptance Model
UTAUT	Unified Theory of Acceptance and Use of Technology
VBN	Value Believe Norm
VIF	Variance Inflation Factors
WoS	Web of Science

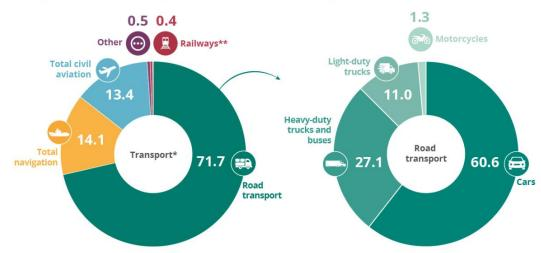
### 1 Introduction

#### **1.1 The Role of Electric Vehicles today**

Citing the importance of taking action in regards to climate change with its anthropogenic consequences are widely discussed and considered proven within the scientific community (Jochem et al., 2015). Many governments are promoting Electric Vehicles (EVs) to increase its market share (Gallagher & Muehlegger, 2011; Hardman et al., 2017; Li et al., 2019; Turcksin et al., 2013), while defining EVs as one possible solution to overcome environmental concerns. Air pollution in cities and growing environmental concerns result in a higher demand for acting responsibly for both companies and consumers.

The degradation of air quality concerns society's health on a global level, while transport emissions are responsible for around 25% of the European Union's (EU) total greenhouse gas emissions (GHG) (European Commission, 2022). The European Commission set ambitious targets for all 27 EU member states to reduce CO2 emissions of new cars and vans, aiming at a 55% reduction of emissions from cars by 2030, compared to 1990 levels. The goal is to be the first climate-neutral continent by 2050. The transport sector itself represents a quarter of Europe's GHG emissions and is considered the main cause of air pollution in cities (European Commission, 2022). Out of these emissions, over 70% stem from road transport, as the following figure shows.

Figure 1: Greenhouse gas emissions form transport in the EU





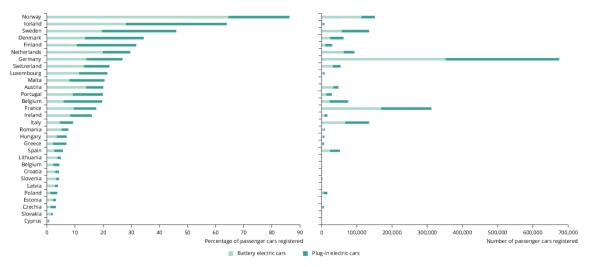
Source: European Commission, 2022

Therefore, in recent years, Plug-in Hybrid Electric Vehicles (PHEVs) and Battery Electric Vehicles (BEVs) have increased in relevancy in the field of sustainable transport. However, despite the increasing demand, the diffusion of EV is still limited, counting only 2,7% for BEV and 4,9% for PHEV of all cars registered in Spain in the end of 2021 (MSI Iberia, 2022). In 2019,

new registrations of electric cars increased significantly up to 2,1 million globally to boost the stock to 7,2 million electric cars (IEA, 2020). In 2020, Electric Vehicles sales even increased by 41% with 3 million vehicles worldwide (IEA, 2021). The Global Electric Vehicle Outlook highlighted that policy approaches show a clear, long-term transition into an economically sustainable environment and highlights the importance of technological progress in the electrification (IEA, 2021). The steady increase between 2013-2019 of the EU's domestic transport emissions is related to the growth in passenger transport volume (EEA, 2022a). Although greenhouse gas emissions (GHG) from the EU transport sector decreased in 2020, this decrease refers to an overall lower activity due to the Covid-19 pandemic, and road transport remains the main GHG contributor of all transport emissions (EEA, 2022a).

The following Figure 2 reports the number of newly registered electric cars in the EU27 and non-EU EEA countries (EEA, 2022b). In addition, Figure 2 shows Spain as bad performer referring to the percentage of electric cars registered, whereas countries such as Norway, Iceland, Sweden, Denmark, and Finland are considered Benchmark.

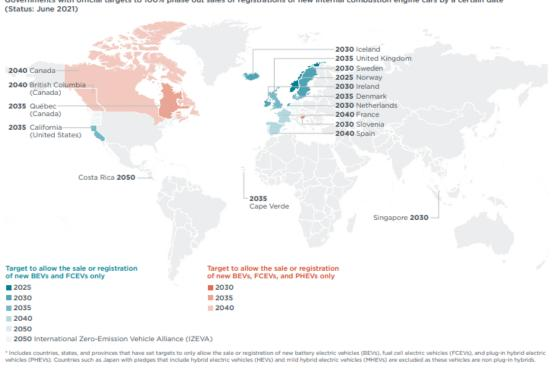
Figure 2: Newly registered electric cars by country



Source: EEA, 2022b

Furthermore, some countries have announced plans to ban internal combustion engine vehicles from city centres or excluding them from governmental supports, which marks an important step in the development of electric vehicles. In general, EU member states should implement additional measures to reduce transport emissions, and policies should focus on promoting further low-carbon fuels or electric cars, and they are also focusing on a modal shift to public transport (EEA, 2022a). Figure 3 provides a status worldwide of when governments plan to phase out sales or registrations of new internal combustion engine vehicles.

#### Figure 3: Targets per countries to phase out sales ICE cars



Governments with official targets to 100% phase out sales or registrations of new internal combustion engine cars by a certain date

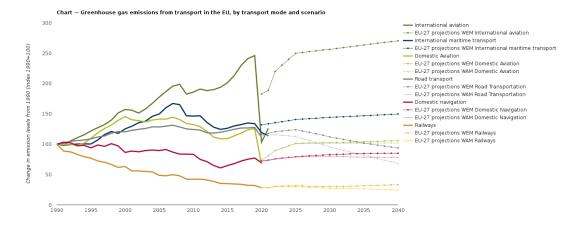
Source: ICCT, 2021

Considering these facts and figures, it is no surprise of the amount studies analysing contextual factors to incentive an EV purchase, and taxes and subsidies are considered as very important ones. Countries such as Denmark have exempted EVs from the car registration tax, like in Norway (Thogersen & Ebsen, 2019). In comparison to Europe, the market share of EVs in Spain is still expandable. The charging infrastructure in Spain in November 2022 is composed of 10.404 charging points (Electromaps, 2022).

#### **Description of different types of Electric Vehicles** 1.2

Although a steady trend for reducing greenhouse gas in Europe can be witnessed in recent years, the transport sector has not yet adequately followed and shows a significant relative contribution to overall GHG emissions in Europe (EEA, 2022a). Nevertheless, it is important to clarify that the transport sector shows lower greenhouse gas emission than aviation and maritime transport, but still needs to be more ambitious to achieve its goal set in the European Green Deal. The European Green Deal outlines a number of initiatives across all policy sectors defined by the EU with the aim of making the EU climate neutral by 2050 (European Commission, 2020). In general, the impact of Covid-19 induced a reduction of greenhouse gas emissions in 2020 in all sub-sectors as shown in the following Figure 4.





#### Source: EEA, 2022

EVs offer a viable alternative to conventional vehicles that could help to meet the target of reducing Co2. There exist different types of EVs, such as vehicles that are fully electric, standard hybrids, or rechargeable hybrids. The first group is powered entirely by electricity, and therefore produces no emissions while driving. In contrast, traditional vehicles called internal combustion engines (ICE) emit higher amounts of greenhouse gases and have internal combustion engines that burn petroleum. Based on the growing concerns towards environmental issues, Original Equipment Manufacturers (OEMs) are being pushed to produce more environmental-friendly cars, with regulations aimed at reducing  $CO_2$  emissions. Table 1 explains the different types of vehicles that have an internal combustion engine alongside a supplementary electric motor driven by a battery are not considered further for this research. HEVs do not require a drastic change in consumer behaviour due to their similarity to ICE vehicles, and therefore show less or nondisruptive innovation in transportation technology.

Vehicle type	Short name	Description	
Battery Electric Vehicles	BEVs	BEVs are powered entirely by an electric motor which works with batteries, and thus without any combustion gasoline engine. The batteries are usually larger than the ones for PHEVs and are rechargeable, so that the vehicle can be plugged into an external source of electricity. BEVs can also, like all electric vehicles, recharge their batteries through regenerative braking for which its kinetic energy is converted into electricity when slowing the car down. Such cars are zero emission vehicles.	
Plug-in Hybrid Electric Vehicles	PHEVs	PHEVs are made up of an electric or battery motor in combination with a gasoline engine, while the battery-powered electric motor is the main power source. It continues to use this electric motor until the battery is used up. The battery is often smaller than the one in pure BEVs. Such vehicles can be recharged with electricity or refuelled with gasoline and have very low emissions. Both HVs and PHEVs combine the internal combustion engine with	

		the battery and electric motor, but the PHEVs can be recharged from external sources, such as plugging them in at home, regenerative breaking, or by gas engine.
Hybrid electric vehicles	HEVs	HEV is a type of hybrid vehicle and electric vehicle and is mainly powered by an internal gasoline combustion engine. The electric motor is only used to complement this combustion engine. Such cars use the electric motor at low speeds and then change into gasoline power, in contrast to PHEVs. Thus, the main power source is still gasoline. In doing so, such cars combine benefits of both kinds of power sources and are considered a combination of low emission and conventional cars.
Fuel-cell electric vehicles	FCEVs	FCEVs runs on electricity using hydrogen from an on-board tank that is combined with atmospheric oxygen
Range- extended electric vehicles	REEVs	REEV is powered by an electric motor and a plug-in battery. The auxiliary combustion engine is used only to supplement battery charging.
All electric vehicles	AEVs	Abbreviation that includes both BEVs and FCEVs. In addition to charging from the electrical grid, both types are charged in part by regenerative braking, which generates electricity from some of the energy normally lost when braking.

\* Further types are existing, but are not explained in more detail here, e.g. hydrogen fuel cell vehicles, natural gas NGV

It is important to highlight that this dissertation aims to analyse the consumers of EVs from a marketing and managerial perspective. Thus, when focusing on the keyword "Electric vehicles", it is always examined from a consumer's point of view and not from a technical point of view.

### **1.3** Problem Statement

As previously explained, there is growing interest in EVs as a possible sustainable solution for the transportation sector. However, consumers are still reluctant to adopting this kind of technology, as it is reflected in the low adoption rates of EVs. Spain as southern country of the European Union lags behind in the adoption of EVs with only 2.7% for BEV and 4.9% for PHEVs of all vehicles registered in 2021 (MSI Iberia, 2022), compared to countries such as Norway, Iceland, Sweden and Denmark with shares of 86%, 64%, 46%, and 35% respectively (EEA, 2022a). On one side, society is demanding more environmental-friendly products to reduce carbon footprint, and on the other side, consumers in the transportation sector adopt EVs very slowly with EVs representing minor market share quotes. Despite the incentives and the EU's ambitious goals to reduce gashouse emissions in the transport sector, market diffusion of EVs is still low. Concisely, the road to the progress of the adoption for EVs still cannot be called a success. Therefore, what is the reason for consumer reluctance to adopt EVs? What are the motivational factors of adopting or not adopting an EVs from a consumer perspective? What are consumers' perceptions and attitudes towards EVs? What are the sociodemographic variables of a consumer who purchased EVs? This dissertation analyses the factors that hinder the adoption process for EVs from a consumer perspective, while examining the enablers that promote the adoption of EVs.

In order to shed light on this situation, it is critical to understand consumers' perception and behaviour. Consumer behaviour plays an essential role in business growth and marketing, and a company's success depends on the satisfaction of their consumers. Sundareswaran et al. (2022) defined consumer behaviour as "the study of consumers and how they choose or eliminate products" (Sundareswaran et al., 2022, p.82). The authors also pointed out the need to focus on the factors that influence consumer buying behaviour, in order to introduce specific measures. Herberz et al. (2020) mentioned the difficulty of changing specific consumer behaviour in more conservative sectors such as transportation. In brief, it is important to understand the different thought processes and attitudes consumers exert towards purchasing a specific product. Consumer behaviour is formed by social, economic, and environmental concerns which lead to new consumption demands and different strategies for companies (Hofenk et al., 2019). Although research on sustainable consumption is gaining attention and it is of interest whether the adoption process can be influenced by the social and moral context, this research area is still underrepresented, and further research is required. At the same time, there exist a research gap for the impact of status and reputation when adopting EVs. Griskevicius et al. (2010) found that status motives even led consumers to choose green products over nongreen products. This leads to the following question: Are consumers environmentally concerned or are they more status and reputation oriented when adopting EVs? At the same time, what influence does moral norm and environmental concern play? Thogersen and Ebsen (2019) found that consumers' intention to purchase an EV increases with their perceived moral obligation to choose an environmentalfriendly vehicle.

In current literature, there is very little academic evidence based on Spanish samples, which is another problem statement to highlight for this dissertation. It is important to consider the cultural differences between countries, and although academic results from other countries can serve as guidelines and can be related to Spanish consumers, it is still necessary to compare them with Spain and its cultural characteristics, based on empirical findings. Referring to Hofstede's dimensions (Hofstede, 2022), Spain stands out with a high score on the dimension called "power distance", which means that it is a hierarchical and autocratic society. It is also a society where "Uncertainty Avoidance", defined as the extent to which people feel threatened by unknown and ambiguous situations, scores highly, which in turn reflects the way consumers behave. Although Ashmore et al. (2018) did not focus on the context of Spain, the authors analysed the differences of symbolism of eco cars by including two of *Hofstede*'s cross-cultural dimensions such as power differential and individualism vs. collectivism.

In summary, further empirical research is needed to draw useful conclusions and to understand consumers' reluctance to adopt EVs. This dissertation aims to provide a deeper understanding of consumer behaviour based on an empirical dataset that allows for the investigation of sociodemographic, car attributes and environmental factors, while analysing the impact of experience as well as applying the Theory of Planned Behaviour with a focus on environmental concerns.

### 1.4 Purpose of the Thesis: Brief Description of the Chapters

In line with the Research Proposal presented in 2020, the dissertation aims to investigate consumer behaviour for the adoption of Electric Vehicles from a marketing and managerial perspective. With the aim to provide a complete overview, the dissertation is divided into different chapters, each with a different research objective to fulfil the requirements of an accumulative doctoral program such as the iDEM program. All chapters are coordinated and interrelated, and the results are used in the subsequent chapters. The following Figure 5 below shows the focus of the different chapters, while Figure 6 gives a more complete overview of their research questions, methodology and results.

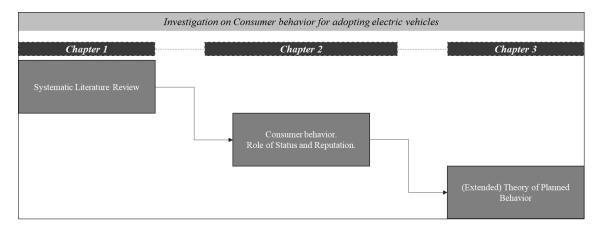


Figure 5: Focus Chapters Dissertation

In the first chapter, a systematic literature review on the consumer adoption theory for EVs is conducted. Several stages were applied to ensure the systematic approach behind, and the Web of Science (WoS) was used as the main platform to extract the relevant papers. A specific combination of keywords was defined, and the focus was on published papers written in English. Several process stages were realized to narrow down the initial 56.400 results obtained from the WoS first to 7.676 papers by defining the categories and document type, and then to 831 papers by redefining the categories. The result resulted into 146 papers with the keywords combination of (1) electric vehicles, (2) adoption and (3) theory. After some additional steps, 76 papers were finally yielded and their abstract were reviewed, from which 49 papers were finally selected for this systematic literature review. The research questions of the Chapter 1 are the following:

- 1. What theories are applied in research studies to provide a better understanding about EVs adoption and purchase intention, from a consumer point of view?
- 2. What theory is recommended for future research in this area?

The objective of this chapter is to gain a profound understanding of the different academic studies on consumer behaviour for EVs adoption and purchase intention, and to analyse the different theories that are applied in the studies to make a recommendation for future studies in this area. The conclusion was that the Theory of Planned Behaviour is the study that should be used to further investigate consumer behaviour based on different behavioural constructs. In summary, Chapter 1 is relevant to both Chapter 2 and Chapter 3, which are explained in the following.

In Chapter 2, the research contributes to the literature by providing insights into consumer behaviour for EVs in the form of an empirical investigation based on a Spanish sample as the primary data set, conducted in 2021. This study helps to uncover factors and barriers for the adoption intention of EVs. It identifies the socio-demographic characteristics of the EV consumers, while applying a structured and global approach that also includes environmental aspects and car attributes. Additionally, and most importantly, the study analyses consumer behaviour when all vehicles cost the same. Therefore, the variable of purchase price for EV was controlled for, and it was found in this scenario that reputation-driven consumers are not interested in the adoption of EVs. It seems that a higher purchase price of EVs compared to other vehicles allows for a certain exclusivity and an increase in status, which apparently is important for reputation-driven consumers. The study also allows to conclude corporate and governmental recommendations to target psychological barriers to the adoption of EVs. The research questions of Chapter 2 show a clear focus on the factors impacting consumers to adopt or not EVs, and on consumer behaviour if all vehicles cost the same:

- 1. What are the factors that influence the EVs adoption? Answering this main research question, this research will be able to answer further:
  - a. What does a consumer of EVs look like (sociodemographic variables)?
  - b. What role play experience, governmental incentives, information availability and other car attributes?
- 2. What happens if all vehicles cost the same?
- 3. Are consumers' status- and reputation-driven or do they really care about the environment?

Regarding the sociodemographic conclusions of Chapter 2, it is found that age, being male and having children, higher education and living in urban areas, having had previous experience with EVs influence the adoption of EVs positively. In summary, this chapter helps to confirm previous

findings in the literature and to fill an important research gap in the field of consumer behaviour with its focus on status and reputation.

Chapter 3 then continues the empirical research by applying the Theory of Planned Behaviour from Ajzen (1991), as it is concluded as recommendation in Chapter 1. In Chapter 3, the constructs "Attitude", "Perceived behavioural control", "Subjective Norm" are included as defined in the traditional TPB, and the theory is extended with "Moral Norm" and "Environmental Concern". In this chapter, the study focuses exclusively on Battery Electric Vehicles, which is another useful contribution to the literature, as this kind of technology requires more consumer effort due to its often unfamiliar technology and incorrect image. Yang & Tan (2019) explained that BEV is a new product to many people, and its influence and identity has not yet been formed. The focus on BEV was clearly stated in the survey to avoid any confusion with other EVs. In addition, Environmental Concern is a construct with high importance based on the literature review, for which we have analysed it both as an indirect and direct impact on the adoption intention. Chapter 3 focuses on the following research questions:

- What impact do the extended TPP constructs "Attitude" (ATT), "Perceived behavioural control" (PBC), "Subjective Norm" (SN), "Moral norm" (MN) and "Environmental Concerns" (EC) have on the consumer adoption intention (AI) of BEVs based on a Spanish sample set? What behavioural patterns can be concluded?
- 2. What role plays experience, gender, and education in the TPB model?

Smart PLS4 tool was applied for the Structural Equation Modelling, which allowed to run several analysis and tests such as Bootstrapping, Permutation Group Analysis, etc. It is found that ATT, PBC, SN and MN do exert a direct positive impact on the adoption intention while EC shows no direct impact but a strong indirect impact on AI via the other constructs. The results are very helpful to further understand consumer behaviour.

In summary, all three chapters have a clear line of investigation and as a complete document they give useful understandings of consumer behaviour towards the adoption of EVs. The following Figure 6 gives an overview of all chapters.

#### Figure 6: Dissertation Approach

	Chapter 1		Chapter 2		Chapter 3
	Systematic Literature Review Theories on Consumer Adoption of Electric Vehicles		Study on Consumer Behavior for Electric Vehicles assuming different and equal prices		Using extended theory of planned behavior (TPB) to predict
Title	Analyzing initiatives of electric vehicles activities to overcome environmental concerns		Are consumers rather reputation-driven than environmental- driven? An empirical study on consumer behavior for sustainability assuming different and equal prices for EVs		adoption intention of Battery Electric Vehicles in Spain.
Research Questions	<ol> <li>What theories are applied in research studies to provide a better understanding about EVs adoption and purchase intention, from a consumer point of view?</li> <li>What theory is recommended for future research in this area?</li> </ol>		<ol> <li>What are the factors that influence the EVs adoption? Answering this main research question, this research will be able to answer further:         <ul> <li>a. What does a consumer of EVs look like (sociodemographic variables)?</li> <li>b. What role plays experience, governmental incentives, information availability and other car attributes have?</li> </ul> </li> <li>What happens if all vehicles cost the same?</li> <li>Are consumers' status- and reputation-driven or do they really care about the environment?</li> </ol>		<ol> <li>What impact do the extended TPB constructs "Attitude" (Att), "Perceived behavioral control" (PBC), "Subjective Norm" (SN), "Moral norm" (MN) and "Environmental Concerns" (EC) have on the consumer adoption intention (AI) of BEVs based on a Spanish sample set? What behavioral patterns can be concluded?</li> <li>What role play experience, gender and education in the TPB model?</li> </ol>
		l I	Commence and the Arminical Analysis at 2140		Survey conducted: Empirical Analysis n = 1.816
Approach	Systematic Literature Review • Out of these 7.676, 232 paper (3%) refer to the country Spain as research country • in this review 49 papers were finally included		Survey conducted: Empirical Analysis n = 2.148 <ul> <li>Logit Regressions</li> <li>Factor Analysis, controlling for price</li> <li>Multigroup Analysis in STATA</li> </ul>		<ul> <li>Smart PLS4 SEM Modelling</li> <li>PLS Algorithm, Bootstrapping, Permutation Multigroup, Bootstrapping Multigroup</li> <li>Creating new variable in STATA</li> </ul>
Key output	<ul> <li>Most frequent theories used: Theory of Planned Behaviour (extended): 16 papers and TPB combined with other theories: 5.</li> <li>Theory of Reasoned Action, Technology Acceptance Model, Value-Belief-Norm, Norm-Activation Model, Stimulus-organism response Recommendation: Apply TPB</li> </ul>		<ul> <li>Age, being male and having children, higher education and living in urban areas, having had previous experience with EVs influence positively the adoption of EVs.</li> <li>If prices for all types of vehicles were the same, adoption for EVs seems less attractive especially for image and reputation driven individuals.</li> <li>Importance of having economic power to buy the more expensive EV in comparison to other vehicles. Social status plays a more important role than expected.</li> <li>Better infrastructure and information availability help to promote further EVs.</li> </ul>		<ul> <li>Att, PC, SN, and MN do exert a direct impact on adoption intention, whereby Attitude shows the strongest relationship.</li> <li>"Environmental concerns" show a positive indirect impact on the adoption intention, whereas no direct relationship of EC towards adoption intention could be found.</li> <li>The variable "profile" impacts positively on the relationship of the constructs towards adoption intention.</li> </ul>
	Derive co	onclu	sions and implications; discuss limitations and futur	e rese	arch lines 🗸
			Highlight: Publication of Article in Elsevier Journal (Transportation Research Part D) with Impact Factor 7		Highlight: Chapter sent to Conference

# I) Chapter 1: Systematic Literature Review

# **Chapter 1**

# Systematic Literature Review:

Theories on Consumer Adoption of Electric Vehicles

### **1** Theories on Consumer Adoption of Electric Vehicles

### 1.1 Abstract

The quest for a more environmentally friendly, sustainable future is more relevant today than ever. Electric vehicles (EVs), in comparison to conventional vehicles, have positive effects such as lower greenhouse gas emissions that help to mitigate the causes of climate change. The transition towards more sustainable transport means in the transport sector are key to achieving national climate targets. Despite the positive environmental impacts of EVs, their market share remains marginal. There are several papers analysing the factors on consumers' purchase intention and adoption of EVs. This chapter offers an in-depth literature review on different theories that are used to analyse consumer's purchase intention and adoption for EVs. The theories are systematically compared in their scope, approach, and findings to point out similarities and create a foundation for future research in this field. A strong focus is put on the Theory of Planned Behaviour and its antecedent theories. The goal is to provide a solid foundation for finding a suitable theory for future research on consumers' adoption for EVs. In addition, gaps and limitation are identified and suggestions for future research are provided.

### 1.2 Keywords

- Electric Vehicles
- Theory
- Adoption
- Consumer
- Behaviour
- Literature Review

### 1.3 Introduction

As previously highlighted, there are several papers analysing the factors behind the slow and marginal consumer adoption for EVs, with increasing interest in recent years. Several authors analysed socio-demographic variables to investigate on consumer's acceptance of EVs, with the objective of providing a better understanding of consumer behaviour and political and managerial guidelines. Schuitema et al. (2013) explained that the acceptance for EVs relies on consumer's perception of EVs. Consequently, in order to promote EVs, it is critical to understand consumers' perception and the possible barriers and drivers they face when adopting an EV. To further enrich the literature, this systematic literature review analyses different theories to explain consumer's

adoption for EVs, and hence, consumer behaviour. Therefore, this chapter addresses the following research questions:

- What theories are applied in research studies to provide a better understanding about EVs adoption and purchase intention, from a consumer point of view?
- What theory is recommended for future research in this area?

The literature review analyses results from different research studies regarding EVs and their adoption. During the systematic review process, the quality of the studies is evaluated with the aim of drawing conclusions about the different theories used to explain consumer behaviour. Another objective is to create a profound understanding of the present literature with possible gaps for future studies, especially as preparation for the subsequent chapters of this doctoral dissertation.

### 1.4 Identifying relevant studies

A systematic, structured literature review is conducted to provide a broad understanding of the field for consumer behaviour for the adoption of EVs as sustainable products. To this extent, the research review consists of several stages. The focus hereby is on the Clarivate Analytic's Web of Science (WoS) platform as main extractor of relevant papers. The WoS is a multidisciplinary research engine which serves both as a research tool for very diverse knowledge domains as well as a dataset for large-scale studies (Li et al., 2018). It is the "*world's leading scientific citation search and analytical information platform*" (Li et al., 2018, p.1). Dr. Eugene Garfield founded the Institute for Scientific Information and developed the Science Citation Index (SCI) to categorize and track scientific information which ultimately resulted in the Web of Science database. Based on the SCI, the Journal Impact Factor (JIF) was created to evaluate journals and to measure the quality of research. It is used globally for almost every knowledge domain (Li et al., 2018).

Additionally, the Research Gate Platform is used to locate missing papers that are not immediately accessible via the WoS platform. Besides the keyword combinations (explained in the following), the data search is limited to articles written in English language, and it is avoided to include any conference papers, book chapters or other un-published studies (proceedings papers).

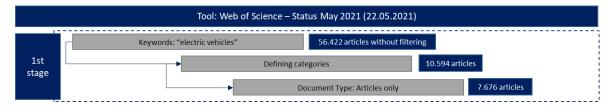
### 2 **Process Stages**

In order to obtain a global overview and profound knowledge and understanding of the research area, different process stages have been conducted to define the final sample to work with and to ensure an objective, systematic and profound knowledge acquirement.

### 2.1 Process Stage 1

In a first step, the key word "electric vehicles" is introduced in the platform Web of Science Core Collection which resulted in more than 56.400 results (status 22<sup>nd</sup> of May 2021) without applying any further filter. Different categories of the WoS were then refined, excluding electrical engineering, computer sciences, physics, chemistry, mechanics, telecommunications, thermodynamics, chemistry, or mathematics areas, to focus on management and marketing areas. This resulted in 7.676 papers.

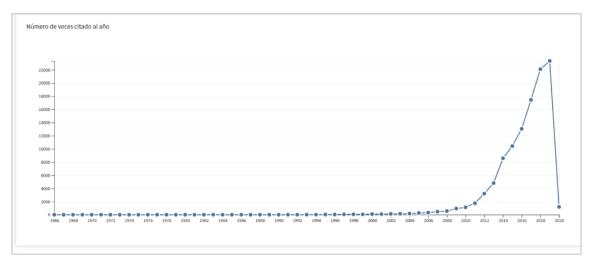
Figure 7: 1st stage Web of Science Research process (Chapter 1)



Note: Own work

The WoS platform offers different analysis options to quickly understand the results yielded, and the Citation Report reflects citations to source items indexed within WoS Core Collection. With the key word "Electric vehicles" it is worth to mention that there is a significantly increase since 2008 on with an incremental evolution since 2012.





Note: WoS Citation Report

Out of these 7.676, 232 paper (3%) refer to the country Spain as research country. Reviewing some of the articles, many papers still focus on other areas out of interest for this chapter such as power resources and electric utilities that could use battery vehicles as storage. Therefore, the keyword "consumer" is included as additional mandatory search function to narrow down the

results and focusing on papers focusing on "consumer" from a managerial perspective, which resulted in 831 papers.

Figure 9: Keywords combination EV and Consumer (Chapter 1)



Note: Own work

#### 2.2 Process Stage 2

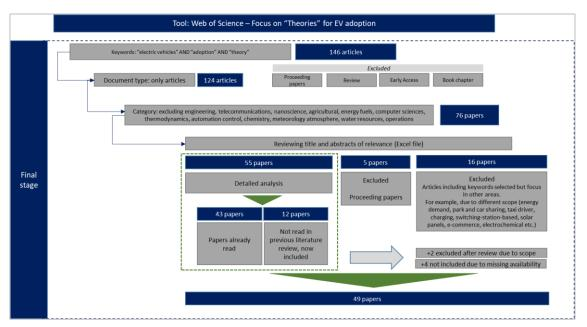
Based on the previous results, a first analysis of some papers mainly focusing on consumers and their purchase behaviour for EVs with different factors and barriers for (not) adoption was realized. This step was conducted in a more subjective way with the simple aim of acquiring further knowledge of the research topic and to ensure a correct final research definition. All papers were included in the tool "Mendeley" and those further analysed were presented in an Excel sheet created by the student (see Appendix 1). Although this step is not necessarily defined as systematic review, it was of importance to later chose the final selection of papers, and to ensure the right selection process for all papers to be included.

Therefore, once acquired further knowledge, the final focus is on the different theories applied to explore the consumers' behaviour for EVs adoption as theoretical framework. The focus on the main theories used to examine EVs adoption, serves as basis for the third chapter of this dissertation. This literature review should also help other authors to faster decide which theory to include in their future study without the need of realizing an intense review as it was conducted here.

### 2.3 Final Process Stage

Based on the literature review realized during the first and second stage and considering the high number of papers yielded, the final keywords combination is defined into: (1) electric vehicles, (2) adoption and (3) theory which resulted in 146 papers, based on WoS Core collection search. The keyword "consumers" is finally not applied due to the reason that many authors define "consumers" as individuals, customers, users etc. when referring to the person interested in the adoption of EVs. Additionally, the WoS platform offers different categories to select which narrow down the area required. Trying other keywords combination with "green cars", or "alternative fuel vehicles", and "theory", and "adoption", and "behaviour" did not lead to more refined results and were finally discarded. In the following Figure 10, the final process step is shown and subsequently explained.





#### Note: Own work

Of the total 146 papers resulting from the keyword combination, only the type "articles" was selected, which resulted in 124 papers. Again, the categories were refined to exclude engineering, telecommunications, energy fuels, computer sciences etc., and to limit the categories to relevant areas (management, transportation science, environmental studies etc.) which resulted in 76 papers. All titles, abstracts, and research areas of the 76 papers were reviewed. 16 papers were excluded due to their scope in other areas. Additionally, 5 proceeding papers were excluded to focus only on articles that are already published. The final 55 papers were cross-checked with previously read papers (during the first and second stage of this process to acquire deeper knowledge), of which 43 papers had already been reviewed, so an additional 12 papers were included as "new". Nevertheless, to complete the Excel file (see Appendix 1) and to ensure accuracy, all papers are thoroughly (re)examined and classified. Two (2) papers were then excluded due to their different scope on autonomous vehicle and fleet optimization, and four (4) were not available on either the WoS or Research Gate platform. Therefore, 49 papers were finally included in this review. For each paper reviewed, the research questions addressed in the papers, the research country, the theoretical framework, other methodological approaches, and main conclusions were noted.

### **3** Systematic Literature Research

In this chapter, a systematic literature research is applied in line with Machi & McEvoy (2009) who showed in a complete but simple way the so-called research cycle with the different steps to follow (see Figure 11). "A literature review is a written document that present a logically argued

*case founded on a comprehensive understanding of the current state of knowledge about a topic of study.*" (Machi & McEvoy 2009, p.4). Based on the initial *research interest* of electric vehicles in the management and marketing area, the *research topic* of consumer's behaviour and consumer adoption on electric vehicles was defined. Then, based on the *Literature Review*, the *research thesis* of this chapter could be identified, which consequently helped to define the following *research questions:* 

- What theories are applied in research studies to provide a better understanding about EVs adoption and purchase intention, from a consumer point of view?
- What theory is recommended for future research in this area?

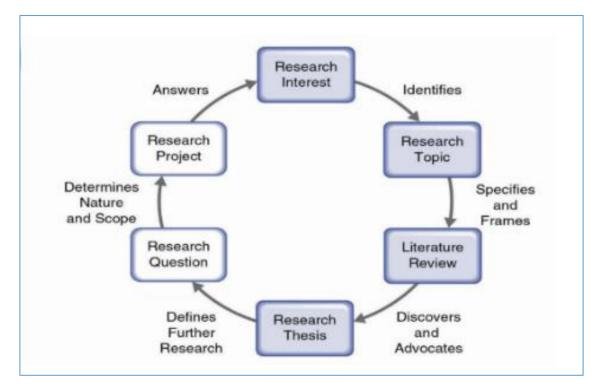


Figure 11: Systematic Literature Review "The research cycle" (Chapter 1)

Note: Machi & McEvoy (2016)

#### 3.1 Investigation of final Papers

When analysing the final 49 papers focusing on their research countries, the vast majority refer to China and other Asian countries, the United States of America, and some Nordic European countries. Spain as research country does not even appear in the analysis on the WoS platform; however, there is one of the 49 papers that focuses on Spain as context (see Higueras-Castillo et al., 2019). This reinforces the urge for more research in this area for the country of Spain, as previously explained as problem statement and justification of this research.

By conducting a R-Studio analysis, a deeper investigation is realized. R-Studio, as an integrated development environment, provides the possibility to create statistical graphics, based on the results yielded in the WoS platform. At the same time, it integrates bibliometric, which is a R-tool for comprehensive science mapping analysis. Regarding the annual scientific production, it is noted that more theories were published in 2018 and onwards (Figure 12).

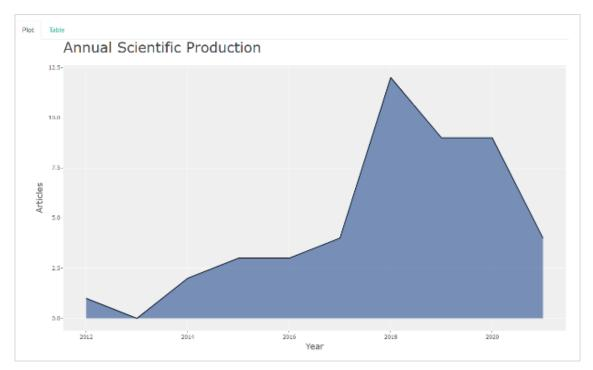
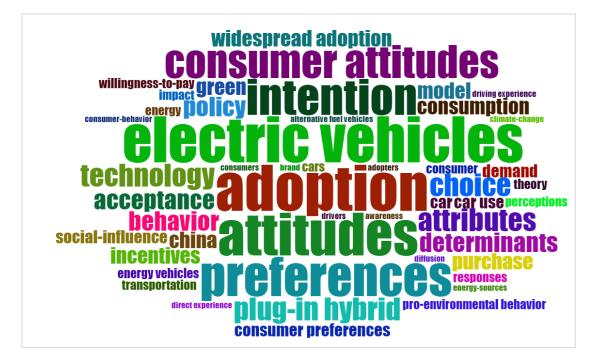


Figure 12: R-Studio - Annual Scientific Production (Chapter 1)

Furthermore, when conducting an analysis of the most frequently used words in the papers, the result is in line with the final keyword combinations for this chapter. Nonetheless, there are other words that can be taken into consideration for future research (Figure 13).

Note: R-Studio Analysis

Figure 13: R-Studio Key words Results (Chapter 1)



Note: R-Studio Analysis

### **3.2** Overview of final Papers

All papers were saved in an Excel file to analyse their year of publication, their research question(s)/ aim, country context, sample size, hypothesis, theoretical framework, method, and main results. Limitations and future research lines were also included as helpful summary and guideline for the subsequent chapters of this dissertation. In Table 2 the theoretical frameworks and corresponding authors are included. This helps future investigators to find the adequate theory when examining consumers' adoption (of EVs) and is of greatest use for Chapter 2 and 3 of this doctoral thesis. Appendix 1 contains an extended review for further information.

Table 2: Overview Literature Review 49 papers (Chapter 1)

Framework	Authors	Year	Norms/ constructs	Use of theory
Theory of Planned Behavior (extended)	Shalender, Kumar; Sharma, Naman	2020	Attitude/ Subjective norm/ Perceived behavioral control + moral norm/ environment concern	Extended theory of planned behaviour (TPB) to predict adoption intention of electric vehicles
	Bhutto, Maqsood Hussain; Tariq, Beenish; Azhar, Sarwar; Ahmed, Khalid; Khuwaja, Faiz Muhammad; Han, Heesup	2020	Attitude/ Subjective norm/ Perceived behavioral control + price sensitivity	Predicting consumer purchase intention toward hybrid vehicles by moderating role of price sensitivity
	Li, Lixu; Wang, Zhiqiang; Wang, Qiang	2020	Attitude/ Subjective norm/ Perceived behavioral control + policy mix characteristics (consistency, coherence, credibility, comprehensiveness)	Exploring the effects of TPB- related variables and policy mix characteristics on consumers' intention to purchase EVs, as well as the moderating effects of policy mix characteristics.

Liu, Rong; Ding, Zhihua; Jiang, Xin; Sun, Jing; Jiang, Yanling; Qiang, Wei	2020	Attitude/ Subjective norm/ Perceived behavioral control + driving experience	Impact of driving experience on willingness of BEVs adoption
Shankar, Amit; Kunnari, Pooja	2019	Dual factor model. Attitude/ social norm/ Perceived behavioral control + environmental concern, perceived CSR obligation> intention to adopt. Sunk cost, regret avoidance, inertia, perceived value, switching cost, perceived threat> resistance to adopt	Exploring the enablers and inhibitors of EV adoption intention from the sellers' perspective using a dual-factor mode
Simsekoglu, Ozlem; Nayum, Alim	2019	Attitude/ Subjective norm/ Perceived behavioral control + Environmental attributes, Knowledge about BEVs, Instrumental attributes, perceived accident risk (+demographics)	Examine the role of perceived accident risk, perceived car attributes, TPB constructs, knowledge about BEVs, and demographic variables in predicting intention to buy a BEV among conventional car drivers.
Haustein, Sonja; Jensen, Anders Fjendbo	2017	Theory of Planned Behavior extended by personal norm, perceived mobility necessities, and BEV experience.	Factors of electric vehicle adoption
Wang, Shanyong; Li, Jun; Zhao, Dingtao	2017	Financial incentive policy measures, information provision policy measures, convenience policy measure + environmental concern	Examining the effects of policy measures and exploring the combined effects of policy measures and consumers' environmental concern on EVs adoption
Schmalfuss, Franziska; Muehl, Kristin; Krems, Josef F.	2017	Attitude/ Subjective norm/ Perceived behavioral control + experience	Role of experience in acceptance of BEVs.
Yan, Qingyou; Qin, Guangyu; Zhang, Meijuan; Xiao, Bowen	2019	Attitude/ Subjective norm/ Perceived behavioral control + positive attributes/ negative attributes	Purchasing Behavior Analysis of Electric Cars
Du, Huibin; Liu, Diyi; Sovacool, Benjamin K.; Wang, Yuru; Ma, Shoufeng; Li, Rita Yi Man	2018	Attitude/ Subjective norm/ Perceived behavioral control + personal norm + Low Carbon Awareness (low-carbon value, low-carbon subjective knowledge, low-carbon objective knowledge)	Investigating the salience of social-psychological factors in explaining why drivers purchase (or fail to purchase) New Energy Vehicles (NEVs)
Mohamed, Moataz; Higgins, Christopher D.; Ferguson, Mark; Requia, Weeberb J.	2018	Attitude/ Subjective norm/ Perceived behavioral control + personal moral norm + environmental concern (+ vehicle body type)	Multi-group structural equation modelling exercise to identify differences in the mindset of individuals towards electric vehicles (EVs)
Adnan, Nadia; Nordin, Shahrina Md; Amini, M. Hadi; Langove, Naseebullah	2018	Attitude/ Subjective norm/ Perceived behavioral control + personal moral norm + environmental concern> intention (+hyperbolic discounting on actual adoption)	To forecast the customer's intention to adopt PHEVs
Mohamed, Moataz; Higgins, Chris; Ferguson, Mark; Kanaroglou, Pavlos	2016	Attitude/ Subjective norm/ Perceived behavioral control + personal moral norm + environmental concern	To quantify the impacts of personal beliefs on individual adoption intention towards electric vehicles.
Milad Mehdizadeh , Afshin Shariat- Mohaymany	2021	Attitude/ Subjective norm/ Perceived behavioral control + attitudes towards LECZ + socioeconomic variables + travel related and built environment variables	Impact on low emission charging zone (LECZ)
Xu, Yueling; Zhang, Wenyu; Bao, Haijun; Zhang, Shuai; Xiang, Ying	2019	Attitude/ Subjective norm/ Perceived behavioral control + environmental performance + price value + non- monetary incentive policy + monetary incentive policy	To predict Customers' Intention to Purchase Battery Electric Vehicles

TPB + Norm Activation Model	Dong, Xiaoyang; Zhang, Bin; Wang, Bo; Wang, Zhaohua	2020	Attitude/ Subjective norm/ Perceived behavioral control + personal moral norm + feelings and emotions + awareness of consequences + ascription of responsibility + cost factors (price sensitivity)	To explore whether cost factors influence Chinese urban households' purchase intentions for electric vehicles under subsidy contexts
TPB + Extended Model of Goal Directed Behavior (EMGDB)	Stillwater, Tai; Kurani, Kenneth S.	2013	Attitude/ Subjective norm/ Perceived behavioral control + goals (as in- vehicle feedback) Diving context + Energy economy + In-vehicle feedback	Exploring the effects on ecodriving of interaction between drivers and in-vehicle energy feedback. The EMGDB reorients the TPB framework to focus on achievement of behavioral goals rather than intentions to perform specific actions.
TPB + Functional Theory FT and constructive theory CT	Adnan, Nadia; Nordin, Shahrina Md; Rahman, Imran; Rasli, Amran Md	2017	Attitude (interaction, knowledge sharing, response of vehicle owners)/ Subjective norm/ Perceived behavioral control + personal moral norm> on intention; + environmental concern on actual behaviour	To study the consumer adoption of EVs.
TPB + TAM + IDT	Tu, Jui-Che; Yang, Chun	2019	Planned behavior (TPB), technology acceptance model (TAM) and innovation diffusion theory (IDT): Attitude/ Subjective norm/ Perceived behavioral control + beliefs and evaluation, normative belief and motivation to comply, control belief and perceived facilitation. Perceived usefulness, perceived ease of use, compatibility, personal innovativeness, interpersonal influence, external influence, self- ability control (self-efficacy, facilitating conditions, perceived behavioral control)	To explore the key factors influencing consumers' purchase of electric vehicles
Reasoned Action framework based on TPB and TAM (and TRA)	Thogersen, John; Ebsen, Jonas V.	2019	Attitude/ Subjective norm/ Perceived behavioral control + experience + perceived (un)certainty about Evs, beliefs about Evs, environmental concern traffic, descriptive norm EV, injunctive norm EV> intention to buy EVs	To understand car owners' intentions to buy an EC.
Theory of Reasoned Action	Costanza Nosi Tommaso Pucci Cecilia Silvestri and Barbara Aquilani	2017	Focus on co-creation. Exploring impact of constructs attitude and subjective norm, perceived importance, co-creation on EV buying intention.	Exploring buying intention with attitude toward the behavior in question (ATT), subjective norm (SN) and, in the case of the TPB, the individual's perceived behavioral control (PBC).
TAM Technology Acceptance Model + Diffusion of Innovation Theory DoIT	Wolff, Stefanie; Madlener, Reinhard	2019	Perceived usefulness and Perceived ease of use on intention to use (TAM). Constructs & variables such as experience, sociodemographics, social norm, attitude, satisfaction, perceived enjoyment, technophilia, EV usage anxiety. Constructs of perceived efficiency and perceived satisfaction	Exploring drivers' acceptance and investigating drivers' perceived satisfaction of commercial EVs compared to conventional vehicles.
Value-Belief-Norm theory and Norm- Activation Model	Nordlund, A.; Jansson, J.; Westin, K.	2018	Norm-activation process as defined in the Value-Belief-Norm theory and the Norm-Activation Model. Norm- activation process posing an influence on perceived justice, effectiveness and acceptability of policies aimed to stimulate the purchase and use of EVs in three groups of car owners	Investigation if the perceived justice and effectiveness of measures aimed to stimulate the purchase and use of electric vehicles, and subsequent the expressed acceptability of such policies, is related to a norm- activation process
Perceived value and Reasoned action	Higueras-Castillo, Elena; Molinillo, Sebastian; Andres Coca-Stefaniak, J.; Liebana-Cabanillas, Francisco	2019	PERVAL dimensions (e.g., quality, emotional, price and social values) + Acceleration + low engine noise emission + attitude + intention to adopt	Understanding of factors influencing customers' intentions to adopt EM options

Theory of Diffusion of Innovations	Fry, Amy; Ryley, Tim; Thring, Robert	2018	Rogers' Theory of Diffusion of Innovations. Innovation-Decision Process model that focuses on how an innovation decision is influenced by the perceived newness of the innovation and the associated uncertainty that arises as a consequence	Examining the influence of knowledge and persuasion on the decision to adopt or reject alternative fuel vehicles
	Jansson, Johan; Pettersson, Thomas; Mannberg, Andrea; Brannlund, Runar; Lindgren, Urban	2017	To analyze adopters and non-adopters of alternative fuel vehicles (AFVs)	To analyze interpersonal influence on adoption from three social domains: neighbors, family and coworkers.
Veblen's notion of conspicuous consumption + Roger's diffusion of innovation = "conspicuous diffusion"	Noel, Lance; Sovacool, Benjamin K.; Kester, Johannes; de Rubens, Gerardo Zarazua	2019 a	Sociotechnical benefits and barriers of electric vehicles and vehicle-to- grid technology, but both the experts and focus group participants discussed topics relevant to conspicuous diffusion.	In order to better understand how conspicuous diffusion would apply to an innovation; appropriate for the diffusion of vehicle-related technology in general, and specifically electric vehicles
Hirschman's Rhetoric of Reaction (in context of diffusion of innovations)	Noel, Lance; de Rubens, Gerardo Zarazua; Sovacool, Benjamin K.; Kester, Johannes	2019 b	Range Anxiety Construction: Technical, Psychological, Rhetorical/ Hirschman´s theses: Jeopardy, Perversity, Futility	Theory supposes that conservative forces may oppose change by propagating theses related to jeopardy, per- versity, and futility.
multi-level perspective Adoption-diffusion (AD) theories (rather proposal)	Gruber, Mario	2020	System approach allowing researchers to build theory on micro, meso, and macro levels of analysis – as a fitting system perspective to analyze how AD theory is limited and might be adapted with respect to radical innovations.	to propose an understanding of innovation adoption and diffusion that accounts for factors and developments beyond extant theories' typical focus
Stimulus-organism- response" (S-O-R) framework	Xu, Guowei; Wang, Shanyong; Zhao, Dingtao	2021	Stimulus: Driving Experience; Organism: satisfaction and trust; Response: adoption intention	The core idea of S-O-R model is to assume that the effect of external stimulus on individual behavior is mediated by individual cognitive and emotional states.
	Xu, Guowei; Wang, Shanyong; Li, Jun; Zhao, Dingtao	2020	consumers' EV driving experience (S) affects their cognitions and perceptions regarding EVs (O: perceived relative advantage, perceived ease of use, and perceived risk of EVs) and adoption intentions (R).	To explore how consumers' EV driving experience (S) affects their emotions and cognitions regarding EVs
Lifestyle theory and PEV-related behaviours Lifestyle	Axsen, Jonn; Cairns, Josh; Dusyk, Nichole; Goldberg, Suzanne	2018	conceptual framework based on lifestyle theory, which defines lifestyle as engagement in several related practices that inform and convey self-identity. Defining lifestyle as engagement in several related practices that inform and convey self-identity	Lifestyle theory explains consumer behaviour in the context of identity construction, theorizing that self-identity is informed and ex- pressed by engagement in lifestyle practices.
Protection Motivation Theory	Bockarjova, M.; Steg, L.	2014	Items used for measuring perceived severity, perceived vulnerability and perceived response efficacy	To explain which factors predict risk adaptive behavior that can be used for effective risk protection communication aiming at attitude and behavior change.
Automobility, ANT, and UTAUT	Sovacool, Benjamin K.	2017	Performance Expectancy, Effort Expectancy, Social Influence, Facilitating conditions> on behavioral intention> use behavior. Focus around users.	Understanding of the facilitators and impediments facing electric mobility. To provide an integrated framework that can explain electric mobility preferences across individual, interpersonal, socioenvironmental and network scales by synthesizing from three theories.

Technological Innovation Systems (TIS) framework + Unified Theory of Acceptance and Use of Technology (UTAUT)	Zolfagharian, Mohammadreza; Walrave, Bob; Romme, A. Georges L.; Raven, Rob	2021	Main feedback loops arise from the various cause-effect relationships between EV adoption, EV-related subsidies, perceived EV legitimacy, learning, and relative availability of charging points. UTAUT variables in different scenarios	To develop a theory-guided and entity-based simulation model to better understand electric vehicle (EV) adoption processes as a specific yet core element driving business innovation. TIS informs the macro-level structure of EV diffusion, whereas UTAUT describes the micro- level structure of an e-mobility system
Grounded Theory + Motivation– Opportunity–Ability (MOA) model	He, Zhengxia; Zhou, Yanqing; Wang, Jianming; Li, Cunfang; Wang, Meiling; Li, Wenbo	2021	six main categories: Pro- environmental behavior motivation, Pro-environmental behavior intention, Residents' characteristics, Pro-environmental behavioral ability, The institutional and technological contexts, Social norm	To expand the MOA Motivation–Opportunity–Ability model, expanding the contextual conditions to include four components: residents' characteristics behavioral ability, social norms, and institutional and technical contexts.
Consumption value theory	Han, Liu; Wang, Shanyong; Zhao, Dingtao; Li, Jun	2017	Consumers' value perceptions of EVs are classified into functional values (monetary, performance and convenience values) and non- functional values (emotional, social and epistemic values).	To explore how consumers' intention to adopt EVs is affected by these two groups of values and how such effects are mediated by their attitude towards EVs.
Optimal Distinctiveness theory + Self-construal theory (level of environmentalism)	Volkan Dogan & Mujdat Ozmen	2017	independent self-construal and an interdependent self-construal suggests	To investigate whether relative level of environmentalism and self-construal jointly predicted degree of interest in and intention to purchase HEVs. to examine how consumers' self- construal and their relative level of environmentalism compared to the level of environmentalism of the people around them predicted the degree of interest in HEVs and intention to purchase HEVs.
Self-Congruity theory + Construal Level theory	Skippon, Stephen M.; Kinnear, Neale; Lloyd, Louise; Stannard, Jenny	2016	Self-Congruity theory + Construal Level theory	Self-Congruity theory proposes that products are preferred whose symbolic meanings are congruent with personal identity. Construal Level theory suggests that only those who are psychologically close to a new product category through direct experience with it can make concrete construals related to their lifestyles
Hofstede's cross- cultural indices	Ashmore, David P.; Pojani, Dorina; Thoreau, Roselle; Christie, Nicola; Tyler, Nicholas A.	2018	Two of Hofstede's cross-cultural indices – power differential and individualism versus collectivism	To develop and strengthen theory on how the differing symbolism of eco cars currently varies between four cultural clusters – and how observed symbolic qualitative differences may influence an individual or group choice to procure eco cars
Push-pull-mooring model and institutional theory	Sajjad, Aqsa; Asmi, Fahad; Chu, Jianxun; Anwar, Muhammad Azfar	2020	Incorporates environmental quality, regulative environment, alternative attractiveness, normative environment, self-(decision)efficacy, and willingness to pay into an integrated framework. The study further analyzes the green behavior of consumers by extending switching intentions for electric vehicles	To explore the switching intentions of people from motorized vehicles to electric vehicles by integrating push- pull-mooring model and institutional theory.
Howard–Sheth theory + "What-If" Scenario	Yang, Ye; Tan, Zhongfu	2019	Consumers experience with following stages: (1) Ignored and Neglected, (2) Proactive Attention, (3) Comparison and Selection of Vehicles and (4) Usage Evaluation + what-if with key input is the historical data on the number of applicants under different policies.	To analyze the changes affecting the purchase decisions and usage characteristics of BEVs. Using the Howard–Sheth theory + to quantify the influence of different policies through "what- if" scenario analysis

Vehicle choice model	Sheldon, Tamara L.; Dua, Rubal	2020	Utility of choosing a vehicle	The choice model is then used to predict PEV market share under alternative policies
Hybrid choice model: variable individual ´s peer attitude	Manca, Francesco; Sivakumar, Aruna; Daina, Nicolo; Axsen, Jonn; Polak, John W.	2020	Individual's peer attitude variable is tested in different components of a hybrid choice model	To understand its behavioural implications on the individual's choice
Fuzzy-set qualitative comparative analysis (fsQCA)	Bigerna, Simona; Bollino, Carlo Andrea; Micheli, Silvia	2016	Intensity of knowledge, perceptions, and attitudes toward alternative fuel vehicles	To analyse the decisively positive attitude toward AFV and decisively refusal attitude toward AFVs.
Informational and normative conformity	Cherchi, Elisabetta	2017	Measures of conformity are included as attributes inside a stated choice (SC) experiment, to measure informational conformity: same individual answers the choice tasks before and after he/she has received social information on three specific EV features	To measure the effect of both informational and normative conformity in the preference for electric vehicles (EV) versus internal combustion vehicles (ICV)
Elaboration likelihood model	Rahman, Imran	2017	Items Green cars: Involvement with cars, willingness to pay more, willingness to sacrifice (Scope also on Green Hotels and Organic wines)	To provide a general framework for organizing and understanding the effectiveness of persuasive communications and can be applied to product purchase situations.
Not theory provided, Review and critical assessment of Evs	Jason Henderson	2020	Review and critical assessment of EVs	Review and critical assessment of EVs

# 3.3 Key Results

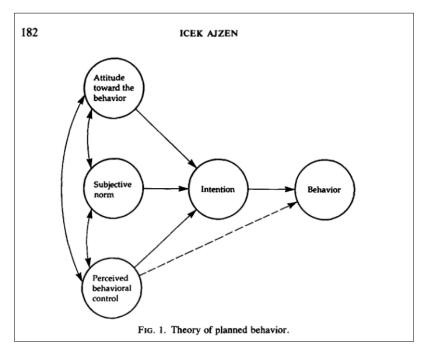
The reviewed 49 papers focus on different theories, although many papers include the Theory of Planned Behaviour (TPB), Technology Acceptance Model (TAM) and Diffusion of Innovation (DoI).

#### 3.3.1 (Extended) Theory of Planned Behaviour

The Theory of Planned Behaviour (TPB) was proposed by Ajzen (1991) based on the Theory of Reasoned Action (TRA) of 1980 with the aim of predicting an individual's intention to exert a specific behaviour over which the consumer has self-control (Ajzen & Fishbein, 1980; Fishbein & Ajzen, 1975). The theory assumes that behavioural achievement depends on motivation (intention) and ability (behavioural control), and that consumers base their decisions on rational evaluations of stimuli. The original model TRA shows limitations in "*dealing with behaviours over which people have incomplete volitional control*" (Ajzen, 1991, p.181) and thus, the theory evolved into TPB. Initially, the TRA assumes behaviours over which the individual has complete control and the TPB is extended by the "perceived behavioural control", which stands for the perceived obstacles and barriers a consumer perceives when performing a specific behaviour, so to say the availability of opportunity and resources to meet one's behaviour expectations (Ajzen, 1991). Individual decision-making process which forms the perspective of psychology is explained and the individual's intention to conduct a specific behaviour is a central factor within TPB. The theory assumes that real behaviour of a person can be analysed with the proxy of

behavioural intention, this to say, behavioural achievement depends on motivation (intention) and ability (behavioural control), and consumers base decisions on rational evaluations of stimuli. The behaviour attitude, subjective norm, perceived behavioural control jointly impacts and determine the intention which is then translated into the actual behaviour. As Ajzen (1991) explained: "*A general rule, the stronger the intention to engage in a behaviour, the more likely should be its execution*" (p. 181). In the TPB model the actual behaviour can be determined by the behavioural intention and research in social psychology confirm that intention, which is part of the TPB, is the best predictor of an individual's behaviour (Fishbein and Ajzen, 1975). The following Figure 14 shows the traditional TPB.





Note: Ajzen (1991)

According to the TPB, if a consumer perceives a specific behaviour to be a social norm, the more likely he/she adopts the behaviour, so to say the behavioural intention is the immediate determinant of actual behaviour (Wang et al., 2016). Also, important to consider is the availability of opportunity and resources to meet one's behaviour expectations (Ajzen, 1991). As Ajzen, 1991) explained: "A general rule, the stronger the intention to engage in a behaviour, the more likely should be its execution" (p. 181). Attitude is defined as one of the "three conceptually independent determinants of intention" (Ajzen, 1991; p.188), and "refers to the degree to which a person has a favourable or unfavourable evaluation or appraisal of the behaviour in question" (Ajzen, 1991; p.188). The subjective norm defines the social pressure to exert or not exert the behaviour, and perceived behavioural control refers to the "perceived ease or difficulty of performing the behaviour and it is assumed to reflect past experience as well as anticipated

*impediments and obstacles.*" (Ajzen, 1991; p.188). The stronger attitude and subjective norm are impacted and the greater the perceived behavioural control, the stronger the consumer's intention to perform a certain behaviour.

In summary, the theory of planned behaviour distinguishes three types of beliefs: 1) behavioural, 2) normative, and 3) control, in relation to attitude, subjective norm, and perceived behavioural control. Again, it is important to consider that Ajzen (1991) showed that adoption intention is predicted more strongly than the actual adoption. The TPB is often used in the psychology domain although its constructs can be arranged according to any field of research.

As shown in the previous Table 2, there are 16 authors applying exclusively the TPB model, mostly in an extended way to include new and/or other constructs. Another five authors combined the TPB with other theories. Shalender & Sharma (2020) applied an extended TPB model to predict adoption intention for EVs by including personal norm and concern for the environment in the framework for the extended TPB model. Wang et al. (2016) extended the TPB with the variable of "personal norm", referring to Achtnicht (2012) who concluded that German buyers are willing to pay higher amounts of money to adopt green vehicles to satisfy their moral norm. Wang et al. (2016) included the construct "environmental concern" to analyse the impact of environmental-friendly behaviour indirectly through other variables of their TBD model. Xu et al. (2019) showed that subjective norm and environmental performance have a significant influence on the intention to purchase BEVs. If customers show a positive attitude towards BEVs, their willingness to purchase BEVs is significantly correlated. Mohamed et al. (2016) extended the TPB to quantify the impacts of personal beliefs on individual adoption intention towards EVs and found that the household's concern for the environment has an indirect impact behavioural intention, whereas attitude, perceived behavioural control and norms (both moral and subjective) had a significant direct impact. Adnan et al. (2018) showed that subjective norm, personal moral norm, perceived behavioural control and attitude shows an indirect effect towards consumer's intention to adopt PHEVs, and are significantly predetermined by their respective environmental concern. Shankar & Kumari (2019) applied the TPB in an extended version to explore the enablers and not only the inhibitors of EV adoption from a seller perspective by including EC, ATT, Social Norms, Perceived behavioural control, and Perceived CSR Obligation. Yan et al. (2019) showed that positive attributes have a significant impact on the actual purchase intention of EVs, that to say, the more positive and the stronger the TPB constructs (attitude, subjective norms, perceived behavioural control) are, the more positive is the effect on the purchase intention.

Referring to the study from Bhutto et al. (2020), the TPB is extended with the variable of "price sensitivity" as the extent to which individuals perceive prices and what role prices plays in the buyer choice. Price sensitivity can be referred to the willingness-to-pay. Bhutto et al. (2020) concluded that price sensitivity has a significant positive impact on consumers' purchase

intention. Dong et al. (2020) combined the TPB with Norm Activation theory and included the "van Westendorp" price sensitivity model to estimate price preferences (acceptable price range) for pure electric vehicles. The "van Westendorp" price sensitivity meter allows to analyse consumers perceptions of a specific product by asking consumers four questions relating to the product being too expensive, too cheap, expensive/ high side and cheap/ good value, resulting in a willingness-to-pay guideline. Xu et al. (2019) highlighted the importance of "environmental performance" on consumers adoption intention and included the variable price-value (reasonable price perception that consumers have for BEVs) based on the assumption that the purchase price is a key driver to purchase or not a BEV. However, the authors found that price value does not have a significant influence on BEV purchase.

Other authors (Haustein & Jensen, 2018; Liu et al., 2020; Schmalfuß et al., 2017; Thøgersen & Ebsen, 2019; Wolff & Madlener, 2019) included the variable of (driving) experience to show the impact of previous experience with EVs on their adoption. The results showed a positive impact of "experience" on the adoption and/or perception of EVs. Liu et al. (2020) divided consumers into two categories for experienced and inexperienced consumers, while analysing the effect of experience on the one side directly on the adoption intention and as mediating effects on the other traditional TPB variables.

Li et al., 2020; Wang et al., 2017; and Xu et al., 2019 analysed policy characteristics in an extended TPB model. Li et al. (2020) extended the TPB model with four items to measure policy mix characteristics and showed that the four policy mix characteristics have a positive impact on EVs purchase intention. Xu et al. (2019) extended the TPB model among others with non-monetary incentives policy and monetary incentives policy and found that that non-monetary incentives policy does not have significant impact on the customer's purchase intention.

In summary, there are several other authors including the variable of "Environmental Concern", which seems to play an important role, as later explained in Chapter 3 of this dissertation (Adnan et al., 2017; Mehdizadeh & Shariat-Mohaymany, 2021; Mohamed et al., 2016; Shalender & Sharma, 2020; Shankar & Kumari, 2019; Thøgersen & Ebsen, 2019; Wang et al., 2016; Xu et al., 2019). Several authors included sociodemographic variables to complete their investigation (Mehdizadeh & Shariat-Mohaymany, 2021; Mohamed et al., 2016; Simsekoglu & Nayum, 2018; Wolff & Madlener, 2019). Further information and empirical evidence about different sociodemographic variables will be provided in Chapter 2 of this dissertation.

Other authors combined the TPB model with other theoretical framework to better demonstrate their research objective. Dong et al. (2020) included the Norm Activation Model to create a new theoretical framework that includes different psychology variables (altruistic/ non-altruistic factors) such as feelings and emotions, personal norms, awareness of consequences, and

ascription of responsibility. Stillwater & Kurani (2013) combined the TPB with the Extended Model of Goal Directed Behaviour to reorient the TPB framework towards the achievement of behavioural goals instead of focusing on intentions to perform specific actions, as it is believed that the inclusion of a personal goal is an important factor in "driver motivation". Adnan et al. (2017) included both functional theory and constructive theory in the TPB model, with a special focus on attitude which in constructive theory is stated to be influenced by external information and direct experience. Tu & Yang (2019) integrated three models: TPB, TAM and IDT. The TPB supported with the constructs of attitude, subjective norm, self-control ability, while the TAM included the perceived usefulness and perceived ease of use. The IDT is based on the belief that "*the innovation decision-making process will be influenced by the decision-making subject, which means that the individual's or organization's perception of the innovation characteristics greatly affects the acceptance of innovation (...)."* (Tu & Yang, 2019, p.6). Thøgersen & Ebsen (2019) included the TPB model with the Reasoned Action Framework, which is explained in the following chapter.

In summary, there are different variables and constructs used to extend the original TPB model. As Ajzen (1991) showed, the TPB can reflect the dispositional prediction of human behaviour. The utility of the TPB to examine consumers behaviour for adopting EVs is demonstrated in many papers. It is a theory that has been and can be applied in very diverse domains. The results concluded by applying the TPB model verifies the suitability of this theory to analyse and predict environmental-friendly behavioural intentions. However, as a general limitation of the TPB, is the fact that most studies of psychological antecedents of the adoption of EVs focus on intentions to adopt EVs rather than on actual adoption (Rezvani et al., 2015). Further information about the TPB, will be provided in Chapter 3 where an empirical research based on an extended TPB model is applied.

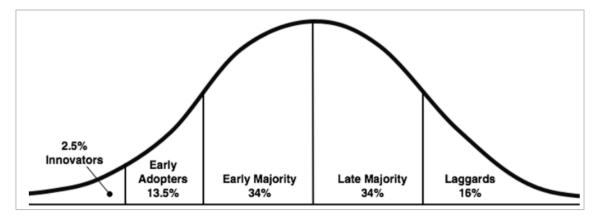
#### 3.3.2 Theory of Reasoned Action

The Theory of Reasoned Action (TRA) is a predecessor of the TPB and explains the relationship between attitudes and consumer behaviour. The TRA was revised and was extended into the TPB model to overcome certain limitations by including the perceived behavioural control dimension and is a widely studied model especially from social psychology area (Ajzen and Fishbein, 1980). The TRA includes two unique factors to determine behavioural intention: attitude toward the behaviour (ATT) and subjective norm (SN). The constructs of attitude, behavioural intention, actual behaviour analyse its relationship toward behaviour. In line with the TPB model, the TRA model assumes that the different constructs can be used to measure a specific behaviour (Ajzen and Fishbein, 1980). Nosi et al. (2017) applied the TRA while focussing on millennials aged 18-35 and confirmed previous results that attitude and subjective norm positively impact on EV purchase intention, whereas the EV's attributes such as new technology showed no importance to the millennials in the decision-making. Higueras-Castillo et al. (2019) included the TRA which suggest that attitude positively impacts on consumer's behavioural intentions, and thus, to consider the effect of perceived outcome on individuals' intention to buy an EV. Thøgersen & Ebsen (2019) showed that the reasoned action model is an adequate framework for studies including psychological antecedents of the intention to buy an EV. The deliberately formed intention is thought to be the immediate psychological antecedent of behaviour (Fishbein & Ajzen, 2010). This explains its focus on understanding intentions to adopt an innovation or a certain behaviour rather than the actual adoption, especially when this behaviour is rare and difficult to study in practice (so to say, for rather new and rarely used products such as EVs). Nevertheless, under the assumption that consumers will adopt more frequently EVs in a near future, it is recommended to focus on the actual behaviour rather than only intention, which is one of the main limitations of the TRA and TPB models. In summary, the TRA is an appropriate theory to investigate EV adoption and purchase intention. However, it is recommended to directly use the TPB as a more comprehensive and extended theory.

#### 3.3.3 Innovation Diffusion Theory

Technology adoption is a complex process and there are different adoption theories. Several authors use the Innovation Diffusion Theory (IDT) to identify and profile early EV adopters (Fry et al., 2018; Jansson et al., 2017). The Roger's Diffusion of Innovation (DoI) theory, published in 1963, is used based on its simplistic and pragmatic approach (Fry et al., 2018). Fry et al. (2018) applied the IDT process to analyse the decision-making for adoption or rejection of AFV for early adopters and explained that alternative fuel vehicles are product innovations that are still considered "new" to consumers. The authors bring better understanding of the "(...) Innovation-Decision Process model that focuses on how an innovation decision is influenced by the perceived newness of the innovation and the associated uncertainty that arises as a consequence." (Fry et al., 2018, p. 2). According to Roger's adoption distribution curve (see Figure 15), the first people to adopt a new product are called "innovators" and represent a very small percentage of the population. The next consumer group is the so-called "early adopters", followed by the group of "early majority", then "late majority" and ultimately comes the consumer group called the "Laggards". The definition of the consumer groups depends on the fastness with which they adopt new product ideas, while Laggards are the last consumer group in adopting a product. The DoI framework is used extensively to understand not only early adopters, but also consumer perceptions towards new innovations.

#### Figure 15: Theory of Diffusion of Innovation by Rogers (Chapter 1)



Note: Rogers' DoI theory (Fry et al., 2018)

Wang et al. (2016) explained that current adopters of HEVs in China are early adopters. Jansson et al. (2017) used the DoI theory to show the impact of interpersonal influence of adoption of AFVs, with results showing that adoption is higher if primarily neighbours have adopted AFVs. The rate of consumer adoption is influenced by the innovation, communication channels, time, and the social system, according to Rogers (2003). Therefore, Jansson et al. (2017) showed the importance of having a social system in place to influence consumer adoption for AFVs. Noel et al. (2019b) examined driver's range anxiety and applied the "Hirschman's Rhetoric of Reaction" to individuals in the context of diffusion of innovation theory, with the aim of providing a better understanding of why individuals would show an "anti-innovation reaction" in the diffusion process. The authors gave evidence that consumers reactions to a certain innovation change over time. Range anxiety seems to be the most common (however not only) factor against EVs adoption (Noel et al., 2019b). Mohamed et al. (2016) focused on the Theory of Planned Behaviour, and characterized the Early Adopters into Typical Early Adopters, Emerging Early Adopters, and Interested Retirees, based on socioeconomic and demographic variables. In a recent paper by Gruber (2020), Adoption Diffusion Theory is analysed for EV adoption and the author concluded that "adoption-specific factors, e.g., the "perceived benefits" of radical innovations, emerge and change over time, and are thus influenced by higher-level interactions in culture, policy, and industry." (Gruber, 2020, p.539). The paper demonstrated the importance of considering different settings of culture and system that might impact on the diffusion of new technologies, whereby the adoption and diffusion of new technologies such as EVs is influenced on how user preferences, technology, and policy evolves (Gruber, 2020). Noel et al. (2019a) explained that the role of status is not adequately anchored and installed in the theory of diffusion of innovation, and the authors explained that diffusion of innovation is connected to conspicuous consumption. The authors highlighted that the success of the diffusion and adoption of an innovation is positively related to the innovation's observability as perceived by society. The research studies including the DoI Theory often refer to the fact that EVs are mainly considered

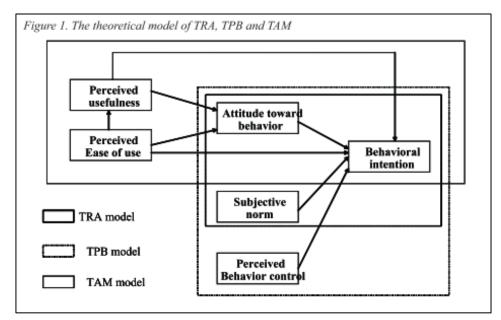
by early adopters. It is also important to consider the cultural context and influence of society that might differ from country to country.

## 3.3.4 Technology Acceptance Model TAM

In literature, the Technology Acceptance Model (TAM) has been employed in several research studies on the adoption of EVs. The theory was developed by Davis (1989) based on the TRA model (Tu & Yang, 2019). It suggests that the attitude of an individual is determined by two beliefs, the perceived usefulness (PU) and perceived ease of use (PEOU), whereas the PU based on the individual's belief how much will improve his or her job performance when using the innovation, and to what extent this individual perceives the innovation as free of effort. This model is often applied on new technology innovations. Tu & Yang (2019) analysed the TAM model based on the TRA and TPB model and focussed mainly on the usage behaviour of information technology users. As dependent variables, this model consider user attitude, behavioural intention, and usage behaviour. Also, and very importantly, it assumes that the perceived usefulness and the perceived ease of use affects the attitude towards using technology and thus, influences in the actual use. Li et al. (2017a) summarized: "The technology acceptance model (TAM) is a theory used for analysing how users come to accept and use a technology." (p.325). Wolff & Madlener (2019) extended the original TAM model in combination with the Diffusion of Innovation Theory to create the UTAM model, "Unified Technology Acceptance Model", as "hybrid model of technology acceptance that connects two well-established technology acceptance and diffusion models (...)" (Wolff & Madlener, 2019, p. 263). Thøgersen & Ebsen (2019) applied a reasoned action framework based on TPB and TAM with perceived difficulty vs. perceived ease of using the new technology.

In summary, TPB, TRA and TAM are three well known models available to analyse technology adoption (see Figure 16): the Technology Acceptance Model by Davis (1989), the Theory of Planned Behaviour by Ajzen (1991), and the Theory of Reasoned Action by Ajzen and Fishbein (1980). Fishbein and Ajzen (2010) defined these three theories and other related theories as "reasoned action theories" which can be adapted to create new frameworks defined as "reasoned action framework" (Thøgersen & Ebsen, 2019). In conclusion, the TAM is considered an adequate model to extend one's theoretical framework to study consumers' behaviour of purchasing an EV.





Note: Rouibah et al., 2009

# 3.3.5 Other Theories

In the following, other theories which are examined in this literature review are shortly explained. The frequency of these theories in literature is less than the previous ones explained with more detail (the majority appears only once in the selected papers).

The Value Believe Norm (VBN) theory was first established by Stern et al. (1999) to explain the influence of human values on behaviour in a pro-environmentally context. The theory investigates the relationship between values, beliefs, norms, and behaviours. The VBN posits that there are more factors affecting the relationship between values and actual behaviour, such as fundamental values: behaviour specific beliefs; and personal moral norms of each individual. According to VBN theory, pro-environmental behaviour is more likely to occur when certain values, beliefs or norms are applied. Nordlund et al. (2018) applied both VBN theory and Norm-Activation model (by Schwartz 1977) in their study, explaining that "(...) a personal norm is of utmost importance for an intention and a behavioural choice to occur and is related to both general factors such as values and more specific factors such as beliefs." (Nordlund et al., 2018, p.206). Taking into consideration some other foundations of modern cognitive psychology, the stimulus-organismresponse (S-O-R) model suggest that the effect of external stimulus on consumer's behaviour is mediated by individual cognitive and emotional reactions. to explain the predictive influence of external environmental characteristics on individuals' emotional reactions and behaviours. It is used to better describe the relationship between stimulus experienced by the consumer, the internal assessment, and the subsequent response by the consumer. Xu et al. (2020, 2021) applied

the SOR framework and suggested that it provides a good explanation for the psychological changes and purchasing behaviour of consumers. The authors analysed how consumers EVs driving experience (S - stimulus) impacts on their cognitions and perceptions, where O (O -Organism) stands for perceived relative advantage, perceived ease of use, and perceived risk of EVs and R (R – Response) for the adoption intentions. Wolff & Madlener (2019) applied the Unified Technology Acceptance Model (UTAM), which is a hybrid model of technology acceptance TAM and DOI theory. Axsen et al. (2018) applied the Lifestyle theory "which defines lifestyle as engagement in several related practices that inform and convey self-identity" (Axsen et al., 2018, p. 17) and "to understand how (PHEV) purchase and usage develop along with consumer identify and lifestyle" (Axsen et al., 2018, p. 18). This theory helps to understand how consumers behave and perceive EV technology in the context of social practices and identity construction. The Protection Motivation theory applied by Bockarjova & Steg (2014) explained pro-environmental choices by including different predictors such as costs and benefits of maladaptive behaviour, which refers to the current behaviour, and prospective adaptive behaviour. It is based on the idea that existing risks and the perception of one's ability to deal with these risks influences the individual's motivation. The Unified Theory of Acceptance and Use of Technology (UTAUT) combines eight different theories to explain the adoption of technologies, including among others the TPB, TAM, DoIT and is applied by Sovacool (2017) who included the theory of mobility (Automobility) and the Actor Network Theory to explain social acceptance and user adoption. Zolfagharian et al. (2021) included the UTAUT with the Technological Innovation Systems framework to include both macro-level for EV diffusion and micro-level structure. He et al. (2020) applied the Grounded Theory and Motivation-Opportunity-Ability model to show that behaviour motivation, behaviour intentions, residential characteristics, social norms, behaviour ability, and institutional and technological context. Han et al. (2017) based their research on Consumption Value Theory, while classifying consumers' value perceptions of EVs functional values (and non-functional values). Dogan & Ozmen (2019) combined both Optimal Distinctiveness Theory and Self-construal theory to include the relative level of environmentalism depending on their surroundings. The authors explained that previous research about interest and intention of adopting HEVs was done from an isolated perspective since they just concluded that "the higher the absolute level of environmentalism the higher the consumer's interest and intention to purchase HEVs" (Dogan & Ozmen, 2019, p. 1465). Here, self-construal included the feelings, thoughts, and actions of individuals as they are perceived. Skippon et al. (2016) applied the Self-Congruity Theory which supports "that products are preferred whose symbolic meanings are congruent with personal identity" (Skippon et al., 2016, p. 26). The authors conducted a randomized controlled trial to analyse the impact of experience on the willingness to consider a BEV and found that users in high self-congruity who consider BEVs as a strong symbol of personal identity consider BEVs with low range, whereas other users

showed a declining willingness after the experience of a BEV especially when range was considered low. Ashmore et al. (2018) included two of Hofstede's cross-cultural dimensions as power differential and individualism vs. collectivism to analyse the difference of symbolism of eco cars. Sajjad et al. (2020) included both PPM (push-pull-mooring) model and institutional theory in a framework with the objective to investigate "green behavior of people in the face of air pollution" (Sajjad et al., 2020, p. 39776). The study included the regulative environment as effects of rules and regulations and the Normative Environment as the effect on informal settings by North's institutional theory (1990) to predict "green switching intentions". Yang & Tan (2019) applied the Howard-Sheth theory to explore the purchase decision and usage characteristics of EVs, and to analyse the whole purchase process of EVs, which is divided into four stages: (1) "Ignored and Neglected", (2) "Proactive Attention", (3) "Comparison and Selection of Vehicles" and (4) "Usage Evaluation". As the authors explained: "Howard and Sheth proposed "Howard-Sheth" consumer behavioral analysis theory in 1963, and the theory holds that input factors and external factors are the stimuli of purchasing that provide the information on various options by evoking and forming motivations, and that affect the psychological activities of purchasers (intrinsic factors)" (Yang & Tan, 2019, p.5). Manca et al. (2020) applied a hybrid choice model with the focus on individual's peer attitude to understand behavioural implications on one's choice. Sheldon & Dua (2020) applied the Vehicle choice model with the utility of choosing a vehicle to predict market share of PEVs under alternative policies. Bigerna et al. (2016) applied the Fuzzy-set qualitative comparative analysis to examine the decisively positive and negative attitude towards AFVs. Cherchi (2017) applied measures of Informational and Normative Conformity to investigate the effect of both types of conformity for the preference of EVs. Rahman (2018) focused on its study not only on green cars but also on green hotels and organic wine, and applied the Elaboration likelihood model, to understand better the effectiveness of persuasive communication in different "green" purchase situations.

# 4 Conclusion and Recommendations

In this Chapter 1, different theoretical approaches and frameworks examining consumer behaviour, purchase intention or/and actual adoption for EVs are investigated within a systematic literature review. The systematic literature review included in total 49 publications according to the explained process selection. The number of articles dealing with EVs consumers adoption has considerably increased from 2018 on. Selected studies, mainly executed in China, America, or European Nordic countries, give a profound understanding and proposal for different theories that can be applied. Importantly and in line with several of the analysed studies, consumer perceptions of EVs highly affect their behaviour and consequently their acceptance towards EVs.

#### 4.1 Discussion and Research Agenda

Consumer adoption has been argued with different theoretical frameworks which are all analysed and explained in more depth in this chapter. This research with its knowledge sharing helps future researchers to focus directly on an adequate theory depending on its research objective. The literature review of the theories available for consumers' adoption for EVs should motivate other research to focus on this research area, and the conceptual frameworks and research methodologies of the reviewed studies should serve as a basis.

There are various theories available to investigate on consumers purchase intention and adoption of EVs, however the main approaches focus on the Theory of Planned Behaviour, established by Ajzen (1991). Several authors have extended the TPB with new constructs to comply with their research scope, and the results verified the relevance of the (extended) TPB, demonstrating that it has a good explanatory power to predict consumers' intention to adopt EVs. Although there are limitations of this theory, its applicability is recommended for studies that focus on pro-environmental (new) products. However, since the TPB focusses mainly on the intention to adopt as proxy for the actual adoption, on medium-term once EVs are more broadly adopted and considered as mainstream products a different theory and/or approach should be used to focus directly on the real adoption.

If the objective is to further enrich the literature on exploring the effects on consumers' intention to adopt EVs and/or especially BEVs, with solid constructs that are well-known in different research areas and that provide the possibility to extend with additional constructs and variables, the extended model of the TPB is recommended. This theory can also be combined with other theories such as TAM or IDT or TRA in case a more global framework with different focuses is required. The TAM model is especially recommended for new technology products. To better understand the consumers' intentions and analyse the impact of attitude, the TRA is highly recommended. The Value Belief Norm theory of environmentalism is recommended to shed light on the values, self-beliefs, and personal norms, awareness of the consumers have in predicting pro-environmental behaviour. If the focus is mainly on cultural differences, it is recommended to include Hofstede's dimensions in the research and if the objective is to focus on external stimulus, then the SOR framework would be adequate.

In general, all studies share the opinion that there is a strong concern for the environment and a strong believe that a different behaviour is required from consumers, politicians, and production industries to solve the environmental problems societies all over the world are facing. Many studies prevail that consumers are rather looking for image and reputational reasons than truly caring for the environment when adopting EVs.

The objective of this Chapter 1 was a systematic literature review of different theories applied for the purchase intention and adoption of EVs and referring to the initial research questions it can be summarized that the research objectives are fulfilled.

#### 4.2 **Policy Recommendations**

As several studies demonstrated, the adoption of EVs is likely to be limited without significant governmental incentives. Given the low market penetration of EVs, incentives are believed to be a prerequisite for finally changing the environmental behaviour of consumers. The current political promotions in several European countries, partially due to Covid-19 impact towards the automotive industry, may help to increase EV market penetration, and take away consumers' remaining hesitation.

Also, as EVs are often associated with worse performance, information diffusion and information availability are required both by government and industry, and ideally, more test drives are offered to show the real potential of these vehicles and make consumers acquiring driving experience of EVs, which is one of the drivers to adopt EVs (as shown in Chapter 2 and 3).

# 4.3 Limitations and Future Research

The present literature review provides a global overview yielded with the keyword combination "electric vehicles", "theory" and "adoption". Some other studies with the same or a similar objective but instead of using "adoption" rather than "behaviour" or "purchase", might not be included in this search result. Future research might apply a different keyword combination to overcome this limitation. Also, the focus on "EV" as keyword might exclude more specific studies that directly introduce a different type of electric vehicle such as PHEV, BEV or HEV. At least for empirical research it is recommended to clearly distinguish between the different vehicle types and ideally focus on pure BEV as an innovation (more innovative compared to conventional hybrid vehicles). It might be treacherous to generalize results from AFV towards BEV.

At the same time, the research focuses on the WoS platform only and there might be different results yielded on other academic platforms which should be taken into consideration. Also, most of the studies have focused on the intention instead of the actual adoption of EVs and for future research it is recommended to focus on the actual adoption if possible. Nevertheless, this can be explained due to the low market share, especially for pure BEVs.

In addition, the student likes to highlight that the raise of EVs adoption is not free of criticism; there are some papers analysing the negative impact that the use and production of EVs might have on the environment, and the harms of EVs electricity consumption. One of the scholars summarizing such critics is Henderson (2020) in the paper "EVs are not the answer". Henderson (2020) cited other authors concluding that vehicle-to-grid charging, which refers to using the EVs

battery as storage for electricity, might rather incentive more than less driving. Based on the literature review, Henderson (2020) suggested to pause and evaluate other green mobility alternatives such as walking, cycling, public transport or compact, car-free cities. The author proposed for future research more critical analysis, closer interrogation of the resources, emissions, and energy claims for EVs, and examination of the politics. In addition, it is important to consider the resources needed for producing EVs which again can be critically outlined.

And finally, to provide full information, it is worth noticing that EVs are not an innovation from recent years but has its initial years already more than a century ago. Thus, the new interest and demand in EVs can be defined as revival. At the same time, it is important to conduct cross-country comparisons to generalize results. Countries from Southern Europe, such as Spain, suffer short-comes of research in this field.

For the subsequent Chapter 2, a more detailed analysis of factors and barriers for EVs adoption based on different variables such as experience, range anxiety etc. will be included. Also, it is of importance to understand the different typology of EVs and certainly a pure BEV shows a different purchase behaviour than, for example, mild hybrid vehicles with less technological difference from a consumer point of view. Therefore, in order to provide more value with focus on the TPB, the focus should be mainly on BEVs or at least PHEV. This will be taken into consideration in Chapter 3. Future research is recommended to analyse the impact of different kind of incentives provided for environmental friendly cars, which will be proven in Chapter 2 of this doctoral thesis.

# II) Chapter 2: Empirical Study

# **Chapter 2**

Study on Consumer Behaviour for Electric Vehicles assuming different and equal prices: Are consumers rather reputation-driven than environmental-

driven?

# 1 Study on Consumer Behaviour

Chapter 2 focuses on the following title: "Study on Consumer Behaviour for Electric Vehicles assuming different and equal prices: Are consumers rather reputation-driven than environmentaldriven?" In this approach, the different factors and motivational reasons behind the adoption decision for EVs are analysed.

## 1.1 Abstract

This chapter examines factors and consumer's behaviour that influence Electric vehicles' (EVs) adoption and aims to obtain a deeper insight into perceptual and motivational reasons, as well as the barriers for the slow adoption of EVs and therefore to understand better consumer behaviour. EVs represent an important innovation with positive environmental consequences to lower greenhouse gas emissions and to mitigate the causes of climate change on a global level. The study offers an empirical approach with a wide sample (n > 2.000) to understand the factors for EVs adoption. A multiple logit regression model was developed to explore factors that influence the likelihood of buying an EV, applying different aspects such as demographic variables, car attributes and external environmental factors. It is found that age, being male and having children, higher education and living in urban areas, having had previous experience with EVs influence positively to the adoption of EVs. If prices for all types of vehicles were the same, adoption for EVs seems less attractive especially for image and reputation driven individuals, which highlights the importance of having economic power to buy the more expensive EV in comparison to other vehicles. Therefore, social status plays a more important role than expected in consumer behaviour for sustainable manners. Better infrastructure and information availability help to promote further EVs. The paper can guide governments to establish effective policy measures. In summary, this study adds new insights into the adoption of EVs from a consumer behavioural perspective and confirms certain earlier findings, while implementing new empirical approaches.

# 1.2 Keywords

- Electric Vehicles
- Buying intentions
- Motivation
- Factors
- Behaviour
- Spain

#### **1.3 Introduction**

In order to promote EVs sales, it is critical to understand consumers' perception and behaviour. As previously explained, in recent years, Plug-in Hybrid Electric Vehicles (PHEVs) and Battery Electric Vehicles (BEVs) have become more prominent in the field of sustainable transportation. However, despite the growing demand, the market share of EVs is still limited, counting for only 2.7% for BEV and 4.9% for PHEVs of all cars registered in Spain in 2021 (MSI Iberia, 2022). Consequently, it is of interest to analyse the factors and motivations behind the adoption decision for EVs from a consumer perspective. Therefore, this chapter aims to investigate on consumer behaviour towards EVs based on an own primary data set.

As previously explained, consumer behaviour is shaped by social, economic, and environmental concerns that lead to new consumer demands and therefore require different strategies for companies (Hofenk et al., 2019). More and more attention is being paid to sustainable consumer research; however, it is still underrepresented, and more research is needed. The present chapter contributes to the literature by obtaining insights into consumer behaviour for EVs and to uncover factors and barriers for its adoption. It identifies the socio-demographic characteristics of the EV consumers while applying a structured and global approach to include environmental aspects and car attributes. Additionally, the study analyses consumer behaviour when all vehicles cost the same. The explanatory research is based on a strong, theoretical foundation about consumers' behaviour. The empirical study is carried out in Spain in 2021. Based on the theoretical framework and the empirical study, corporate and governmental interventions targeting psychological barriers to the adoption of an EV are discussed.

In detail, this paper addresses the following main research questions:

- 1. In line with previous literature, what are the factors that influence the preference and adoption of EVs? By answering this question, this research can answer the following:
  - a. What does a Spanish consumer of EVs look like (sociodemographic variables)?
  - b. What effect do experience, governmental incentives, information availability, and other car attributes have on EV preference?

In this case, the dependent variable focuses on a variable that includes whether a consumer prefers to buy an electric or others, more traditional cars (1 = Yes, EV; 0 = No EV). This research question adds further evidence to the existing literature on potential consumers in Spain, a Southern European country where such profiling is lacking. Moreover, it compares previous results and fulfils future research recommendations for the "experience" variable.

2. In order to shed light on the importance of consumer behaviour, are consumers' status, reputation, and image driven when adopting EVs?

- a. With respect to the different technologies of a car, if all types of car technology cost the same, would a consumer prefer to buy an electric or gasoline/diesel car?
- b. Are consumers rather driven by reputation when purchasing an EV?

In this case, the dependent variable focuses on consumer preferences if EVs cost the same as other cars if all cars have the same purchase price, regardless of technological differences. This research question helps to obtain results on the importance of status and reputation.

The present study contributes to the literature by gaining insights into consumer behaviour for EVs, especially by analysing consumers' behaviour and preferences with equal and different prices for EV compared to Internal Combustion Engine Vehicles (ICEVs). Consistent with previous literature, it also identifies the sociodemographic characteristics of EV consumers, focusing on experience while applying a structured and comprehensive approach to include environmental aspects and car attributes.

The explanatory research is based on a solid theoretical foundation related to consumer behaviour. Based on the theoretical framework and the empirical study, car attributes and external attributes, environmental settings that could influence the preference for EVs are discussed. Current literature has analysed the factors of EV adoption and their motivators and barriers; however, this paper provides a holistic overview of different factors for EV adoption and a better understanding of consumer behaviour and car preferences if EVs cost the same as other cars. The results show clear policy implications, indicating the importance of the availability of information on EVs, a better infrastructure to charge EVs, and governmental incentives to promote EVs.

To accomplish the aforementioned objectives, the rest of the paper is organized as follows. Firstly, a review of the literature is presented, then the conceptual model guiding this research is presented, followed by the hypotheses. Section 3 explains the variables extracted from the survey and section 4 shows the empirical results of both research questions. In this section, special emphasis is placed on consumer behaviour in relation to status- and reputation-driven factors. Finally, section 5 shows the main conclusions as well as the limitations of the current research and future lines of research.

# 2 Literature Review, Conceptual Model and Hypotheses

#### 2.1 Past Research, Theoretical Framework and Respective Hypotheses

With the aim of identifying relevant studies that help to achieve the objective of this paper, a literature review was conducted. The knowledge acquired in the previous Chapter 1 helped to complete the study. In total, for this Chapter 2 55 articles are reviewed and referred to.

According to previous literature, consumer behaviour plays an important role in the adoption of new technologies, such as EVs. An increasing amount of research on consumers' purchase

intentions and preferences is found as well as the role of self-image when purchasing green products (e.g., Griskevicius et al., 2010; Hafner et al., 2017; Hahnel et al., 2014; Herberz et al., 2020; Hur et al., 2013; Lane & Potter, 2007; Ozaki & Sevastyanova, 2011).

This paper distinguishes itself from other papers in its approach of systematically applying a comprehensive analysis of EV consumers with respect to three subcategories and then by comparing the model to a second model with another dependent variable representing the impact of consumer preferences if EVs cost the same as other cars. The three pillars that we have identified aggregate different variables that influence the preference for EVs: (1) the consumer, (2) car attributes, and (3) environmental settings. By doing so, we aim to answer the research questions stated above via a holistic approach. Li et al. (2017a) applied a systematic structured approach and divided their systematic literature review also into three types: (1) demographic, (2) situational, and (3) psychological factors. Likewise, Lane and Potter (2007) illustrated the factors for the adoption of EV with situational and psychological factors, whereby situational factors include environmental settings, such as regulations or infrastructure, and psychological factors include attitudes, symbols, influences, etc. Our results highlight the importance of symbolic attributes, such as status, **reputation**, and image, in opting for EVs. This paper distinguishes from other papers in its approach of systematically applying a global analysis of the consumer for EVs with three subcategories, and then by putting the model in comparison to a second dependent variable that analyses the impact of consumer's behaviour if all cars cost the same.

Rezvani et al. (2015) realized a systematic literature review for articles from 2007 and 2014 and is recommended for further information search about relevant papers in this area. Li et al. (2017a) identified 40 studies related to the consumers' reasons to adopt BEVs and to explore factors that influence the intentions to adopt BEVs. Turcksin et al. (2013) reviewed 53 publications to summarize consumers' attitudes and preferences towards AFVs. These studies helped to select additional papers relevant for the present study.

#### 2.1.1 Consumers' Variables

In general, the literature shows contradictory results of demographic variables for consumers for EVs. Previous studies have provided evidence that **females** are more environmentally concerned than men are and thus more willing to buy green products (Jansson et al., 2017; Johansson-Stenman & Martinsson, 2006; Knez et al., 2014; Prakash et al., 2014; Simsekoglu & Nayum, 2018; Yang et al., 2019). Sovacool et al. (2019) explained, based on "gendering of (electric) mobility" references going back to 1880, that the gender discussion was already prevalent in the earliest discussions about automobiles when EVs were more common and had a larger market share. Plötz et al. (2014) found that it is rather men who are the first buyers of EVs.

H1: Females are more likely to prefer EVs than men.

Regarding the variable <u>age</u>, the results of the current literature are inconsistent. On the one hand, the existing literature shows evidence that green consumers are rather young (Hackbarth & Madlener, 2016; Hidrue et al., 2011; Knez et al., 2014; Laroche et al., 2001; Mukherjee & Ryan, 2020; Sanitthangkul et al., 2012). In contrast, other authors have found that older consumers are willing to purchase an EV (Jansson et al., 2017; Zhang et al., 2011). Plötz et al. (2014) and Peters & Dütschke (2014) found that middle-aged men are the most likely group of private EV buyers. Johansson-Stenman & Martinsson (2006) concluded that age had a positive influence, claiming that older people buy this type of green product.

#### H2: The younger the consumer, the higher the likelihood of preferring an EV over an ICEV.

There is evidence in the literature that individuals with <u>higher education</u> are more environmentally concerned and thus more willing to purchase an EV (Hidrue et al., 2011; Jansson et al., 2017; Mukherjee & Ryan, 2020; Olson, 2013.; Sanitthangkul et al., 2012). Nayum & Klöckner (2014) found that higher education had a positive impact on the purchase of more fuelefficient cars. However, there are also research studies that show a negative influence of education on EV adoption, meaning that less educated consumers are more likely to purchase EVs (Hackbarth & Madlener, 2016; Johansson-Stenman & Martinsson, 2006; Zhang et al., 2011).

#### H3: Higher education leads to an increased probability of preferring an EV over an ICEV.

For the variable <u>income</u>, different effects have been found in different studies. Bjerkan et al. (2016) concluded that income levels matter only when consumers compare the usage costs of BEVs and ICEVs. When the purchase cost of a BEV and ICEV is similar, people with lower incomes favour the option with lower usage costs. In line with this, Plötz et al. (2016, 2017); Junquera et al. (2016), and Erdem et al. (2010) found that consumers with higher incomes were more likely to adopt an EV. In contrast, Nayum & Klöckner (2014) found that household income had a negative effect on purchasing a fuel-efficient vehicle. In accordance with this, Gleim & Lawson (2014) found through cluster analysis that the group with the highest average income did not have the highest purchase intention toward green products. Sanitthangkul et al. (2012) found no significant influence of income in determining the attitude toward eco-cars, which is in line with the studies by Egbue & Long (2012), Knez et al. (2014), Hidrue et al. (2011).

#### H4: Higher income leads to an increased probability of preferring an EV.

With reference to the <u>living area</u> of consumers, Mukherjee & Ryan (2020) showed that BEV owners tended to live in urban centres with very high population densities. In contrast, Plötz et al. (2014) found that the most likely group of EV buyers lived in rural or suburban areas. However, as is later stated in the limitations section, it is important to consider whether more educated

people rather live in urban areas and less educated people in rural areas, which could also affect whether or not they own an EV. In addition, there are more cities that limit access to the city centre to cars with reduced or no CO2 emissions, which could also affect the decision concerning which car technology to buy.

#### H5: Living in urban areas leads to an increased probability of preferring an EV.

It is also of interest whether having children, that is to say a family with **more family members**, increases the preference for an EV (Nayum & Klöckner, 2014; Zhang et al., 2011).

#### H6: Having children leads to an increased probability of preferring an EV.

Furthermore, <u>car ownership</u> seems to positively influence the purchase intention toward EVs. Zhang et al. (2011) showed that the number of vehicles owned by a family increased the willingness to purchase an EV. Nayum & Klöckner (2014) showed that a higher number of cars in the household positively impacted the purchase of more fuel-efficient cars. Hidrue et al. (2011) investigated the fact of owning multiple cars and found that it decreased the probability of being in the groups supporting EVs. It is also important to consider that nowadays the younger generation tends not to purchase a car of their own. This fact could influence the later results of the research as younger people do not necessarily own cars anymore.

*H7: Possessing a car (independent of model) leads to an increased probability of preferring an EV.* 

Another important factor to consider is the impact of **experience** on EV uptake. As Liu et al. (2020) summarized, there are several studies analysing the impact of experience on the adoption of BEVs but without consensus. There are several studies that have investigated the role of direct BEV experience for its adoption or purchase intention (Bühler et al., 2014; Günther et al., 2020; Jensen et al., 2013; Liu et al., 2020; Peters & Dütschke, 2014; Schmalfuß et al., 2017). Individuals with BEV experience accepted higher purchase prices and showed a higher willingness to pay more for a BEV compared to individuals who had no experience (Larson et al., 2014; Peters & Dütschke, 2014). Hahnel et al. (2014) summarized from other authors that previous experience positively influenced the willingness to drive an EV. Herberz et al. (2020) concluded that first-hand experience with an unfamiliar technology helps to incentivize the purchase of sustainable products. The study by Xu et al. (2020) showed that consumers' EV driving experience had a significantly positive effect on consumers' intention to adopt EVs. Skippon et al. (2016) analysed the influence of having had experience with a BEV and found that willingness to consider a BEV declined after experiencing this type of car in a controlled trial. Bühler et al. (2014) found a positive significant effect of experience on the general perceptions on EVs but not on purchase

intentions for EVs. Rauh et al. (2020) showed that practical driving experience, together with range-related knowledge, reduced so-called range anxiety or stress, resulting in experience as a means to overcome range anxiety as a barrier.

#### H8: Having had previous experience leads to an increased probability of preferring an EV.

As previously mentioned, consumer behavior and attitudes toward sustainable behavior are gaining more attention, and studies highlight the importance of self-image when purchasing green products. Hahnel et al. (2014) explained that consumers use products to define and express their self-image and match it with the "value-expressive attributes of the products." (p. 318) Johansson-Stenman & Martinsson (2006) explained that individuals often want others to have a good impression of them with social approval and esteem, in other words, to use products to make people believe that they are more environmentally friendly and socially responsible than they really are. Individuals focus more on positive self-image than they care to admit, as "being motivated largely by status concerns is perceived to be an unfavorable character trait." (Johansson-Stenman and Martinsson, 2006, p.131). The authors defined this behavior as selfdeception and explained that pretending to be very concerned about the environment can lead to a better self-image, as others value the fact of "being" environmentally friendly. Rahmani & Loureiro (2019) showed that consumers buy EVs more for reputational issues rather than for environmental reasons. Ozaki & Sevastyanova (2011) had given evidence that people focus on their identity, image, values, and norms when adopting green technology, which is consistent with the study by Laroche et al. (2001). Moreover, Lane & Potter (2007) highlighted the importance and role of a car as a status symbol, and found evidence that consumers want others to know about their green vehicle, which should positively affect their image. Hur et al. (2013) explained that green products can represent the consumer's image or socially responsible values, and their use can show to which consumer group they belong. Hahnel et al. (2014) showed that the activation of pro-environmental values leads to lower price sensitivity to higher purchase prices of EVs. However, as Herberz et al. (2020) mentioned, it is important to keep in mind that "changing consumer behavior can be difficult, especially in conservative, slow-changing sectors such as the transportation domain" (p.102). Interestingly, Griskevicius et al. (2010) showed the interrelations of environmental behavior and status and found that "( ... ) a desire for status can spur selfsacrifice [that] also presents a powerful tool for motivating prosocial and proenvironmental action." (Griskevicius et al. 2010, p.402).

H9: Reputation- and status-driven consumers are more likely to prefer EVs.

#### 2.1.2 Car Attributes

There is a common understanding that a <u>high purchase price</u> is one of the main reasons why consumers hesitate to adopt EVs. The initial purchase price of EVs is usually higher than that of

conventional cars, and the market share and diffusion of EVs may not increase if the purchase price does not decrease (Bjerkan et al., 2016; Cecere et al., 2018; Egbue & Long, 2012; Knez et al., 2014; Lane & Potter, 2007; Lieven et al., 2011). Ozaki & Sevastyanova (2011) have explained that individuals see green alternatives as too expensive, and Lieven et al. (2011) confirmed that *"price is the top priority for both conventional and the electric vehicles (...)"* (p. 139). Bjerkan et al. (2016) concluded that purchase cost reduction is the strongest incentive to promote BEV adoption.

H10: A higher list price for EV lowers the preference for EVs.

At the same time, **lower consumption and lower maintenance costs** can offset a higher purchase price (Egbue & Long, 2012; Gallagher & Muehlegger, 2011; Lane & Potter, 2007).

H11: Lower consumption and lower maintenance costs compensate for the higher purchase price of EVs and leads to an increased probability of preferring an EV.

In terms of car attributes, it has been shown that a **higher range** leads to higher acceptance of EVs and that a limited range has a negative impact on EV adoption, distribution, acceptance and usage (Barkenbus, 2020; Cecere et al., 2018; Egbue & Long, 2012; Günther et al., 2019; Hackbarth & Madlener, 2016; Hidrue et al., 2011; Hoen & Koetse, 2014; Lieven et al., 2011; Schneidereit et al., 2015). Here, range refers to the distance an EVs can travel before the battery needs to be recharged. Cecere et al. (2018) have suggested that manufacturers improve the quality of EVs' batteries to increase driving range to achieve greater diffusion of EVs. Franke & Krems (2013a) have shown that, in particular, experienced EV drivers seek average and maximum range, while inexperienced drivers show weak affect towards range needs. Range anxiety is associated with higher range preferences, according to the trial study conducted by Franke & Krems (2013b). Range anxiety here refers to the fear of running out of battery before reaching a charging station.

H12: A higher range of EVs, leads to an increased probability of preferring an EV.

#### 2.1.3 Environmental Settings

Several authors have shown the importance of the development of <u>charging infrastructures</u> to promote EVs and have concluded that the availability of a functioning charging infrastructure is significantly related to BEV markets (Barkenbus, 2020; Hardman et al., 2018; Li et al., 2017b; Sierzchula et al., 2014). Oliveira et al. (2019) also pointed out the importance of including charging/ fuelling infrastructure in future research for EV. Martínez-Lao et al. (2017) illustrated the need for "*structured implementation strategies*" (p.970) with public charging stations to improve electric mobility. Hoen & Koetse (2014) demonstrated that charging potential and recharge time are limiting factors for preference choices for Alternative Fuel Vehicles (AFVs). Harrison and Thiel (2016) concluded that minimal infrastructural objectives could be

advantageous; however, in their scenarios, the provision of charging points appeared to be weaker than other vehicles subsidies.

# H13: Better infrastructure (charging stations, wallbox installations) the context shows leads to an increased probability of preferring an EV.

There are several studies showing the importance of **governmental supports** to further promote EV (Cordera et al., 2019; Gallagher & Muehlegger, 2011; Hardman et al., 2017; J. Li et al., 2019; Turcksin et al., 2013). Wang et al. (2017) divided policy measures into three categories, such as financial incentives, information provision, and convenience policy measure and displayed that all three catalogues are significantly related to EV adoption intention. Hackbarth & Madlener (2016) found that governmental purchase price subsidies were not sufficiently valued by consumers, although non-monetary government incentives and vehicle tax exemptions could increase the likelihood of choosing an AFV. Similarly, Mukherjee & Ryan (2020) showed that financial incentives can especially encourage younger consumers with lower savings and demonstrated the positive impact of exclusive bus lanes or free parking while recharging. Zhang et al. (2011) found a negative influence of government policies on EV adoption.

#### H14: Governmental support for EVs leads to an increased probability of preferring an EV.

With the aim of overcoming other barriers for EV adoption, it is necessary to improve the **availability and diffusion of information** about low emission cars. Some authors have shown that consumers are often resistant to new technologies because of their novelty, unfamiliarity, and uncertainty (Egbue & Long, 2012; Hidrue et al., 2011; Ozaki & Sevastyanova, 2011; Turcksin et al., 2013). Rezvani et al. (2015) showed that so-called "engaged green" consumers pursued a more technology-oriented lifestyle and were open to change. Rahmani & Loureiro (2018) found mistrust and misconceptions about this technology to be other reasons for a lack of interest.

# H15: More available information combined with the know-how of dealers, leads to an increased probability of preferring an EV.

This literature review provides a comprehensive overview of existing studies that analyse the variables that motivate or hinder EV adoption. As stated by Nayum & Klöckner (2014), it is important not only to include sociodemographic factors but also psychological factors to avoid misguidance for industry and policy decisions.

#### 2.1.4 Others

As general fact to consider, it is important to reduce the energy and resources necessary to manufacture BEVs compared to ICEs, especially regarding their batteries, to preserve the ecological advantage of BEVs (Günther et al., 2019). Franke & Krems (2013a) explained that positive effects of EVs for reducing CO2 emissions or utilizing excessing energy from renewable sources depend on how the electric mobility system is used. Referring to Olson (2013) manufacturing firms typically employ two strategies for selling green products and showed that higher costs are not only a problem for consumers, but also for manufacturers. Olson (2013) showed that a Toyota retailer receives a lower margin with a hybrid car (Toyota Prius) than with a conventional car. Ambec & Lanoie (2008) explained that environmental friendly behaviour has been often associated with additional costs for firms, but highlighted that any kind of green products and attitude bring better economic performance, competitiveness, access to certain markets and image. Martínez-Lao et al. (2017) highlighted the importance of a better battery management for EVs and storage capacities which would help for wider development of EVs. Barkenbus (2020) concluded as one of the intrinsic shortcomings of EVs the following: *"The fundamental problem relates to the state of battery development."* (Barkenbus, 2020, p.5), which is also related to the driving range of EVs.

#### 2.2 Hypotheses and Model

Following the literature review, our hypotheses refer to the following categories: (1) demographic factors including individual variables and experience, and consumer behaviour; (2) car attributes, such as range, price, etc.; and (3) situational factors, such as environmental settings. Table 3 shows the hypotheses with the respective study references.

Category		Hypothesis	Authors (Literature Review)	In contrast
Consumer -	H1	Females are more likely to prefer EVs than men.	Johansson-Stenman & Martinsson, 2006; Knez et al., 2014; Prakash et al., 2014; Jansson et al., 2017; Simsekoglu & Nayum, 2018; Yang et al. 2019; Sovacoola et al., 2019;	Ploetz et al., 2014
	H2	The younger the consumer, the higher the likelihood of preferring an EV over an ICE vehicle.	Laroche et al. 2001; Hidrue et al., 2011; Sanitthangkul et al., 2012; Knez et al., 2014; Hackbarth & Madlener, 2016; Mukherjee & Ryan, 2020	Johansson- Stenman and Martinsson, 2006; Zhang et al. 2011; Ploetz et al., 2014; Peters & Dütschke, 2014; Jansson et al., 2017 <i>no signficance:</i> Egbue and Long, 2012
	H3	Higher education leads to an increased probability of preferring an EV over an ICE vehicle.	Hidrue et al., 2011; Sanitthangkul et al., 2012; Olson, 2013; Jansson et al., 2017; Mukherjee & Ryan, 2020; Nayum and Klöckner, 2014	Johansson-Stenman and Martinsson, 2006; Zhang et al., 2011; Hackbarth & Madlener, 2016.
	H4	Higher income leads to an increased probability of preferring an EV.	Bjerkan et al., 2016; Ploetz et al., 2016; Ploetz et al., 2017; Junqueras et al., 2016; Erdem et al., 2010	Nayum and Klöckner, 2014; no significance: Sanitthangkul et al., 2012; Egbue and Long, 2012; Knez et al., 2014; Hidrue et al., 2011. Green products: Gleim and Lawson (2014)

Table 3: Overview hypotheses with respective references (Chapter 2)

	Н5	Living in urban areas leads to an increased probability of preferring an EV.	Mukherjee & Ryan, 2019	Ploetz et al., 2014
	H6	Having children leads to an increased probability of preferring an EV.	Zhang et al., 2011; Nayum and Klöckner, 2014; Plötz et al., 2014. <i>household size</i>	-
	H7	Possessing a car (independent of model) leads to an increased probability of preferring an EV.	Zhang et al., 2011; Nayum and Klöckner, 2014: <i>number of cars</i>	Hidrue et al., 2011
	H8	Having had previous experience leads to an increased probability of preferring an EV.	Jensen et al., 2013; Schmalfuß et al., 2014; Peters & Dütschke, 2014; Hahnel et al., 2014; Larson et al., 2014; Peters & Dütschke, 2014; Nayum et al., 2016; Schmalfuß et al. 2017; Günther et al., 2019; Rauh et al., 2020; Herberz et al., 2020 ;Xu et al., 2020; Liu et al. (2020)	Skippon et al., 2016; Bühler et al., 2014
	H9	Reputation- and status-driven consumers are more likely to prefer EVs.	Hahnel et al., 2014 ;Johansson-Stenman & Martinsson, 2006; Rahmania & Loureirob, 2019; Ozaki, 2011; Laroche et al., 2001; Lane & Potter, 2007; Hur et al., 2013	-
Car attributes	H10	A higher list price for EV lowers the preference for EVs.	Egbue and Long, 2012; Knez et al., 2014; Lane and Potter, 2007; Bjerkan, et al., 2016; Ozaki 2011; Lieven et al., 2011; Cecere et al, 2018;	-
	H11	Lower consumption and lower maintenance costs compensate for the higher purchase price of EVs and leads to an increased probability of preferring an EV	Potter and Lane, 2007; Gallagher and Muehlegger, 2011; Egbue and Long, 2012	-
	H12	A higher range of EVs, leads to an increased probability of preferring an EV.	Hidrue et al. 2011, Lieven et al., 2011; Egbue & Long, 2012; Hoen & Koetse, 2014; Schneidereit et al. 2015; Hackbarth & Madlener, 2016; Cecere et al., 2018; Günther et al., 2019; Barkenbus, 2020	For unexperienced drivers: Franke & Krems, 2013
	H13	Better infrastructure (charging stations, wallbox installations) the context shows leads to an increased probability of preferring an EV.	Sierzchula et al., 2014; Hoen & Koetse, 2014; Li et al., 2017a; Martinez-Lao et al., 2017; Hardman et al., 2018; Oliveira et al., 2019; Barkenbus, 2020	Weaker than other incentives: Harrison & Thiel, 2017
Environ- mental settings	H14	Governmental support for EVs leads to an increased probability of preferring an EV.	Gallagher & Muehlegger, 2011; Turcksin et al., 2013; Hardman et al., 2017; Wang et al., 2017; Cordera et al. 2018; Li et al., 2019	Zhang et al., 2011; Hackbarth & Madlener, 2016; For younger consumers: Mukherjee & Ryan, 2019
	H15	More available information combined with the know-how of dealers, leads to an increased probability of preferring an EV.	Hidrue et al, 2011; Ozaki, 2011; Egbue and Long, 2012; Turcksin et al., 2013; Rahmani & Loureiro, 2019	-

# 2.2.1 Final Model

Figure 17 shows the final model, which is a logit regression, for this research in a visual approach. This study differs from previous studies by not only offering a complete overview of demographic variables of consumers but also by taking into consideration car attributes and environmental settings in the same model, with the objective of analysing the factors that influence consumer intention to adopt EVs. Additionally, and more importantly, it analyses the impact on consumer

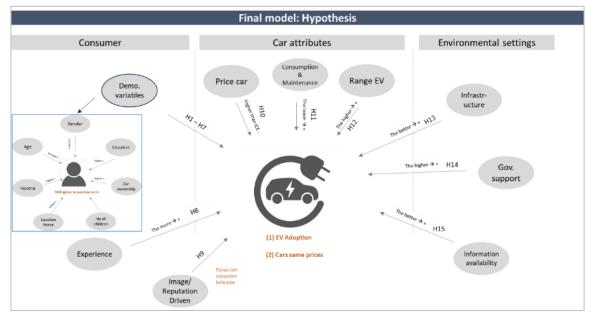
behaviour if EVs cost the same as other cars, namely if EVs are not more expensive than traditional vehicles.

The model is built on the following:

- Dependent variables: "EV Adoption" and "Cars same price".
- Independent variables: Demographic variables, car attributes, environmental settings

$$\begin{split} \textbf{EV} &= b_0 + b_1 \, \textbf{Age} + b_2 \, \textbf{Educ} + b_3 \, \textbf{Gender} + b_4 \, \textbf{Income} + b_5 \, \textbf{Owncar} + b_6 \, \textbf{Area} + b_7 \, \textbf{Children} + b_8 \\ & \textbf{Exper} + b_9 \, \textbf{Image} + b_{10} \, \textbf{Pricecar} + b_{11} \, \textbf{Consump} + b_{12} \, \textbf{Range} + b_{13} \, \textbf{Infrastructure} + \\ & b_{14} \, \textbf{Govsupport} + b_{15} \, \textbf{Infoavail} + \textbf{e} \end{split}$$

Figure 17: Final Model Overview (Chapter 2)



Note: Own work

# **3** Empirical Analysis: Introduction

In this section, we focus on the data set with which we worked, and the analyses performed. The main techniques are: (i) factor analysis, which helps to reduce variables, and (ii) logit to determine the relevance of the factors for increasing the probability of considering purchasing an EV.

# 3.1 Data Collection: The Survey

Data were collected via a web-based survey (Survey Monkey Platform, Premium member) through an online questionnaire (see Appendix 10). Distribution of the survey and participation were completely anonymous and without any remunerative aspects. Before issuing the final survey, an intense check-control process was carried out. The survey was sent to six experts from

the automotive industry and four other persons, who were invited to comment. This improved the quality of the survey. The common method of online invitations sent via email was applied. The study was sent out from Barcelona, Spain and was conducted online during the months of March until May 2021. After passing several evaluation committees at the University of Autònoma de Barcelona, the survey was finally approved to be sent in both English and Spanish to the UAB's data set. This data set consists of students, professors, and administrative employees.

The survey was not distributed through a paid-based platform due to lack of funding. Throughout the entire process, the utmost attention was paid to a careful sample design with a focus on controlling sampling errors and avoiding biases that could be introduced unconsciously. Subsequently, sample validation was also conducted to ensure that the sample was representative of the population, as explained in the following.

Regarding the sampling method, a quota sampling approach was developed for contacting people from the University Autònoma of Barcelona with the goal of obtaining a "quota" of each stratum of the population, according to gender and age (sampling people between 18 and 87 years old), to be more representative of the population of interest (Barcelona, Spain). Based on official sources from the National Institute of Statistics (INE, 2022) and focusing on the gender and age of the population for Barcelona from 18 years until 87 years with a sample of 4,46 million habitants, 48,4% were male and 51,6% were female. In order to determine the sample size, we considered an infinite population, a confidence level of 95%, with p = q = 0,5 and a sampling error of +2%, which supposed a theoretical sample size of 2,400 observations.

The questionnaire consisted of two parts: the first part gave information on the profile of the respondents, including gender, age, education, income, and residential location, and the second part contained measurement items of additional variables of experience, preferences in cars, etc. In total, 2.198 answers were collected. With the aim of ensuring the quality of the sample, 50 answers were excluded due to missing values for variables that will be used later to perform the two different factor analyses to be applied, resulting in a total sample of 2.148 responses.

The overall sample ranged in age from 18 to 87, with an average age of 31 years, which is a fairly young sample. When tabulating the sample by gender and age, we obtained 45,67% males and 54,32% females based on 2.115 valid answers. The majority had an income of less than 20.000€ and up to 35.000€. Referring to official sites of population distribution in Spain (INE, 2022), the majority lived in urban areas, with 56% living in urban areas/ city areas and 31% in sub-urban areas, for a total of 87%. Comparing this figure to the Spanish Urban population (INE, 2022) an 80% of the population lives in urban areas in 2020. The difference with respect to the proportions in the population is + 2,7%. This sampling error is slightly above the theoretical one, so we consider that the sample obtained is an acceptable representation of the population of interest.

# **3.2 Data and Description of Variables**

For the purpose of achieving the objectives of this work, the variables as found in Table 4 were

## defined.

Table 4: Overview Variables (Chapter 2)

Variable	Question	Definition	Descriptive
Yes_EV_1_0	Based on the variable Future_EV: Would you rather buy an electric or Diesel/Gasoline car as your next future car? (Dummy variable)	0-50% = 0> No EV 51%-100% = 1> Yes EV	0=64%/1=36% Std deviation: 30.23524 Min: 0 Max: 100
Car_sameprice	With regard to the different technologies of a car, if all types of cars cost the same, would you rather buy an electric or Diesel/ Gasoline car?	1= Electric vehicle, 0= Traditional vehicle (Diesel or Gasoline. ICE - internal combustion engine)	1=82%, 0=18%
Driver_License	Do you possess a driver's license?	1= Si/Yes, 0 =No	90% Yes/ 10% No
Age	How old are you?	indication of age	Min: 18/ Max. 87 Average 31 Std deviation: 13.00326
Gender	What is your gender?	0=female, 1=male	0 = 54% 1 = 46%
Own_Car	Do you have a car (independently if it is a leasing, financed, property)?	0=No, 1= Yes, Petrol car, 2= Yes, Diesel Car, 3=Others	0=26%/1=36%/ 2=30% 3=8%
Type_car	What type of car would you like to buy as your next one?	1=Gasoline/Gasolina, 2= Diesel, 3= Battery Electric car/ Vehículo eléctrico de batería (BEV), 4= Plug in Hybrid/Vehículo hibrido enchufable (PHEV), 5=Others	1=21%/2=13%/ 3=17%/4=21%/ 5=28%
Future_EV	How likely (in %) is it that you buy an electric vehicle (EV) as your next vehicle (0% not likely at all, 100% certain)?	Indication in %	mean=46%
Area	What area do you live in?	1=City Center (urban area) / 2= suburban area/ 3= rural area	1=56%/2=31%/ 3=13%
Edu	What is your highest level of education?	2= High school (Abitur), 3=Bachelor Degree, 4= Master Degree, 5=Doctor and above	2=18%/3=38%/ 4=27%/5=17%
Salary	What is your annual salary? (gross income)	1= less than 20.000€, 2=20.000€-34.999€, 3=35.000€-49.999€, 4=50.000€-64.999€, 5=65.000€ or more	1=61%/2=14%/ 3=9%/4=6%/ 5=10%
Children	How many children do you have?	0= none; 1=1; 2=2; 3=3; 4=4; 5=5 or more	0=79%/1=7%/ 2=11%/3=3%/ 4=0,14/5=0,05
PrevExp2	Have you had previous experience with electric vehicles (EVs)? Response	0= No. No experience at all./ 1= Yes	0=78%/1=22%

The dependent variable "Yes\_EV" asked about the preference for an EV or "other" and was changed into a binary variable for the sake of simplicity, with 1 as opting for an EV as a future car, and 0 for opting for "other". Interestingly, 64% would rather buy an "other" vehicle than an EV. If all vehicles cost the same, 82% would opt for an EV (variable "car\_sameprice"). Ninety percent of respondents possessed a driver's license, and 26% did not possess their own vehicle.

# 4 **Empirical Results**

## 4.1 Most important Factors when buying a new Car

When analysing the direct question "What are the most important factors when buying a new car? Indicate on a scale from "1 = not important at all" to "10 = most important," the factors price, driving range, and consumption (refers to fuel consumption) showed the highest importance (see Appendix 2). Interestingly, social acceptance had the lowest importance. This is an important finding for the following analysis when prices are assumed to be the same for all vehicles.

#### 4.1.1 Exploratory Factor Analysis

Due to the relationships among the explanatory quantitative variables, and with the purpose of avoiding future problems of collinearity in the explanatory analysis, we first conducted an Exploratory Factor Analysis (EFA) with all quantitative predictor variables (33 variables in total). These included those that loaded on factors listed in Appendix 4, with a total of nine car-factor importance items (measured on a 10-point Likert scale in response to the question, "What are the most important aspects when buying a new car?") and another 22 EV opinion items (measured on a 5-point Likert scale of agreement/disagreement). Additionally, the quantitative variables "age" and "children" were included in the EFA. Principal component factor analysis with varimax rotation was implemented. We considered only factors with an eigenvalue >1 (number# of factors was 10). With 10 factors, we captured 60,31% of the total information contained in the original variables (kMO value: 0,753 and Bartlett's test for sphericity Chi-squared =16470.16\*\*\*, df = 528), and thus we are confident to work with the reduced number of variables caused by factor analysis. The 10 factors are found in Table 5. In Appendix 5, we show the rotated factor loadings, eigenvalues, and the percentage of variance explained by each factor obtained through factor analysis.

Factor	Variables	<b>Definition Variables</b>	Question Survey	<b>Definition Factor</b>	
	Factor_Brand	Brand	What are the most important factors		
	Factor_Design	Design	when buying a new car? Please		
Factor 1	Factor_SocAccept	Social Acceptance	indicate on a scale from " $1 = not$	Reputation driven	
	Factor_Reput	Reputation	important at all" to "10 = most important".		
	Scale_personalnecess	An electric vehicle fits my personal necessities.			
Factor 2	Scale_professionalnecess	An electric vehicle fits my professional necessities.	Please indicate on a scale from 1 (completely disagree) to 5 (completely agree) with the	Fitting necessities	
Factor 2	Scale_lessemiss	For the purchase of an EV, I am motivated by a lower contamination of an EV (compared to an ICE).	following. (EV = electric vehicle. ICE = internal combustion engine; traditional vehicle)		
Factor 3	Scale_image_socialstatus	Driving an electric vehicle would improve my image and social status.	Please indicate on a scale from 1 (completely disagree) to 5 (completely agree) with the following. (EV = electric vehicle.	Social Status	

 Table 5: 10 Factors defined through factor analysis (Chapter 2)
 Image: Chapter 2

	Scale_ecofriendlyimage	For the purchase of an EV, I am motivated by an eco-friendly image towards others (others will think that I care about the environment).	ICE = internal combustion engine; traditional vehicle)		
	Scale_statussociety	Individuals who purchase an EV have a better status in society.			
Factor 4	Factor_Drive	Driving Range (distance your car can drive before recharging/refueling)	What are the most important factors when buying a new car? Please indicate on a scale from "1 = not	Performance	
	Factor_Consum Factor_Perf	Consumption Performance (HP, kwH)	important at all" to "10 = most important".		
	Factor_Emiss	Emissions	1		
Factor 5	Scale_lowerconsumhigherprice	The lower consumption (cost) of an electric vehicle can compensate for a higher initial price of EVs vs. traditional cars. The lower running costs for workshop, parts, maintenance etc. can compensate for the	Please indicate on a scale from 1 (completely disagree) to 5 (completely agree) with the following. (EV = electric vehicle. ICE = internal combustion engine; traditional vehicle)	Price compensation	
	Scale_lowrunningcosts	higher initial price of electric vehicles vs. traditional cars.			
Factor 6	Age Children	quantitative variable	How old are you	Life Stage	
	Cilluleii	the little information	How many children do you have? Electric vehicles are not sold more	-	
F / 7	Evless_lessinfo	provided about electric vehicles.	often due to Please indicate from a scale from 1	Lack of	
Factor 7	Evless_knowledgeDealer	the lack of knowledge about electric vehicles of sales advisors in dealerships	(completely disagree) to 5 (completely agree) for the following assumptions of why electric vehicles are not sold more often.	knowledge	
	Evless_wallbox	the fact of not having a private parking space to install chargers (Wallbox).	Electric vehicles are not sold more often due to		
Factor 8	Evless_infrastr	the lack of public chargers.	<ul> <li>Please indicate from a scale from 1 (completely disagree) to 5</li> <li>(completely agree) for the following</li> </ul>	Missing infrastructure	
	Evless_installprivatecharger	the effort (approval by community) to install a private charger in a shared parking space.	assumptions of why electric vehicles are not sold more often.		
	Factor_Price	Price, cost of car	What are the most important factors when buying a new car? Please indicate on a scale from "1 = not important at all" to "10 = most important".		
Factor 9	Evless_price	Electric vehicles are not sold more often due tothe high purchase price.	Electric vehicles are not sold more often due to Please indicate from a scale from 1 (completely disagree) to 5 (completely agree) for the following assumptions of why electric vehicles are not sold more often.	Price/ Financial aspects	
	Evless_perfor	the performance of	Electric vehicles are not sold more		
Factor 10	Evless_range	the electric vehicle.	often due to Please indicate from a scale from 1 (completely disagree) to 5 (completely agree) for the following assumptions of why electric vehicles are not sold more often.	Range Anxiety	

#### 4.1.2 <u>Multiple Correspondence Analysis (MCA)</u>

Due to possible relationships between the qualitative variables and to avoid future problems of collinearity in the explanatory analysis, we performed a Multiple Correspondence Analysis (MCA) for the qualitative variables (see Figure 18). We worked with two dimensions because graphing is more intuitive. Furthermore, the principal inertia of dimension 1 was 0,024, and the principal inertia of dimension 2 was 0,004. The percentages of original information captured by these two dimensions were, respectively, 56,74% and 9,53%, with the cumulative percentage being 66,27%. For the MCA all qualitative variables were selected to check the possible dimensions and to provide a first interpretation.

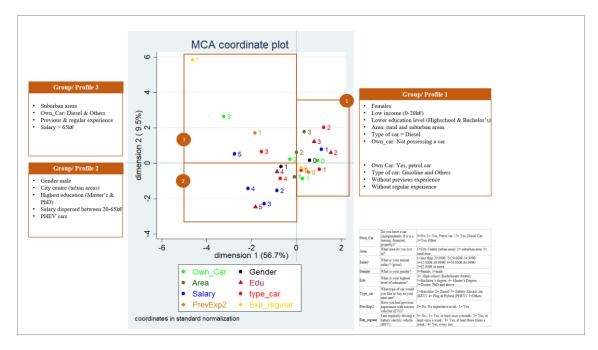


Figure 18: Results MCA Analysis (Chapter 2)

Note: Own work based on MCA Analysis

In the upper right in Figure 18 as "Group/Profile 1," we find the gender "female" and the income category 0-20k€, combined with a lower education level (2) with High School (Bachillerato) and Bachelor. These individuals live in rural and suburban areas and do not own a car. In the same dimension of the coordinate plot < 0 are grouped individuals who own a gasoline car and would choose gasoline or others as future cars and who do not have any EV experience yet. On the lefthand side dimension, we find individuals who can be grouped into "Profile 2," that is, males living in the city centre with the highest education level (master's and PhD) and a dispersed income level of 20k€ - 65k€. Individuals who are grouped into "Profile 3" are those living in suburban areas, owning diesel cars & others, with previous and regular EV experience and the highest salary at >65k€. Although MCA helps to detect and represent underlying structures of categorical

variables in order to define groups of individuals with a similar profile, it is possible that the groups included individuals who did not fit 100% into the profile definition.

In summary, MCA helped to reduce qualitative variables in only one variable "profile" with three subcategories (see Table 6). Later, in the regression analysis, the categories represented the initial variables.

New variable "Profile"		Description	
Category 1 Females with low income, low education level living in suburban and rural areas	profile = 1 if d1>0	<ul> <li>Females</li> <li>Low income (0-20k€)</li> <li>Low education level (Highschool and Bachelor's Degree)</li> <li>Area: rural and suburban areas</li> <li>Type_car = Diesel</li> <li>Own_car: Not possessing a car</li> <li>Own Car: Yes, gasoline car</li> <li>Type_car: Gasoline + Others</li> <li>Without previous experience</li> <li>Without regular experience</li> </ul>	Frequency 1.244 58%
Category 2 Males with high education in city center and higher income	profile = 2 if d1<0 and d2<0	<ul> <li>Males</li> <li>City center</li> <li>Highest education (Masters and PhD)</li> <li>Income dispersed between 20-65k€</li> <li>PHEV cars</li> </ul>	Frequency: 583 27%
Category 3 Male with highest income living in suburban areas with experience	profile = 3 if d1<0 and d2>0	<ul> <li>Suburban areas</li> <li>Own_Car: Diesel and Others</li> <li>Previous and regular experience</li> <li>Income &gt; 65k€</li> </ul>	Frequency: 323 15%

Table 6: Categories	s of New Variable	"Profile" (Chapter 2)
---------------------	-------------------	-----------------------

# 4.1.3 <u>Relationship among Profiles and Factors</u>

As the factors were quantitative variables and profile was a qualitative variable with three categories, through one-way ANOVA, we tested whether the population means of the new quantitative variables (which were the factors obtained) were equal for the categories of the variable "profile" (see Table 7).

Table 7: Oneway factors (Chapter 2)

oneway (factorX) ANOVA profile, tab	F	Prob>F	Variances homogeneity
oneway (factorx) ANOVA prome, tab	r	(p-value)	Prob>chi2
Factor 1: Reputation-Driven	6.32	0.0018	0.528
Factor 2: Fitting necessities	10.26	0.0000	0.137
Factor 3: Social status	6.29	0.0019	0.279
Factor 4: Performance	0.70	0.4946	0.068
Factor 5: Price compensation	0.75	0.4702	0.147
Factor 6: Life Stage	283.048(a)	0.0000	0.0000
Factor 7: Lack of knowledge	21.98	0.0000	0.578
Factor 8: Missing infrastructure	2.305 (a)	0.1002	0.024
Factor 9: Price of EV	19.19	0.0000	0.564

Factor 10: Range Anxiety	4.10	0.0167	0.301	
(a) E value of applying fstar optio	n Based on the fact	that variances homogeneity is n	ot given for the factor "Lif	e Stage"

(a)F value of applying fstar option. Based on the fact that variances homogeneity is not given for the factor "Life Stage" and "Missing infrastructure", the F-value represents the one obtained through fstar command in Stata.

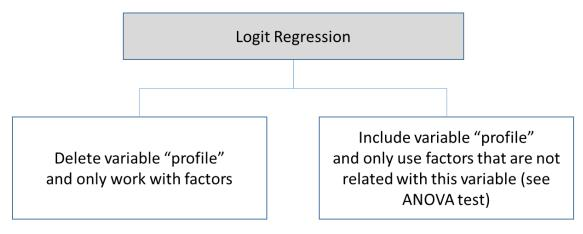
All factors except "performance," "price compensation," and "missing infrastructure" showed a statistically significant difference in the means corresponding the three categories of "profiles." Therefore, only these factors, each unrelated to the variable "profile," were selected for the logit regression that included the profile variable to avoid potential collinearity. The close relationship between the profiles and Factor 6 (life stage) probably arises because both represent socio-demographic differences.

#### 4.2 Estimation of the Explanatory Model: Analysis and Results

After defining the factors and the new categorical variable "profile," we checked their relations with the other variables before estimating the model. To overcome multicollinearity, we tested the variables for possible correlation problems between them. We related and hypothesized the factors obtained through EFA that did not show any multicollinearity with the variable "profile" and the preference for EV in the future. The analysis of this study includes robustness assessments, factor analysis, and multivariate logit analyses of the individuals' attitudinal and behavioural opinion towards EV.

In order to determine how the obtained factors and the profiles impacted on the dependent variable, attending to the nature of this variable, logit regression was implemented. There were two different approaches due to the relationship identified between "factors" and "profile", as demonstrated in Figure 19: Option (1) used only the factors as explanatory variables and Option (2) worked with "profile" and factors not related to profile as explanatory variables. Option (2) helped us to verify and strengthen the results of Option (1) at least for the factors which were not related to profile. It is noteworthy to highlight that the survey asked about preferences and beliefs, so the interpretations were limited to the relationship between opinions and preferences.





Note: Own graph

#### 4.2.1 Model 1 Option 1: Logit Regression Only with Factors

In a first assessment, a logit regression was performed only with the factors defined above. The Pseudo R-squared shown in the following tables refers to McFadden's R<sup>^2</sup> and is a measure of goodness of fit. The overall fit of the model was significant, and the correctly classified observations were 72,80% (66,17% "yes" and 75,28% "no"). All factors except the factors "reputation-driven", "lack of knowledge," "missing infrastructure" and "range anxiety" showed a significant effect (see Table 8). The more the EV fit the personal and professional "necessities," the higher the probability of preferring an EV as their next car. If consumers perceived that an EV could fit their professional and personal necessities, the higher the probability of purchasing one. "Social status" represented the understanding that an EV improves social status and image in society. The greater the attention paid to social status, the higher the probability of preferring an EV over a gasoline/ diesel vehicle as the next future car. Thus, status-driven consumers were more akin with one another in preferring and purchasing EVs compared to non-status-driven consumers. The "performance" factor included car attributes, such as range, performance, consumption, and emissions, and the better these data were for the vehicle, the higher the probability of preferring an EV. The factor "price compensation" showed a positive coefficient and included variables that defined that lower consumption and lower maintenance compensated the higher purchase price of the EV. Consumers were more willing to purchase EVs if they perceived that the lower maintenance and consumption compensated for the initial purchase price. The "life stage" factor included the consumer's age and number of children, and the positive coefficient indicated that the older and the more children the consumer had, the higher the preference for an EV. The "price" factor included aspects related to the higher price for EVs and showed a negative coefficient, which means that the higher the price for EV, the lower the probability of purchasing an EV as their next car.

Definition Factor	Coef	Std. Err.	P> z	Lower limit ci 95%	Upper limit ci 95%				
Factor 1: Reputation-Driven	,0844426	,0540744	0,118	-0,0215	0,1904				
Factor 2: Fitting necessities	1,012105	,0661058	0,000	0,8825	1,1416				
Factor 3: Social status	,1690223	,0535709	0,002	0,0640	0,2740				
Factor 4: Performance	,4864028	,0588977	0,000	0,3709	0,6018				
Factor 5: Price compensation	,4599024	,056502	0,000	0,3491	0,5706				
Factor 6: Life Stage	,2579496	,0519183	0,000	0,1561	0,3597				
Factor 7: Lack of knowledge	-,0025247	,0543732	0,963	-0,1090	0,1040				
Factor 8: Missing infrastructure	-,0412599	,0535949	0,441	-0,1436	0,0637				
Factor 9: Price of EV	-,1288551	,0556772	0,021	-0,2379	-0,0197				
Factor 10: Range Anxiety	,0311045	,0531473	0,558	-0,0730	0,1352				
_cons	-,7759184	,0560567	0,000	-0,8857	-0,6660				

#### Table 8: Logit regression Model 1 Option 1 (Chapter 2)

\_cons Log likelihood: -1073,1354 Number of observ: 1985

LR chi2(10): 448,26

Prob>chi2: 0,0000

Pseudo R2: 0,1728

#### 4.2.2 Model 1 Option 2: Logit Regression with "Profile" and not Related Factors

The global fit of the model considering the factors and profile was significant, and the correctly classified observations were 67,51% (58,75% "yes" and 69,72% "no"). As for the newly introduced variable "profile," we can see that belonging to profile 2 or 3, instead of profile 1, increased the preference for an EV as the next car compared to an ICEV (see Table 9). As explained above, profile 1 was made up of females with lower education levels and lower income, while profile 2 and 3 were made up of men with higher salaries and who owned cars. We can see that all categories were statistically significant, which means that profile 2 and 3 individuals were more likely to prefer an EV than the Group of individuals assigned to profile 1.

In order to analyse the impact on the dependent variable, only the factors not related to profile were introduced: "performance," "price," and "missing infrastructure" (see Table 9). Two of these three factors were statistically significant. "Performance" showed statistical significance with a positive coefficient, so the better the technical data of an EV, the higher the preference for this type of technology. This coincided with the positive, significant results of the factor "price compensation".

 Table 9: Logit Regression Model 1 Option 2 with "profile" (Chapter 2)

Model 1 Option 2

Yes_EV_1_0	Coef	Std. Err.	<b>P</b> >  <b>z</b>	Lower limit ci 95%	Upper limit ci 95%
_Iprofile_2 (Male city center)	, 8744242	,112426	0,000	0,6540	1,0947
_Iprofile_3 (Male highest salary)	, 8970386	,1370168	0,000	0,6284	1,1655
Factor 4: Performance	, 3974305	,053762	0,000	0,2920	0,5028
Factor 5: Price compensation	, 3600625	,0513426	0,000	0,2594	0,4606

Factor 8: Missing infrastructure	-,0329299	,0496488	(	0,507	-0,1302	0,0643
_cons	-1,011134	,0683952	(	0,000	-1,1451	-0,8770
Log likelihood: -1199,7339						
Number of $obs = 1985$						
LR chi2(5) = 195,06						
Prob>chi2 = 0,0000						

Pseudo R2 = 0.0752

#### 4.3 Further Analysis: Consumer Behaviour when assuming equal Prices

In the interest of deepen the analysis of consumer attitudes, the hypothetical situation that EVs cost the same as other cars was introduced. Therefore, a new dependent variable "car\_sameprice" was introduced in the model, which refers to the question that if EVs cost the same as other cars, which car would the consumer prefer. As previously explained, the variable "price" has a statistical significance impact on the purchase intention of EV and is therefore important to be analysed. This approach helped to provide evidence on consumer behaviour and to shed further light on the importance of reputation and image when adopting an EV.

Car_sameprice	With regard to the different technologies of a car, if all types of cars cost the same, would you rather buy an electric or Diesel/ Gasoline car?	1= Electric vehicle/ vehículo eléctrico, 0= Traditional vehicle (Diesel or Gasoline. ICE - internal combustion engine), vehiculo tradicional	2nd Dependent variable	1=82%, 0=18%
---------------	---------------------------------------------------------------------------------------------------------------------------------------------------------------	----------------------------------------------------------------------------------------------------------------------------------------------------------	------------------------------	-----------------

## 4.3.1 Model 2 Option 1: Logit Regression only with Factors

For Model 2 Option 1, a logit regression was conducted (see Table 10). The global fit of the model considering nine factors (factor price was excluded) was significant and the correctly classified observations were 85,71% (87,67% "yes" and 68,02% "no"). The factor "price" was excluded from this model as the dependent variable itself supposed that EVs cost the same as other cars. Factors "fitting necessities," "social status," "performance," "price compensation," and "lack of knowledge" showed statistical significance with positive signs. The factors "reputation-driven", "missing infrastructure" and "range anxiety" were statistically significant with negative coefficients. The factor "life stage" was not statistically significant in this model.

The factor "reputation driven," which had not shown a significant effect on the preference for EV in the first model, was significant in the second model with a negative coefficient, meaning the more consumers were driven by reputation (based on the vehicle's brand, design, social acceptance, and reputation), the less they opted for an EV in the situation that EVs cost the same. This is in line with the significance level of the factor "social status" in the first model. Considering the situation that all cars cost the same and the significance level of this factor, it showed that reputation-driven consumers were influenced by the higher price of an EV. Thus, reputation-driven consumers seemed to prefer higher-priced EVs to increase their status and

reputation. As previously shown, this is in line with the study by Griskevicius et al. (2010), explaining that status motives increased the desirability of green products when they cost more than non-green products.

The factors "fitting necessities," "social status," "performance," and "price compensation" can be interpreted in the same way as in Model 1. The factor "life stage", representing age and having children, showed a positive effect on the preference for an EV, without statistical significance if we assumed that car prices were the same. "Lack of knowledge," which had no significant effect on the probability of increasing one's preference for EVs according the first model, now became positive and significant. Therefore, if EVs cost the same as other cars, and the more information and knowledge about EVs was provided, it seems that consumers had a higher probability of preferring EVs over other cars. Factor "missing infrastructure" now showed a negative coefficient, which was interpreted as if infrastructure was lacking, consumers showed a decreasing probability of preferring EVs, assuming that the car prices were the same. The same happened for "range anxiety," which showed no significant effect on the probability of preferring EVs according to the first model, but when the assumption about the same price for all cars was introduced, "range anxiety" showed a negative coefficient, which led to the assumption that the worse the range, the lower the probability of preferring an EV. In summary, the results of the first option of the second model give additional information on factors that were not statistically relevant in the first model.

#### Table 10: Logit Regression Model 2 Option 1 "Car\_sameprice" (Chapter 2)

Car_sameprice2	Coef	Std. Err.	p-value	Lower limit ci 95%	Upper limit ci 95%
Factor 1: Reputation-Driven	-,4422998	,0741533	0,000	-0,5876	-0,2969
Factor 2: Fitting necessities	1,369866	,0856904	0,000	1,2019	1,5378
Factor 3: Social status	,4801909	,0733781	0,000	0,3363	0,6240
Factor 4: Performance	,3579716	,06851	0,000	0,2236	0,4922
Factor 5: Price compensation	,4091105	,0711792	0,000	0,2696	0,5486
Factor 6: Life Stage	,0783293	,070079	0,264	-0,0590	0,2156
Factor 7: Lack of knowledge	,2137138	,0676224	0,002	0,0811	0,3462
Factor 8: Missing infrastructure	-,2510928	,0717101	0,000	-0,3916	-0,1105
Factor 10: Range Anxiety	-,2778786	,0743539	0,000	-0,4236	-0,1321
_cons	2,152514	,0894543	0,000	1,9771	2,3278

#### Model 2: Dependent Variable: Car\_sameprice

Log likelihood: -656,81695Number of observ: 1981 LR chi2(9) = 546,18 Prob > chi2 = 0,0000 Pseudo R2 = 0,2937

Info: Factor 9 not included in this model (Price)

## 4.3.2 Model 2 Option 2: Logit Regression with "Profile" and not related Factors

In line with the previous approach in Model 1 Option 2, the new dependent variable was also compared with the created variable "profile" and the factors "performance," "price compensation," and "missing infrastructure," which were factors not related to profile (see Table 11). The overall fit of the model considering the three factors and "profile" was significant, and the correctly classified observations was 82,23% (82,28% "yes" and 66,67% "no"). Category 2 of the newly created variable "profile" showed statistical relevance, meaning that male consumers living in the city centre showed a higher probability of buying an EV compared to female consumers with lower income and education, living in suburban and rural areas. However, category 3 of the variable "profile," which referred to male consumers with the highest salary living in suburban areas and having had previous experience with EV, showed no statistical significance; thus, the coefficients tended to suggest that for this consumer group there was no influence on the preference for EV if these types of cars cost the same as the others.

In contrast to Model 1, "missing infrastructure" now showed statistical significance with a negative coefficient in both logit options, assuming that consumers' preferences for EVs were lower with a missing infrastructure for recharging. "Price compensation" was interpreted to mean that lower consumption and lower maintenance costs can compensate for the higher purchase price for EVs. "Performance" referred to technical data, such as range and performance, and the better these data were, the higher the preference for an EV.

Car_sameprice	Coef	Std. Err.	<b>P</b> >  <b>z</b>	Lower limit ci 95%	Upper limit ci 95%
_Iprofile_2 (Male city center)	,3754224	,1471205	0,011	0,0870	0,6637
_Iprofile_3 (Male highest salary)	,1087161	,1722673	0,528	-0,2289	0,4463
Factor 4: Performance	,2885597	,0565134	0,000	0,1777	0,3993
Factor 5: Price Compensation	,3249849	,0583146	0,000	0,2106	0,4392
Factor 8: Missing infrastructure	-,2060537	,0620898	0,001	-0,3277	-0,0843
_cons	1,488456	,0775327	0,000	1,3364	1,6404

Table 11: Logit Regression	Model 2 Option 2 "	Car sameprice" with	"profile" (Chapter 2)

Log likelihood: -892,87321 Number of obs = 1981 LR chi2(5) = 74,07 Prob>chi2 = 0,0000 Pseudo R2 = 0,0398

In summary, when comparing all four models, the price comparable models showed slightly better prediction accuracy, which strengthens the present approach of conducting a second model with the control variable of prices. In the following, the pseudo R2 and accuracy of the four models are summarized.

• Model 1 Option 1: pseudoR2 = 0,17, accuracy (correctly classified preferences) = 72,80%

- Model 1 Option 2: pseudoR2 = 0,08, accuracy (correctly classified preferences) = 67,51%
- Model 2 Option 1: pseudoR2 = 0,29, accuracy (correctly classified preferences) = 85,71%
- Model 2 Option 1: pseudoR2 = 0.04, accuracy (correctly classified preferences) = 82,23%

#### 4.4 Results of Hypotheses for both Models

In comparison to the first model (assuming different prices), the second model (assuming equal prices) provided further statistical relevance. It is noteworthy that reputation-driven consumers showed negative statistical relevance in the second model based on Factor 1 "reputation-driven," meaning that if prices were the same for all vehicles, the probability of preferring an EV over an ICE vehicle would decrease. Griskevicius et al. (2010) also found that status motives increased the preference for green products, especially when these products cost more than non green products. Griskevicius et al. (2010) and Hafner et al. (2017) have suggested that people might not agree that image matters when adopting EV when asked directly. Therefore, the role of image and reputation is highly complex, and consequently consumer's responses regarding those variables might not reflect the real attitude. This is an important finding for further research on consumer behaviour. For five of our hypotheses, we found statistical evidence in only one of the two models, which raises the possibility that the positive tests may have been "false positives" due to the increased probability of getting a positive result when conducting multiple hypothesis tests. Intending to overcome this issue, we applied the Bonferroni test as the technique when conducting multiple analyses on the same dependent variable with the chance of increasing error rate, and thus increasing the probability of incorrectly rejecting the true null hypothesis by coming about a significant result by chance. However, we found no concerning impact.

## 4.4.1 <u>Consumer Hypotheses</u>

Regarding Hypothesis 1, "Females are more likely to prefer EVs than men," this assumption can be rejected in both models, as profiles 2 and 3, which included male consumers, showed a positive sign compared to group 1 in which women were prevalent; thus, in this sample men seemed more likely to prefer EVs. As previously explained, it is important to consider that not each individual who responded to the survey fit 100% the definition of the different groups created from MCA. If this result is accepted with some caution, Hypothesis 1 is to be rejected, and this outcome is in line with Plötz et al. (2014). As for the variable age, our result suggests rejecting Hypothesis 2 based on Model 1, as the factor "life stage," which included the variable "age," showed a positive sign, meaning that the older the consumers were, the higher the probability of preferring an EV. This result supports the findings by Johansson-Stenman & Martinsson (2006), Zhang et al. (2011), Plötz et al. (2014), Peters & Dütschke (2014) and Jansson et al. (2017). As previously explained, this hypothesis 3 can be accepted with the different profile categories created through MCA

that showed a positive impact of belonging to profile 2 or 3 (higher education) compared to profile 1 (lower education). Thus, a higher level of education led to a higher probability of preferring an EV, which is in line with the current literature (Hidrue et al., 2011; Jansson et al., 2017; Mukherjee & Ryan, 2020; Nayum & Klöckner, 2014; Olson, 2013; Sanitthangkul et al., 2012). The same applies for Hypothesis 4, according to which a higher income leads to a higher probability of preferring an EV, in accordance with Bjerkan et al. (2016), Plötz et al. (2016, 2018), Junquera et al. (2016), Erdem et al. (2010). Hypothesis 5 is to be accepted based on the different profile categories, which showed that people living in urban areas (profile 2) were more likely to purchase an EV than those living in rural areas (profile 1). This result is in line with Mukherjee & Ryan (2020) and adds further evidence concerning this variable. Hypothesis 6 states that consumers who have children (more household members) are more likely to buy an EV, as the results of Zhang et al. (2011), Nayum & Klöckner (2014), Plötz et al. (2014) showed. This was confirmed in both models, based on the positive significance of factor 6. Also, the fact of owning a car, as Hypothesis 7 assumes, can be accepted in both models, and provides further evidence for what Zhang et al. (2011) and Nayum & Klöckner (2014) found. As for Hypothesis 8, having had previous experience seemed to increase the preference for EVs and therefore, Hypothesis 8 can be accepted based on the result of the previously defined profiles. The positive impact of having had previous experience confirms former findings found for this variable, among others by Xu et al. (2020), Liu et al. (2020), Schmalfuß et al. (2017) and Jensen et al. (2013). Hypothesis 9 deals with the question of whether reputation- and status-driven people have a higher probability of preferring an EV, aiming to provide further contribution to the literature especially based on the research by Hahnel et al. (2014), Johansson-Stenman & Martinsson (2006), Rahmani & Loureiro (2019), Ozaki & Sevastyanova (2011), Laroche et al. (2001), Lane & Potter (2007), and Hur et al. (2013). This can be accepted based on the significant level of the factor "social status" in Model 1 Option 1. Consumers believe that an EV improves their image, reputation, and social status. The result regarding the impact of status was reinforced in Model 2 Option 1, where "social status" again showed a positive statistical significance. More interestingly, the factor "reputationdriven" now in Model 2 Option 1 showed a statistical significance with a negative coefficient, leaving room for interpretation that reputation-driven consumers only prefer EVs if these types of vehicles are more expensive. Once EVs cost the same as other vehicles, they seemed not to be a preferred option for this consumer group. This is an interesting result and can serve as useful evidence for future research.

#### 4.4.2 Car Attributes Hypotheses

Hypothesis 10 states that a higher purchase price for EV decreases the preference for EVs, and this is to be accepted based on Model 1 due to the statistical significance of the factor "price of EV." This outcome strengthens the results of Egbue & Long (2012); Knez et al. (2014), Lane &

Potter (2007), Bjerkan et al. (2016), Ozaki & Sevastyanova (2011), Lieven et al. (2011) and Cecere et al. (2018). As mentioned above, the factor "price" was not included in Model 2, based on the model's assumption that all cars cost the same. Hypothesis 11, stating that lower consumption and lower maintenance of an EV can compensate for the higher purchase price, represented by the factor "price compensation" was validated in both models. This evidence is in line with the research conducted by Lane & Potter (2007), Gallagher & Muehlegger (2011), Egbue & Long (2012). Hypothesis 12 concerns whether a higher driving range, in the form of the distance the vehicle can drive before recharging, increases the preference for an EV. Several authors (see e.g., Barkenbus, 2020; Egbue & Long, 2012; Hackbarth & Madlener, 2016; Hidrue et al., 2011; Lieven et al., 2011) have supported this assumption with their research results. In our analysis, the driving range was represented by both the factors "performance" and "range anxiety," and based on the statistical significance of the factor "performance," Hypothesis 12 is to be accepted in both models. Although the factor "range anxiety" did not show statistical significance in Model 1, it still can be confirmed by the factor "performance" in Model 1. In Model 2, both "range anxiety" and "performance" showed statistical significance. All in all, the hypotheses about the different car attributes helped to better understand consumer behaviour and the factors that influence their preferences for EVs.

#### 4.4.3 Environmental Settings Hypotheses

Hypothesis 13 analyses the impact of an EV charging infrastructure, which was represented by the factor "missing infrastructure." Several authors found a significant, positive impact of a good infrastructure for charging on the preference for EVs (Barkenbus, 2020; Hardman et al., 2018; Hoen & Koetse, 2014; Li et al., 2017a; Martínez-Lao et al., 2017; Oliveira et al., 2019; Sierzchula et al., 2014). Our results for this variable showed no statistical significance in Model 1 but a statistical significance with a negative coefficient in Model 2 in both logit options. Therefore, Hypothesis 13 is to be accepted based on Model 2. Hypothesis 14 concerns whether governmental supports increase the preference for an EV, which had been investigated in several research studies with positive affirmation (Cordera et al., 2019; Gallagher & Muehlegger, 2011; Hardman et al., 2017; Li et al., 2019; Turcksin et al., 2013; Wang et al., 2017). We showed that people who consider EV prices important (Factor 9) are less likely to intend to buy an EV. The 'subventions' variable ("The purchase of an electric vehicle should be incentivized by financial advantages") has a rotated factor loading of 0,490 on Factor 9, as shown in Appendix 7 ("Scale\_subv-s" for Factor 9). This indicates that the two are associated and, hence, that that price-conscious car buyers may also tend to support subventions for EVs. This is consistent with the hypothesis that governmental supports would increase the preference for an EV through their tendency to reduce the initial purchase price. Since the factor "price of EV" showed statistical significance in Model 1, Hypothesis 14 can be accepted, according to which government support contributes to

increasing the preference for an EV. Hypothesis 15 analysed the impact of information availability reflected in the factor "lack of knowledge," in order to support the positive relationship between information availability and EV preference, as found by Hidrue et al. (2011), Ozaki & Sevastyanova (2011), Egbue & Long (2012), Turcksin et al. (2013) and Rahmani & Loureiro (2019). In Model 1, the factor was not significant; however, it was statistically significant in Model 2 and therefore can be confirmed based on the Model 2.

Comparing both models proved the robustness of the first model and yielded good performance. The second model provided additional validity and improved interpretation and understanding of consumer behaviour, showing that reputation-driven consumers are interested in EV as a sustainable product only when prices are more expensive compared to other vehicles. The model revealed that reputation-driven consumers prefer EVs due to their higher purchase price, as they apparently provide some kind of exclusivity. This fact is of great interest and is explained in more detail in our conclusions, Section 5, below. The approach of running two models with two different dependent variables is acceptable to provide greater interpretation and a deeper understanding of consumers of EVs when assuming the same price for all vehicles. However, and as stated as a limitation in the last section, future research should focus on different prices within hypothetical choice experiments. Table 12 provides an overview of the hypotheses and the respective results for both models.

Category		Hypothesis	Results Model 1 (assuming different prices)	Results Model 2 (assuming equal prices)
Consumer	H1	Females are more likely to prefer EVs than men.	Rejected (Profile category 2 and 3 are males)	Rejected (Profile category 2 are males)
	H2	The younger the consumer, the higher the likelihood of preferring an EV over an ICE vehicle.	Rejected (Factor 6)	not significant (Factor 6)
	H3	Higher education leads to an increased probability of preferring an EV over an ICE vehicle.	Accepted (Profile)	Accepted (Profile)
	H4	Higher income leads to an increased probability of preferring an EV.	Accepted (Profile)	Accepted (Profile)
	Н5	Living in urban areas leads to an increased probability of preferring an EV.	Accepted (Profile)	Accepted (Profile)
	H6	Having children leads to an increased probability of preferring an EV.	Accepted (Factor 6)	Accepted (Factor 6)
	H7	Possessing a car (independent of model) leads to an increased probability of preferring an EV.	Accepted (Profile)	Accepted (Profile)
	H8	Having had previous experience leads to an increased probability of preferring an EV.	Accepted (Profile)	Accepted (Profile)
		Reputation- and status-driven consumers are more likely	Accepted (Factor 3)	Accepted (Factor 3
	H9 to prefer EVs.		Not significant (Factor 1)	and Factor 1)
Car attributes	H10	A higher list price for EV lowers the preference for EVs.	Accepted (Factor 9)	Not included

#### Table 12: Results Hypotheses (Chapter 2)

	H11 Lower consumption and lower maintenance costs compensate for the higher purchase price of EVs and leads to an increased probability of preferring an EV		Accepted (Factor 5)	Accepted (Factor 5)
		A higher range of EVs, leads to an increased probability	Accepted (Factor 4)	Accepted (Factor 4)
	H12	of preferring an EV.	Not significant (Factor 10)	Accepted (Factor 10)
Environ- mental settings	H13	Better infrastructure (charging stations, wallbox installations) the context shows leads to an increased probability of preferring an EV.	not significant (Factor 8)	Accepted (Factor 10)
	H14	Governmental support for EVs leads to an increased probability of preferring an EV.	Accepted (Factor 9)	(Factor 9 not included)
	H15	More available information combined with the know-how of dealers, leads to an increased probability of preferring an EV.	not significant (Factor 7)	Accepted (Factor 7)

#### 4.5 Comparison of both Models

Comparing both models, the robustness of the first model is verified and yielded for good performance. The second model provides new insights for the literature under the assumption that all vehicles cost the same. In doing so, it becomes clear that status and reputation driven consumers buy EVs because of their higher purchase price. Once they are equal to other cars in terms of purchase price, they do not seem to be as attractive. This fact is of high interest and is recommended for a future line of research. The approach of running two models with two different dependent variables is recommended to provide further interpretation and deeper understanding of consumers of EV.

The following shows the comparison of both models and the different approaches to easily interpret the results.

Option 1	Model 1		Model 2	
	Yes_EV_1_0		Car_sameprice2	
	Coef.	P >  z	Coef.	P >  z
Factor 1	,0844426	0,118	-,4422998	0,000
Factor 2	1,012,105	0,000	1,369866	0,000
Factor 3	,1690223	0,002	,4801909	0,000
Factor 4	,4864028	0,000	,3579716	0,000
Factor 5	,4599024	0,000	,4091105	0,000
Factor 6	,2579496	0,000	,0783293	0,264
Factor 7	-,0025247	0,963	,2137138	0,002
Factor 8	-,0412599	0,441	-,2510928	0,000
Factor 9	-,1288551	0,021		
Factor 10	,0311045	0,558	-,2778786	0,000
Option 2	Model 1		Model 2	

Table 13: Results of both Models with Option 1 and Option 2 (Chapter 2)

	Yes_EV_1_0		Car_sameprice2	
	Coef.	P> z	Coef.	P> z
_Iprofile_2	,8744242	0,000	,3754224	0,011
_Iprofile_3	,8970386	0,000	,1087161	0,528
Factor 4	,3974305	0,000	,2885597	0,000
Factor 5	,3600625	0,000	,3249849	0,000
Factor 8	-,0329299	0,507	-,2060537	0,001

## 5 Discussion and Conclusion

In conclusion, this paper presents, in a comprehensive and systematic way, the impact of different variables influencing the preference for EVs with a strong emphasis on consumer behaviour. It includes (1) consumers' sociodemographic variables with an additional focus on experience and consumer behaviour, (2) car attributes, and (3) environmental settings, such as governmental support schemes and infrastructure development on the preference for EV, additional to the findings of how consumer preferences would change if purchase prices were the same for both BEV and ICE vehicles. Based on this structural approach, the findings and recommendations help validate the present research literature to improve the utility of future studies. This study explores the role of reputation, status, and image as factors related to whether an individual will prefer an EV over other vehicles. By highlighting the importance of reputation, it gives valuable information about consumers' behaviour. Regarding socioeconomic factors, there are contradictory results in the current literature. At the same time, there is a common understanding that sociodemographic variables exert significant influence. In summary, we could show that a higher education and higher salary, as well as having children and living in urban areas, rather than rural areas and owning a vehicle are positively reflected in the preference for an EV.

At the outset, we asked, "What effect does EV experience have on potential EV adoption?" Previous research has shown that experiences can encourage EV adoption (Bühler et al., 2014; Hahnel et al., 2014; Jensen et al., 2013; Liu et al., 2020; Rauh et al., 2020; Schmalfuß et al., 2017; Xu et al., 2020). We found that experience was more common in a particular socio-demographic group: men with higher salaries who live in suburban areas tended to have EV experience. Compared to a reference group of women with less education, lower income, and living in rural or suburban areas, these men in our sample set had more intention to purchase EVs but did not show a clear difference in EV preference (at equal prices with other vehicles). This could be interpreted as showing that lower-income groups tend not to have experimented with EVs (perhaps due to price barriers) but may share preferences for EVs with those who have. However, given those previous research findings that indicate the encouraging effect of EV experiences it may also be the case that intervening to provide EV experiences to individuals who tend to be

women with less education and income might encourage EV adoption in this group, particularly as prices of EVs and non-EVs begin to equalize.

Furthermore, our study suggests that the more consumers are driven by reputation, the less they opt for an EV in the situation that EVs cost the same, which is an interesting finding. It is worth considering whether "reputation drive" does not capture the socially desirable aspects of cars other than EVs once "social desirability" is controlled statistically within the model and "purchase price" is removed from the equation (since high-status cars are usually more expensive). A possible follow-up is a moderated multiple regression approach allowing the two variables reputation and price to together explain more, or less, variance than they might do each individually.

Overall, the study addresses environmental and sustainability research by focusing on consumer behaviour. The hypotheses are tested with two different dependent variables. In doing so, the present study is one of the first to investigate the consumer's behaviour and preference for EVs using different dependent variables while contrasting previous results concerning sociodemographic variables. The second model highlights the importance of reputation for consumers, when adopting an EV. Being reputation-driven positively influences the preference for EVs only if these cars are more expensive. This result leads to the interpretation that inexpensive sustainable products might undermine a consumer's ability to signal their wealth and purchasing power, and therefore green products are only preferred if they are more expensive. This research can lead to the conclusion that people tend to care more about reputation and social acceptance than about environmental issues. In summary, this study adds value and insights for EV adoption from a consumer perspective and confirms earlier findings while applying new empirical approaches. The research provides a comprehensive analysis of consumers' demographic variables when adopting EVs, car attributes, and external environmental settings, and applies an additional model to analyse consumer behaviour by assuming the same prices for all vehicles.

#### 5.1.1 Policy Recommendations

Analysis of the heterogeneity of a driver's willingness to purchase an EV is important and useful for public decision-makers, such as governments, to implement correct measures by understanding the market and consumers. Although the study sample is representative of the population of Barcelona with respect to age and gender, it is still useful to take the results into account for policy and decision-making. As other studies have shown (e.g., Gallagher & Muehlegger, 2011; Hardman et al., 2017; Li et al., 2019; Wang et al., 2017), the adoption of EVs is likely to be limited without significant governmental incentives. The potential impact of governmental incentives was validated in both models of this study. Given the low market

penetration of EVs, incentives are believed to be a prerequisite to eventually change consumers' environmental behaviour. As for the Spanish market, the government put in place the "MOVES III" support in 2020, which is an aid program to encourage the purchase of electric, plug-in hybrid and fuel cell vehicles; however, it needs certain improvements, on which automotive associations are working. Governments should encourage the availability of information on EVs to clarify misunderstandings about their performance. Additionally, a good infrastructure system should be promoted and implemented.

As previously stated, it is helpful that governments push information availability of EVs to clarify misunderstandings regarding worse performance. As EVs are often associated with worse performance, information diffusion is required and ideally, test drives are offered to show the real potential of these vehicles. The government should encourage information availability, infrastructure, and incentives. Referring to the latter, the MOVES plan in Spain shows it first positive earnests since EV sales in 2021 increased significantly. The current-in-place greenhouse gas emissions limits for sure will also help to sell EVs on a broad scale. In general, it is important that the government helps to eliminate any kind of barriers that could hinder people from buying electric cars, for example to introduce more stations to recharge the cars and thus, a better infrastructure. The market share of sustainable technologies is still rather small, but it is important to yield a sustainable environment and different perception of green products, and therefore, also a better charging infrastructure for EVs is needed. Consumers are more likely to buy green cars when they witness their true benefits and positive consequences of green cars (Ozaki & Sevastyanova, 2011). It appears that many potential adopters of EVs in Spain are unaware of or are not convinced by the recent improvements in EC technology and charging infrastructure. Consequently, they hold negative expectations of hassle and inconvenience from owning an EC, which strongly reduce their intention to buy one.

#### 5.1.2 Limitations, Implications and Directions for Future Research

Although this research shows interesting findings and consequently applicable measures for higher EV adoption, some limitations must be considered when interpreting the results. Overall, it should be taken into consideration that it is a study of the relationships between different questionnaire answering patterns and not a study of cause and effect, such as an experiment trial. For future studies, an experiment trial could be applied. Regarding environmental concern, this study included statements to be answered on a Likert Scale, such as "It is important to care for the environment," "For the purchase of an EV, I am motivated by lower contamination compared to an ICEV," etc.; however, future research should focus more on environmental measurements and use as reference the items of the NEP Scale by Dunlap and Van Liere (1978). In relation to consumer attitudes and behaviour, further research on the connection between EVs and environmental concerns is essential for future research.

The study focuses on EV in general, which includes HEV and PHEV, where psychological barriers to adaptation are easier to overcome than for pure BEVs, which run on electricity only and have clearer technological differences. It might be treacherous to generalize results from AFVs to BEVs. Therefore, to enrich the literature and focus on the most innovative technologies, future studies should focus mainly on BEVs. In line with the study by Noppers et al. (2014), it is critical to keep in mind that people do not necessarily highlight and recognize the importance of symbolic self-attributes, such as the impact on self-identity and social status, when asked directly about important factors for the adoption of sustainable innovations, such as an EV. Consistent with Herberz et al. (2020) and Gleim & Lawson (2014), consumers may admit the importance of a sustainable approach to green products, but they do not always translate this attitude into actual behaviour. Future research should further analyse the psychology of consumers to examine whether consumers underestimate the importance of symbolic attributes. The present paper applied factor analysis (EFA) and MCA, which implied data reduction to create and label different factors and dimensions. This approach helps to reduce correlation between variables; however, it must be acknowledged that original hypotheses cannot be evinced unambiguously.

It is also important to consider that consumer behaviour may change over time, and it would be interesting to know how status- and image-focused behaviour will change as EVs become more accessible to all consumers (see Adnan et al., 2017 for further information). It is critical to deal with consumers' attitudes and preferences to be more successful in adopting sustainable means, such as green vehicles. At the same time, it is important to conduct a cross-country comparison to generalize the results. Southern European countries, such as Spain or Italy, suffer a shortfall of research in this field. Regarding sociodemographic variables, future research should take into consideration the change in transportation patterns in society, e.g., decreasing car ownership and increasing car-sharing options, especially for younger generations (see Efthymiou et al., 2013). At the same time, it is interesting to analyse the relationship between vehicle ownership and household relocations, such as moving to suburban geographies (see Schouten, 2022).

Future research could also analyse in depth the role of the different automotive brands. In the present study, the variable "brand" is included in the factor analyses, but it would be of interest to know whether consumers prefer EVs of a specific brand when adopting luxury brands that might convey social status (is consumer's behaviour different when adopting luxury brands, such as Porsche, Mercedes, Audi compared to VW, Renault, KIA, etc.).

Despite these limitations, the study does point out a path toward fruitful future research that can be built up from this paper's outcome.

# **III) Chapter 3: Theory of Planned Behaviour**

# **Chapter 3**

Using extended theory of planned behaviour (TPB) to predict consumers' intention to adopt electric vehicles. An empirical research study from Spain.

## **1** Theory of Planned Behaviour

## 1.1 Abstract

Societies worldwide are under great pressure to reduce carbon footprint. Battery Electric vehicles (BEVs) are considered as sustainable transportation solution to reduce the carbon footprint of countries and therefore have the potential to alleviate environmental problems. The demand for BEVs has increased the last years, however consumers still seem reluctant and adoption rates are still low. A sample of more than 2.000 consumers was collected to predict the consumers' intention to adopt BEV, applying an extended version of the Theory of Planned Behaviour Theory (TPB) to analyse the impact of attitude, subjective norm, perceived behavioural control, moral norm, and environmental concern. In addition, and based on previous research stating the importance, the variable "experience" is introduced while creating a new dimension of consumers profile formed of experience, education, and gender. Data was collected with an online survey and the hypotheses are validated with partial least square structural equation modelling with Smart PLS4. With this research, we aim to reveal the impact of extended TPB constructs on BEV adoption in Spain with an empirical application and SEM analysis. The empirical analysis shows that the constructs "Attitude", "Perceived behavioural control", "Subjective Norm", and "Moral Norm" do exert a direct impact on adoption intention, whereby Attitude shows the strongest relationship. "Environmental concerns" show a positive indirect impact on the adoption intention, whereas no direct relationship of EC towards adoption intention could be found. The variable "profile" impacts positively on the relationship of the constructs towards adoption intention. The results confirm previous findings and serve as a guideline for government and manufacturers. Based on the study's results, the appropriateness of the TPB model is confirmed and it has a good explanatory power in predicting consumers' intention to adopt BEVs.

## 1.2 Keywords

- Battery Electric vehicles
- Extended Theory of Planned Behaviour
- Environmental concern
- Personal moral norm
- Attitude towards adoption EV
- Subjective norm

## **1.3 Introduction**

After analysing consumers' behaviour of EVs in Spain with focus on sociodemographic factors and the role of status and reputation when assuming equal prices for all types of vehicles in Chapter 2, and based on the conclusions of Chapter 1, the present research study applies the Theory of Planned Behaviour (TPB) by Ajzen (1991) while extending the traditional model with new constructs. As explained in Chapter 2, the general focus on theories that analyse consumer behaviour is important and helpful to better understand what consumers thrive toward environmental friendly products. While Chapter 1 provided useful theoretical knowledge about the TPB based on a systematic literature review, and Chapter 2 gave empirical evidence for different factors that influence the consumers' adoption intention for EVs, in Chapter 3 we now apply the TPB model on our empirical, primary data set. The previous realized literature review is updated with the newest academic papers until 2022.

As explained in Chapter 1 and 2, there are several studies in present literature that analyse consumer's demographic variables, external environmental settings, and the impact of "experience" on consumer's adoption for EVs. This chapter combines the different insights of previous literature with the extended TPB model to analyse consumer purchase behaviour for BEVs based on a Spanish sample set. Since real BEV drivers are still a minority, the TPB with its focus on intention rather than real adoption is justified (Ajzen, 1991) and allows for a wider sample basis. As Kalafatis et al. (1999) summarized, there are a variety of explanatory theories about consumer behaviour that evolved among others from social sciences as psychology, sociology, or economics. The TPB model allows to investigate constructs as attitudes, subjective norms and perceived behavioural control by consumers to buy environmental friendly products. As Ajzen (1991) stated, "explaining human behaviour in all its complexity is a difficult task" (p.179) and therefore, it is of research interest for this present study. Contingent upon TPB, and based on the traditional TRA model, the factors of "attitude", "subjective norm" and "perceived behaviour control" are analysed, extended with "moral norm" and "environmental concern". Both the direct and indirect impact of environmental concerns towards the adoption intention of BEVs will be analysed. Additionally, and as added value to present research, this study analyses the variable "experience" within a newly created variable "profile" which includes gender, education and experience to see their impact on the relationships of the different constructs towards adoption intention.

With the aim of addressing the Theory of Planned Behaviour for Chapter 3, a Structural Equation Modelling (SEM) estimated with SmartPLS4 is applied and further developed. Structural equation modelling is a multivariate statistical analysis technique that is often used to analyse structural relationships as it is the case here. For this study, a questionnaire survey was conducted with the aim of investigating consumer's intention to adopt BEVs in Spain. We explore the

behavioural constructs that influence in the adoption of BEVs in the country. In detail, this paper addresses the following main research questions to help explaining BEV adoption decision.

- 3. What impact do the extended TPB constructs "Attitude" (ATT), "Perceived behavioural control" (PBC), "Subjective Norm" (SN), "Moral norm" (MN) and "Environmental Concerns" (EC) have on the consumer adoption intention (AI) of BEVs based on a Spanish sample set? What behavioural patterns can be concluded?
- 4. What role play experience, gender, and education in the TPB model?

In this context, this research presents the framework of the Extended TPB by incorporating the constructs of "Moral Norm" and "Environmental Concern", while analysing the variable "Experience" to predict the adoption intentions of consumers. By applying this framework, the study makes a contribution to the literature gap for research study in environmental friendly research based on a Spanish sample. The present study focusses on purely BEVs and adds value to the literature by focussing on a technology which is considered different and more complex compared to traditional vehicles or Plug-in vehicles, such as many other research studies do. Additionally, this study concludes practical contributions based on empirical findings to provide valuable insights for politicians and industry to promote EVs adoption intention.

To the best of the authors knowledge there is a lack of Spanish-based research studies focussing on TPB. The study by Higueras-Castillo et al. (2019) is based on a Spanish sample, however, it is built on the theories of perceived value and reasoned action, while focussing on Electromobility vehicles and applying a model with the construct "Attitude" and its possible antecedents of Quality, Emotional, Price, Social, Acceleration and Low noise towards the intention to adopt. As reference paper, the studies by Wang et al. (2016) and Mohamed et al. (2016, 2018) are used. Table 14 provides a detailed overview of all studies used for this research paper, and it is noteworthy to explain that there are other studies extending the TPB by moral norm and environmental concern, too; however, our study differs and add value to the present literature based on (1) its focus on pure BEVs, (2) by analysing the impact of EC both as direct and indirect construct and (3) by introducing the variable "profile" consisting of the variables gender, experience and education. In addition, the study is based on a (4) Spanish sample where a literature gap has been noted. The focus on pure BEV is in response to what pointed out Mohamed et al. (2018) as one of their own study's limitations as they did not apply the distinction between Plug-in hybrid vehicles (PHEVs) and BEVs and ask future research to address this issue. Mohamed et al. (2016) focused on "economy cars" based on a Canadian sample and pointed out that the "EV market is dynamic, and it is expected to evolve rapidly in the near future (...). Accordingly, the characteristics of these market segments is a snapshot in time and should be expected to evolve as well." (p.109). In summary, our study with a Spanish sample of 1.816 answers conducted in 2021 and its focus on BEVs and the variable "profile" differs from present literature and fills a literature gap.

To accomplish the mentioned objectives, the rest of the chapter is organized as follows: in the next section, a review of the literature until the year 2022 related to the extended theory of planned behaviour is presented. Based on this review, the conceptual SEM guiding this research and the hypotheses are proposed. The "Data and Methodology" section focuses on the research methods and contains explanation about the empirical results of the SEM based on Smart PLS4. Finally, the last section shows the main conclusions and recommendations, as well as limitations and future research lines. The result of this present study confirms the appropriateness of the extended TPB model and verifies that the extended TPB model has good explanatory power in predicting consumers' intention to adopt BEVs.

## 2 Literature Review

In Chapter 2, the sociodemographic profile of potential EV consumers was analysed. Accordingly, being male, older, and having children, higher education and living in urban areas, having had previous experience with EVs influence positively to the adoption of EVs. If prices for all types of vehicles were the same, adoption for EVs seems less attractive especially for reputation-driven individuals, which highlights the role of status and reputation. Reputation-driven consumers seem to enjoy specific exclusivity by having higher economic power to buy the more expensive EVs, which might decrease once the prices equal for all vehicles. Reputation and social status seem to play a more important role than expected in consumer behaviour for sustainable manners. Thanks to the valuable results concluded in Chapter 2, Chapter 3 continues with its focus on consumer behaviour based on the TPB model, while investigating the importance of experience. The TPB can be applied in different research areas and there are studies applying TPB to investigate the purchase intention for other environmental friendly products, such as Zhou & Thøgersen (2013) did about organic food. Nevertheless, in this literature review we focus on studies applying TPB especially for analysing the purchase intention for EVs.

## 2.1 Theory of Planned Behaviour

As explained in Chapter 1, the Theory of Planned Behaviour (TPB) was proposed by Ajzen (1991) and is based on the Theory of Reasoned Action (TRA) of 1980 with the aim of predicting an individual's intention to exert a specific behaviour over which the consumer has self-control. The TPB is widely used for investigating behavioural intention for sustainable matters. As Wang et al. (2016) explained there are more and more scholars using the TPB model to explore the environmental-friendly behaviour of consumers. Haustein & Jensen (2018) defined the TPB as "probably the most frequently and successfully applied behavioral theory for predicting pro-

environmentally transport choices" (p.2). The traditional TPB includes three variables which determine the strength of the intention to perform the behaviour when opportunities come up. Individual behaviour is believed to be the result of behavioural intention and can therefore be used as proxy for the actual behaviour, while intention is based on behavioural attitude, subjective norm and PBC (Ajzen, 1991). According to the theory, if a consumer perceives certain behaviour to be a social norm, the more likely he/she adopts the behaviour. In the TPB model the actual behaviour can be determined by the behavioural intention, which is influenced by the attitude toward the behaviour, the subjective norm and perceived behavioural control (Ajzen, 1991). Haustein & Jensen (2018) summarized that the TPB sees intention as the central determinant of behaviour, and the intention to adopt a specific behaviour in turn is composed by attitude, subjective norm and perceives behavioural control. Davis et al. (1989) explained that both behavioural intention and actual behaviour has the same determinants, however the intention is generally more strongly predicted than actual behaviour. Ajzen (1991) confirmed that behavioural intention is seen as immediate determinant of actual behaviour and it provides the most accurate prediction of behaviour. The TPB model has been applied in several studies to explore the intentions to purchase EV, as shown in Chapter 1 in Table 2.

To understand more comprehensively the factors that influence the EV adoption intention and decision, psychological factors are necessary to include. Therefore, psychological factors are included in different constructs that might impact the EV adoption intention in this chapter. The decision for adopting BEVs not only depends on situational such as demographic factors as analysed in Chapter 2, but also on psychological factors as they can influence the adoption decision directly. In Spain, the fully BEV is still in its infancy although an increase has been noted the last two years, and therefore it is appropriate to measure adoption intention instead of the actual adoption, in line with the TPB model. Furthermore, to overcome the lack of empirical evidence regarding consumers' purchase intention for EV into the market of Spain, where the adoption/purchase of BEVs is still not on levels as Northern European countries, the impact of the variables "driving experience", "gender" and "education" are analysed and introduced in the model with a newly created variable "profile". This provides a noticeable research potential for the underlying study to fill the knowledge gap in existing literature.

In the following Table 14, 24 research studies with their (extended) TPB constructs are listed. The overview helps to understand the different constructs that are used in literature and gives a first glimpse of the results of other authors. Additionally, the papers helped to define the present research study with its SEM approach. In Figure 20 some theoretical TPB models from other scholars are listed to provide a better comparison with the present research model.

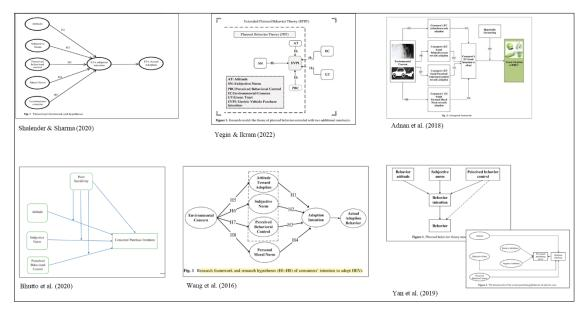
## Table 14: Literature Review Research Studies and their constructs (Chapter 3)

Study's Authors	Year	Context	Veh. Type	Sample	Constructs TPB Traditional	Extended or Modified	Impact/ Results
Yegin & Ikram	2022	Turkey	EVs	626	Subjective Norm (SN), Attitude (AT), Perceived behavioral control (PBC)	Environmental Concern (EC) and Green Trust (GT)	Att, PBC, EC and GT: positively correlated with EV purchase intentions (+). Direct impact of EC. SN: negative effect (-)
Shalender & Sharma	2020	India	EVs	326	Attitude, subjective norm, perceived behavioural control	Moral norm, Environmental concern	Att, SN, PBC, MN and EC: positive relation with AI (+). Direct impact of EC.
Bhutto et al.	2020	Pakistan	HVs	266	Attitude, Subjective Norm, and Perceived Behavioral Control	Price Sensitivity (PS)	Att, SN, PBC and PS: direct positive impact on AI (+) PS as moderator: no statistical significance
Dong et al.	2020	China	BEVs	1.021	Subjective Norm, Perceived behavioral control	Feelings and Emotions + Norm Activation Model: Awareness of Consequences, Personal Norms, Ascription of Responsibility + Cost Factors	SN, feelings and emotions, personal norms, PBC: positive impact (+)
Liu et al.	2020	China	BEV	347	Attitudes, Subjective norm, Perceived behavioral control	Driving experience Attitudes: Charging convenience, cruising range, economic benefit, battery life, low emission, low noise	SN, PBC, Att and adoption willingness of experienced consumers are higher (+) than of unexperienced consumers. Adoption willingness (+) through direct and indirect paths.
Yan et al.	2019	China	EVs	537	Attitude, Subjective Norm, Perceived behavioral control	Positive Attributes Negative Attributes	Positive attributes: positive impact (+) negative attributes: negative impact (-)
Eneizan	2019	Jordan	EVs	250	Attitude, Subjective Norm, Perceived behavioral control	-	Att, SN, PBC: positive impact (+)
Higueras- Castillo et al.	2019	Spain	EM (Electro mobility ; electric and hybrid)	404	-	Building on the theories of perceived value and reasoned action: Attitude with antecedents: Quality, Emotional, Price, Social, Acceleration, Low noise	Emotional issues, Price, Acceleration, Low noise: positive impact on attitude (+) Quality, Social value: no statistical significance
Shankar & Kumari	2019	India	EVs	278	Attitude, Social Norms, Perceived Behavioral Control	Environmental Concern, Perceived CSR obligation	Att, SN, PBC, EC, CSR: positive impact (+) Direct impact of EC.
Simsekoglu & Nayum	2019	Norway	BEV	205	-	Perceived accident risk, Knowledge about BEVs, Instrumental attributes, environmental attributes	Environmental- economic attributes, SN, PBC: positive impact (+) being male: negative (-) Perceived acc. Risk, knowledge: no direct impact, but indirect through perceived attributes of BEVs.

Tu & Yang	2019	China	EVs	300	Attitude, Subjective Norm	Self control ability with self-efficacy, facilitating conditions, perceived behavioral control. Items for Attitude: Perceived Usefulness, Perceived ease of use, Compatibility, Personal Innovativeness. Items for Subjective Norm: Interpersonal and External Influence	Att: perceived usefulness, perceived ease of use, compatibility: positive attitude (+) SN: interpersonal influence: no significance; external influence: positive (+)
Xu et al.	2019	China	BEVs	382	Attitude, Perceived Behavioral Control, Subject Norm	Environmental Performance, Price Value, Non-Monetary Incentive Policy, Monetary Incentive Policy (MIP)	Att, PBC, SN, Environmental performance, MIP: positive (+) Direct impact of E- Performance
Mohamed et al.	2018	Canada	EVs	15.392	Attitude, Subjective Norm, Perceived Behavioural Control	Environmental Concern (impact on constructs), Personal Moral Norm	Att, PBC: strongest impact (+) EC, Att, personal MN: (+)
Haustein & Jensen	2018	Denmark and Sweden	BEV and CV (convent ional)	2.467	Perceived functional barriers (PBC), Subjective norm (SN), Attitude: symbolic Attitude: affective	Busy lifestyle (PMN), Personal Norm (PN), other control variables (a.o. Experience)	Comparing BEV users and conventional car users: BEV users perceive less functional barriers towards BEV and have more positive attitude and norms. Symbolic attitudes most important factor.
Adnan et al.	2018	Malaysia	PHEV s	403	Attitude, Subjective Norm, Perceived behavioral control	Environmental concern, Personal moral norm, Hyperbolic discounting on actual adoption	Att, SN, MN, PBC: indirect positive impact (+); constructs are significantly predetermined by EC
Zhang et al.	2018	China (Beijing)	EVs	124	Attitude, Subjective Norm, Perceived behavioral control	Policy supporting	PBC, SN: positive impact (+) Att: insignificant Policy support: positive effects on Att and SN
Du et al.	2018	China (Tianjing)	NEVs new energy vehicles	811	Attitudes, subjective norms, perceived behavioral control,	personal norms, low- carbon awareness and policy, social demography, government policy	SN, Att, personal norms, PBC: positive impact (+) government policy: (+) low-carbon awareness: (-)
Wang et al.	2017	China	EVs	324	-	Financial Incentive policy measures, Information provision policy measures, Convenience policy measures, Environmental Concern	All policy measures: (+) EC play moderating role between financial incentive and convenience policy measures
Adnan et al.	2017	Malaysia	EVs	391	Attitude, Subjective Norm, Perceived behavioral control	Personal moral norm, Environmental concern. Impact on Attitude: Interaction, Knowledgesharing, Response Vehicle owners	Dimensions of att: (+) impact on attitude EC: indirect positive impact on Att, SN, PBC and personal norm. EC and AI not directly proportional.
Degirmenci & Breitner	2017	Germany	EVs	40 intervie ws, 167 test drives	Attitude	Environmental Performance Price Value Range Confidence Control variables ( Gender, Age, Profession, Experience)	E-Performance is stronger predictor of attitude and thus AI, than price value and range confidence.

Mohamed et al.	2016	Canada	EVs	3.505	Attitude Subjective Norm Perceived Behavioural Control	Environmental Concern, Personal Moral Norm; control variables	Att, SN, PBC, personal MN: (+) impact EC: indirect (+) impact Age, employment: (+)
Wang et al.	2016	China	HEVs	433	Attitude, Subjective Norm, Perceived behavioral control	Personal moral norm Environmental concern	Att, SN, PBC, Personal MN: mediate effect of EC towards AI EC: indirect (+) impact on AI
Kaplan et al.	2016	Austria, Denmark, and Germany	ECVs	1.443	Positive attitudes, Subjective norms favorable to ECVs, Perceived operational ease of using ECVs, Perceived familiarity with ECVS	Fleet manager socio- economic characteristics, firm characteristics and industrial sector, vehicle fleet characteristics and use patterns, country context (Germany, Austria, Denmark)	Focus on Fleet: positive attitudes and subjective norms (+), familiarity (+), perceived operational ease (+)
Sang and Bekhet	2015	Malaysia	EVs	750	-	Evs Acceptance Model: Usage Intentions Performance Attributes, Social Influences, Financial Benefits, Demographic, Infrastructure Readiness, Government Intervention, Environmental Concerns	Social influences, performance attributes, financial benefits, environmental concerns, demographics, infrastructure readiness, government interventions: (+)

#### Figure 20: TPB Examples Literature Review Other Models (Chapter 3)



Note: Own work based on Literature Review

## 2.2 Determinants of (Extended) TPB

As shown in Table 14 many research studies about adopting pro-environmental products have applied and extended the Theory of Planned Behaviour with additional factors to provide a complete and bigger picture. The present study considers the three original components (attitude toward the behaviour, the subjective norm and perceived behavioural control) and includes "Moral Norm" (MN) and "Environmental Concern" (EC) as additional constructs to explain BEVs adoption intention. Whereof MN is included in the same relation as the three other traditional constructs with a direct impact towards AI, EC is included both as a direct impact on AI and as an indirect impact via the other (mediating) constructs. Additionally, the TPB is extended with a newly created (moderator) variable "profile" that includes education, gender, and experience. In the following, we explain first the concept of BEVs adoption intention, then the impact of the three original constructs (attitude toward the behaviour, the subjective norm and perceived behavioural control) on the EVs adoption intention, and finally we focus on the effect of "Moral Norm" (MN) and "Environmental Concern" (EC) on BEVs adoption intention.

## 2.2.1 <u>BEVs Adoption Intention</u>

The BEV adoption intention is the dependent variable in our study and is defined in the TPB model as the willingness to make an effort to adopt a specific behaviour (Ajzen, 1991). Therefore, in line with Ajzen (1990), the adoption intention is a direct predictor of behaviour and a result of the traditional TPB constructs ATT, PBC, and SN.

## 2.2.2 <u>Attitude</u>

The first of the "three conceptually independent determinants of intentions" (Ajzen, 1991, p.188) is attitude, defined as "the attitude toward the behaviour and refers to the degree to which a person has a favourable or unfavourable evaluation or appraisal of the behaviour in question." (p.188). Attitude reveals the negative or positive evaluation of the consumer's adoption behaviour (Wang et al., 2016), so to say the degree to which the performance of behaviour is positively or negatively valued. Fishbein and Ajzen (1975) highlighted the importance of attitude as an indispensable concept in social psychology. Haustein & Jensen (2018) explained: "Attitude is the degree to which the performance of a behavior is positively or negatively valued; subjective norm is the perceived social pressure to engage in a behavior; and perceived behavioral control refers to the perceived ability to perform a behavior." (Haustein & Jensen, 2018, p.3). In line with Fishbein and Ajzen (1975), Bhutto et al. (2020) summarized the following: "Attitude is a result of internal assessment and association process that directs the development of positive or negative intentions.". Ajzen (1991) showed that perception and attitude influence significantly the buying behaviour of individuals. A specific-attitude is considered as stronger predictor of a specific-

behaviour e.g., purchasing green products, while the general-attitude shows the generalpredisposition towards a behaviour (Ajzen and Fishbein, 1977). Therefore, a specific-attitude in a given context is considered as the attitude towards green products in ecological consumer research. Consumers have precise feelings towards eco-friendly products, thus, supporting environmental well-being (Riethmuller & Buttriss, 2008). Several other studies have validated the applicability of attitude in the TPB to analyse purchase intention towards environmental friendly products (Adnan et al., 2018; Bhutto et al., 2020; Eneizan, 2019; Haustein & Jensen, 2018; Higueras-Castillo et al., 2019; Mohamed et al., 2016, 2018; Shalender & Sharma, 2020; Wang et al., 2016, 2017; Yan et al., 2019; Zhang et al., 2018). Higueras-Castillo et al. (2019) put focus on attitudes and give evidence for its positive impact on purchase intentions, and is influenced by emotional issues, product price, vehicle acceleration, and low engine noise. Klöckner et al. (2013) analysed psychological determinants as attitudes and norms and proved that they have significant effect on the adoption of green cars. Tu & Yang (2019) included different items for attitude, such as perceived usefulness, perceived ease of use, compatibility, personal innovativeness, and showed a positive impact on the adoption of EVs when consumers believe that this technology is more beneficial on an individual level or when they perceive its use as easier and more convenient, which then impacts positively their attitude towards EVs.

Based on previous studies and taking into consideration the importance of ECs we analyse the mediating relationship of attitude between EC toward EV adoption intention in the following manner:

H1: Consumers' attitude (ATT) toward BEVs has a significant direct and positive impact on the adoption intention of BEVs.

#### 2.2.3 Subjective Norm/ Social Norm

The second predictor of the traditional TPB Model is the "subjective norm" that refers to the social pressure individuals perceive whether to perform a particular behaviour based on the acceptance of such social pressure; hence, it refers to a person's social context (Ajzen, 1991). Depending on the situation, social pressure can be more influential than one's own attitude towards the behaviour (Ajzen and Fishbein, 1980). People in society tend to comply with other's motivation to achieve recognition and acceptance. As Kalafatis et al. (1999) resumed, the "subjective norm controls that behaviour that is instigated by the desire to act as others think you should act" (p.444). Li et al. (2017a) defined societal influence as "(...) the degree of importance an individual attaches to the approval of his or her actions by others (such as family members and friends). Such actions include adopting a specific innovation or technology." (p.325). As Tu & Yang (2019) explained, there is a greater impact on the behavioural intention when the subjective norm is strongly influenced. Therefore, the social norm can be a "mental

representation" of what the consumer believes to be expected from him/herself by others. Based on previous studies, we hypothesize the following:

H2: Consumers' subjective norm (SN) has a significant direct and positive impact on the adoption intention of BEVs.

## 2.2.4 Perceived Behavioural Control

The third independent determinant of intention of the traditional TPB model is the "perceived behaviour control" (PBC) which refers to the individual's perception of difficulties and obstacles to perform a certain behaviour and is based on the individual's past experiences (Ajzen, 1991). From a psychology perspective, the perception of the behavioural control is of higher interest than the actual control (Ajzen, 1991). The TPB differs the prior TRA in this variable of "perceived behavioural control". As Ajzen (1991) explained: "The theory of planned behaviour places the construct of self-efficacy belief or perceived behavioural control within a more general framework of the relations among beliefs, attitudes, intentions, and behaviors" (p.184). The PBC is used in the TPB model directly to prognosticate behavioural achievement. It is important to consider that the PBC varies across situations and across different behaviours. The degree of the perceived behavioural control "refers to the perceived ease or difficulty of performing the behaviour and it is assumed to reflect past experience as well as anticipated impediments and obstacles" (Ajzen, 1991, p.188). Zhang et al. (2018) defined PBC as the primary factor to positively impact the EV adoption. Kalafatis et al. (1999) explained that PBC is based on so called control beliefs that "can be measured as the product of two measures: the power (p) of a factor to assist the action and perceived access to the factor (c)." (p.445).

In summary, the stronger attitude and subjective norm is impacted and the greater the behavioural control is perceived, the stronger the consumer's intention to perform a certain behaviour. In line with the literature, we hypothesize the following:

H3: Consumer's perceived behavioural control (PBC) has a significant direct and positive impact on the adoption intention of BEVs.

## 2.2.5 Moral Norm/ Integrated Personal Norm

The moral norm is defined as the fourth determinant in the extended TPB model and stands for the obligation an individual feel to perform a certain kind of action (Beck and Ajzen, 1991). Ajzen (1991) found that in certain context decision-making, individuals are influenced by their moral norm. An integrated personal norm which is defined as "moral norm" or "(integrated) personal norm" is the feeling of the moral obligation to act in a certain way. It is rooted in the personal value system of a person (Ajzen, 1991). The moral norm stems from the Norm Activation Model by Schwartz (1977). The importance of considering and extending the model by feelings of moral

responsibility or moral norms in the TPB explanatory power has already been highlighted by Beck and Ajzen (1991). Achtnicht (2012) showed with a German sample the willingness of paying a substantial amount of money to adopt green vehicles to satisfy the own moral norm and responsibility. Wang et al. (2016) extended the TPB by personal moral norm to predict behavioural intention towards HEVs and highlighted that "*the main feature of personal norm is internalization*" (p.127). There are several research studies investigating the role of moral norm within the extended TPB model (Adnan et al., 2017; Du et al., 2018; Haustein & Jensen, 2018; Mohamed et al., 2016, 2018; Shalender & Sharma, 2020; Wang et al., 2016).

The difference between moral norm and subjective/ social norm is that the first concept refers to the internalized rules or values the individual has, whereas social norm refers to the external pressure the individual feel (Adnan et al., 2017; Wang et al., 2016). Therefore, in our research TPB is extended including moral norm at the same level than the three other traditional components, and we assume the following:

H4: Consumer's moral norm (MN) has a significant direct and positive impact on the adoption intention of BEVs.

## 2.2.6 Environmental Concern

In addition, the construct called "environmental concern" (EC) is introduced in the traditional TPB model as psychological factor. It is assumed that consumers who are environmentally aware are more willing to realize environmentally conscious behaviour (Bamberg, 2003). Hahnel et al. (2014) showed that activating environmental values increases the consumer's willingness to accept and pay a higher purchase price for EVs and thus, highlighted the influence of consumer's pro-environmental motives based on their own evaluations and perceptions which depends on the information availability of EVs. There are several authors (Mohamed et al., 2016, 2018; Shalender & Sharma, 2020; Shankar & Kumari, 2019; Wang et al., 2016, 2017; Yeğin & Ikram, 2022) who included EC in their TPB model to analyse its impact on EV adoption. Already in 1999, Kalafatis et al. (1999) analysed the importance of EC and showed that consumers with higher level of EC showed a higher intention to purchase environmental friendly products. Xu et al. (2019) extended the TPB by the construct "Environmental Performance" which "refers to people's awareness and their contribution towards environmental protection by purchasing and using BEVs" (p.6) and found a significant positive influence on the intention to purchase BEVs. Sang & Bekhet (2015) applied a "EVs Acceptance Model" in reference to the TPB and included also EC. The authors defined EC "as the degree to which people are aware of problems regarding the environment and support the effort to solve them or indicate the willingness to contribute personally to the solution." (p.77). Sang & Bekhet (2015) included EC with a direct relationship towards Usage Intention. Jensen et al. (2013) concluded that individuals with higher environmental concern also have a greater preference for EVs, and consequently EC has a positive effect on the preference for EVs. It is suggested, as Simsekoglu & Nayum (2018) stated, that environmental-economic attributes of BEVs, subjective norm and perceived behavioural control are positively related to the intention. Shankar & Kumari (2019) found that attitude, subjective norm, perceived behavioural control, environmental concern, and perceived corporate social responsibility obligation have a direct significant positive impact on the intention of adopting EVs. The positive direct impact of EC towards AI by Shankar & Kumari (2019), Shalender & Sharma (2020) and Yeğin & Ikram (2022) strengthens our following assumption, although Shankar & Kumari (2019) investigated from a EV-seller perspective based on an Indian sample. Degirmenci & Breitner (2017) included Environmental Performance with the constructs Price Value and Range Confidence towards Attitude for EVs and concluded that Environmental Performance is the strongest predictor of attitude, which in turn affects positively the AI. Nevertheless, it is important to point out that these studies included the construct EC (or environmental performance as Xu et al. (2019) did) on the same level as the other constructs, and not as a antecedent construct for other TPB elements, which differs from our present study.

Therefore, considering previous research, we investigate the direct impact of EC on the intention to adopt BEV in our study. In fact, referring to the results obtained in previous studies, our following hypothesis establishes a positive impact of environmental concern on the adoption intention of BEVs:

H5: Environmental Concern (EC) has a significant direct and positive impact on the adoption intention of BEVs.

#### 2.2.7 Indirect Impact of Environmental Concern

Bamberg (2003) supposed that "environmental concern influences specific behavior indirectly via its impact on the generation and evaluation of situation-specific beliefs in the context of the decision to acquire information about green electricity products and the local providers of these products." (p.23). Bamberg (2003) explained unequivocally that environmental concern as general attitude is not a direct but rather an important indirect determinant of a specific behaviour.

Wang et al. (2016), Mohamed et al. (2016, 2018), and Adnan et al. (2018) found an indirect effect of EC on the adoption intention, and a positive impact of EC on the TPB constructs ATT, SN, PBC, and personal MN which again influenced the adoption intention positively. Adnan et al. (2017) introduced EC as moderating variable of the relationship between consumers behavioural intention and consumers adoption to using PHEVs as a frontal factor, and concluded that the intention towards PHEVs adoption is positively and indirectly effected by EC.

Taking into consideration the previous explained importance of EC, especially as indirect impact on EVs adoption intention, the other TPB constructs can be considered as mediating variables when investigating the impact of EC on the relationship towards AI. Therefore, we suggest that EC has an indirect positive effect on the intention to adopt BEVs through consumer's attitude, subjective norm, moral norm and perceived behavioural control.

H6: Environmental Concern (EC) has an indirect positive effect on the adoption of BEVs through consumers' Attitude (ATT).

H7: Environmental Concern (EC) has an indirect positive effect on the adoption of BEVs through consumers' Subjective Norm (SN).

H8: Environmental Concern (EC) has an indirect positive effect on the adoption of BEVs through consumers' Perceived behavioural control (PBC).

H9: Environmental Concern (EC) has an indirect positive effect on the adoption of BEVs through consumers' Moral Norm (MN).

In summary, and regarding the construct of EC, our model investigates whether there is a direct impact of EC on the adoption intention; and secondly, it analyses the indirect impact of EC through the other constructs towards AI. Therefore, we are analysing the mediating effect of consumers' ATT, SN, PBC, and MN in the relationship between EC and BEVs adoption intention. Doing so, the study provides a complete investigation with focus on the direct and indirect impact of EC as important construct to include in pro-environmental research.

## 2.2.8 Moderating variables: Profile with Experience, Gender, and Education

Following our theoretical framework, a newly created variable "profile" which includes experience, gender, and education, is introduced. We selected these three variables based on their importance concluded in other research in literature. For additional information regarding these variables, please refer to Chapter 2 where an extensive literature has been conducted. In the following, some additional studies regarding the variable "experience" in relation to the TPB are listed. The purpose of including the variable "experience" is to explore the influence of an individual's previous experience on the adoption intention of BEVs. There are studies who used vehicle trials to investigate whether attitudes and preferences toward EVs change with having had previous experience. Jensen et al. (2013) analysed the impact of experience on the preference for EVs and concluded that the preferences change significantly after carrying out a real experience with an EV. Liu et al. (2020) investigated the impact on experience on the traditional TPB model and highlighted the importance of other studies analysing the impact on experience on BEV adoption. Other studies have also shown that the evaluation of BEV attributes varies with the level of experiences (Jensen et al., 2013; Schmalfuß et al., 2017). Haustein & Jensen (2018) highlighted the importance of experience to establish realistic attitudes for EV as new product.

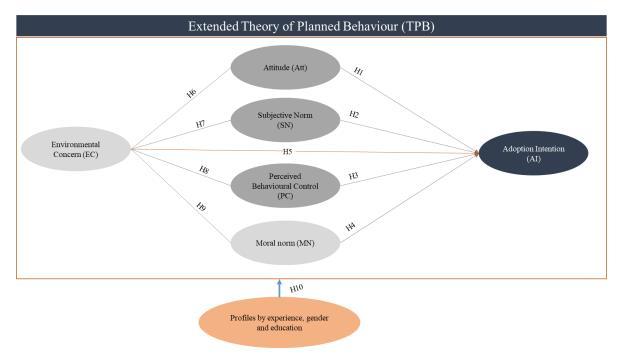
In line with Schmalfuß et al. (2017) we estimate that BEV-experienced users have a more positive subjective norm than BEV-unexperienced drivers. The term "experience" refers in this study to the direct experience of having driven a BEVs. Other studies showed that specific attitudes towards BEVs can change depending on the level of experience (Rezvani et al., 2015), and Liu et al. (2020) gave evidence that ATT, SN, PBC, and adoption willingness is higher for experienced consumers compared to inexperienced drivers. Peters & Dütschke (2014) showed that experienced BEV drivers have a higher increase in the purchase intention and willingness to pay for BEVs. Degirmenci & Breitner (2017) applied a structural equation model to analyse the impact of different constructs on ATT towards EVs, and included as control variables "experience", "age", "gender" and "profession". The authors confirmed the significant influence of "experience" on attitude, whereas demographic variables did not exert any significant influence on attitude. Schmalfuß et al. (2017) explained that "*experience should be seen as influencing background factor*" (p.63), and therefore our survey included a question regarding experience of a BEV once or on a regular basis.

In this research, the variable "profile" will be included as moderating variable by applying a multigroup structural equation model. The so-called moderator effect happens when the moderator (here "profile") changes the strength of the relationship between other constructs in the model (Hair et al., 2017). Therefore, we assume that the relationships previously established among environmental concern, attitude, subjective norm, personal norm, and perceived behavioural control on the BEVs adoption intention will be affected by the "profile" of the consumers. Hence, this study hypothesizes the following:

H10: The profile of the consumer considering experience, gender and education will moderate the relationships among EC and all constructs of the extended TPB and the intention to adopt.

Referring to the suggested hypotheses, Figure 21 summarizes the model of this research:

Figure 21: Overview Model with hypotheses (Chapter 3)



Note: Own work based on Literature Review

# 3 Research Methodology

A questionnaire survey is conducted based on the information of the extended Theory of Planned Behaviour. A two-part survey was used to collect first participants' demographic information and then the answers for the items defined in the extended TPB model. For further information about the sample and data collection, please refer to Chapter 2 in this doctoral thesis. The survey questionnaire was distributed online via the university's data set and represents the population of interest (Barcelona, Spain) without being a convenience sample set. As Hair et al. (2017) explained for empirical data collected via questionnaires, data collection issues such as missing data, suspicious response patterns, outliers and data distribution must be addressed. For the present analysis, we counted with 1.816 valid answers after eliminating missing values.

## 3.1 Constructs and Description of Variables

In order to achieve the objectives of this chapter, the following variables are important to generate the variable "profile":

Variable	Question	Definition	Descriptive
Gender	What is your gender?	0=female, 1=male	0 = 54% 1 = 46%
Edu	What is your highest level of education?	2= High school (Abitur), 3=Bachelor Degree, 4= Master Degree, 5=Doctor and above	2=18%/ 3=38%/ 4=27%/ 5=17%
PrevExp2	Have you had previous experience with electric vehicles (EVs)? Response	0= No. No experience at all./ 1= Yes	0=78%/1=22%

Table 15: Chapter 3 Variables used to generate consumer's profile

The constructs and measures for the extended TPB model were adapted from previous studies (Mohamed et al., 2016; Shalender & Sharma, 2020; Wang et al., 2016; Yan et al., 2019; Yeğin & Ikram, 2022; Zhang et al., 2018). The constructs "SN", "EC", and "AI" were measured by a 5-point Likert Scale from "strongly disagree" to "strongly agree", and the other constructs were measured with 5-point semantic differential scale items, such as "For me, adopting a BEV is ...": unfavorable - favorable, negative-positive, false – definitely true (see Table 16). EC were measured with five indicators. All constructs are reflective according to the previous research.

Table 16: SEM Variables Likert Scale (Chapter 3)

Construct	Measurement variables	Scale 5-point Likert Scale	
	I consider the adoption (purchase) of a Battery Electric Vehicle BEV as:	(unfavorable 1 – favorable 5)	
	I consider the adoption (purchase) of a Battery Electric Vehicle BEV as:	(negative 1 – positive 5)	
Attitude	I consider the adoption (purchase) of Battery Electric Vehicle BEV as:	(undesirable 1 – desirable 5)	
	It is environmental-friendly to buy Battery Electric Vehicles (BEVs):	(strongly disagree 1 to strongly agree 5)	
	I can buy a BEV if I wanted to.	false (1) to definitely true (5).	
Perceived Behavioural	The price of a BEV is important to me when I decide to adopt.		
Control	I can find where to buy a BEV if I wanted to.		
	It is mostly up to me to buy or not to buy a BEV.		
	Most people who are important to me think I should adopt a BEV when adopting a vehicle in the near future.	(strongly disagree) to 5 (strongly agree)	
	I think that many people who are important to me expect that I buy an environmentally friendly car such as a BEV.		
Subjective norm	People whose opinion I value would prefer that I adopt a BEV when adopting a vehicle in the near future.		
	While adopting a new vehicle, I consider the wishes of other people who are important to me.		
	If I buy a BEV, then most people who are important to me would also buy a BEV.		
Moral Norm	I believe it is my moral responsibility to reduce environmental pollution and greenhouse gases emissions.		
	If I buy a vehicle, I feel morally obliged to buy a BEV, regardless of what other people do.	false (1) to definitely true (5).	
	I take environment consequences into account while I adopt a vehicle.		

	I feel obliged to take the environmental consequences of vehicle use into account when making adoption choices.	
	I think we as individuals have the responsibility to protect the environment.	
	I am very concerned about the environment.	1 (strongly disagree) to 5 (strongly agree)
Environmen tal Concerns	I think the environmental issues are becoming more serious in recent years.	
	I think we should live in harmony with the environment for achieving sustainable development.	
	I take environmental consequences into account while I adopt a vehicle.	
BEVs	I am willing to adopt a BEV when adopting a vehicle in the near future.	
Intention to adopt Intention to adopt a BEV	I intend to adopt a BEV when adopting a vehicle in the near future.	1 (strongly disagree) to 5 (strongly agree
	I plan to adopt a BEV when adopting a vehicle in the near future.	

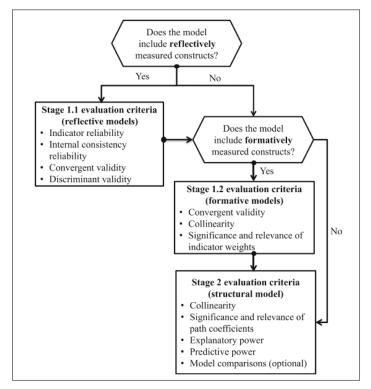
## 3.2 Analysis

#### 3.2.1 Structural Equation Model (SEM)

For the purpose of this research and to measure the different constructs, partial least squares structural equation modelling (PLS-SEM) with the SmartPLS4-tool was implemented to test the hypotheses listed. The Smart PLS tool was used as it allows to estimate and test causal relationships. In line with Shalender & Sharma (2020) partial least square method is applied as SEM technique to validate hypotheses and to investigate the overall fit of the survey data. Sarstedt et al. (2021) explained that PLS-SEM is a common method to estimate path models and the relationship of the latent variables in social sciences. Sarstedt et al. (2021) explained that PLS-SEM is often used in studies to identify key success factors for constructs as customer satisfaction, loyalty, behavioural intentions, and consumer behaviour. Yeğin & Ikram (2022) summarized that the structural equation modelling (SEM) is a preferred method especially in green energy research as it allows to include complex model situations and including (latent) variables that cannot be measured in a direct way by observable ones. The Partial Least Squares Structural Equation Modelling is recommended to predict a set of dependent variables from a large set of independent variables, so to say, it allows to reduce a complex model with many constructs and variables. As Sarstedt et al. (2021) resumed, PLS-SEM allows a causal-predictive paradigm to validate the predictive power of a model developed with theory and logic. Furthermore, we used this technique due to the non-normal distribution of most indicators (80%) considering the results of the Shapiro–Francia normality test (Chin et al., 2003). The results of the Shapiro-Francia normality test can be found in the table in Appendix 15.

For the analysis conducted in SEM-PLS, the guideline by Hair et al. (2017) was used to test the constructs' reliability and validity. Sarstedt et al. (2021) explained that PLS-SEM results can be evaluated in two stages to address first the reflective measurement model, and if applicable the formative measurement models. Figure 22 shows the different stages as defined by Sarstedt et al. (2021).

Figure 22: PLS-SEM Model evaluation (Chapter 3)

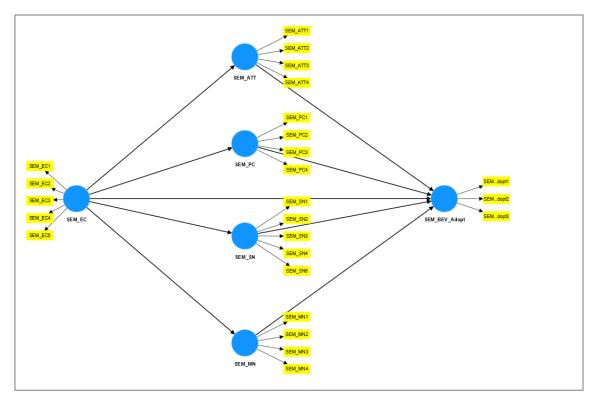


Note: Sarstedt et al. (2021)

## 3.2.2 Path Models with Latent Variables

In Figure 23 the path model for the present research study is shown. The latent variables (ATT, SN, PBC, MN, EC) are constructs that represent conceptual variables included in our theoretical model, as explained previously. These constructs are directly measured by items collected with the survey. The path model usually consists of two elements: the structural model that represents the causal-predictive relationship between the construct and its indicators (Sarstedt et al., 2021). The latent variables serve both as independent and dependent variables and are therefore called endogenous latent variables (Hair et al., 2017).

#### Figure 23: Final SEM Model with its relationships (Chapter 3)



Note: Screenshot Smart PLS4 SEM

#### 3.2.3 Common Method Bias

In line with the study by Wang et al. (2016) the present study might be affected by Common Method Bias (CMB) or Common Method Variances (CMV) as all data were collected from a single source at a single point in time. Kock et al. (2021) explained that research can be affected by CMB when both dependent and independent variables are obtained within the same survey with the same response method, which is the case for the present study. CMB is considered as threat to the integrity of the study result (Kock et al., 2021). As prevention to reduce the likelihood CMB in a research study, we took it into consideration already when creating the survey by including a short reminder about the survey's anonymity for participation as part of the introduction, and by applying different scale types (Likert Scale).

As ex post control technique, we conducted the unmeasured latent method as another technique to control for CMB (Kock et al., 2021). This technique includes adding a new, theoretically unrelated construct (marker variable), which is not used in the original theoretical model, as dependent variable. This marker variable is to review the correlations among the models' principal constructs. Any high correlation among this marker variable (SEM\_Blue) and the other principal constructs would indicate CMB. As Kock (2015) explained, an occurrence of variance inflation factors (VIFs) greater than 3,3 indicates a pathological collinearity and thus, a possible

model's contamination of CMB. When we estimated the relations among all the constructs and the new dependent latent variable, we detected a critical VIF value above the reference for item AI2 (see Table 17 1<sup>st</sup> estimation). Therefore, we deleted the item AI2 to avoid CMB problems in the model. We estimated the same model again without the item AI2 and found all VIFs lower than 3.3 (see Table 17 2<sup>nd</sup> estimation). Finally, our model can be considered free of CMB.

Outer Model	1 <sup>st</sup> Estimation VIF Original Model	2 <sup>nd</sup> Estimation VIF w/o Att2
SEM_ATT1	1,672	1,672
SEM_ATT2	2,106	2,106
SEM_ATT3	2,035	2,035
SEM_ATT4	1,264	1,264
SEM_BEV_Adopt1	2,582	2,005
SEM_BEV_Adopt2	5,900	
SEM_BEV_Adopt3	4,596	2,005
SEM_EC1	1,722	1,722
SEM_EC2	2,082	2,082
SEM_EC3	1,645	1,645
SEM_EC4	1,991	1,991
SEM_EC5	1,439	1,439
SEM_LMblue1	1,368	1,368
SEM_LMblue2	2,007	2,007
SEM_LMblue3	1,749	1,749
SEM_MN1	1,486	1,486
SEM_MN2	1,390	1,390
SEM_MN3	1,913	1,913
SEM_MN4	2,110	2,110
SEM_PBC1	1,333	1,333
SEM_PBC2	1,036	1,036
SEM_PBC3	1,199	1,199
SEM_PBC4	1,292	1,292
SEM_SN1	2,454	2,454
SEM_SN2	2,715	2,715
SEM_SN3	2,712	2,712
SEM_SN4	1,223	1,223
SEM_SN5	1,575	1,575

Table 17: CMB VIF Loadings - Original Model (Chapter 3)

As another control technique to reject possible CMB, we applied the Harman's one-factor/ single factor test in STATA. In our study, we applied this test with an exploratory factor analysis. The results of Harman's one-factor test suggested that the unrotated solution which includes all items of the measured variables are fulfilled with 32,7% of the variance (see Appendix 11). As Kock et al. (2021) clarified, CMB is present if this value is higher than 50%, and therefore we can confirm that our sample with 32,7% is not affected by CMB based on Harman's test.

#### 3.2.4 <u>Reliability and Validity Analysis</u>

Related to the Outer (measurement) model, it is necessary to evaluate the construct's reliability as well as its convergent and discriminant validity (Hair et al., 2017). This assessment allows to determine the reflective items' capability to predict the defined constructs and determines if the constructs are related but providing different information.

Referring to the model's constructs reliability, the Cronbach's Alpha is the traditional criterion of the internal consistency and "*provides an estimate of the reliability based on the intercorrelations of the observed indicator variables*" (Hair et al, 2017, p.136). It is recommended that Cronbach's alpha should be above 0,7 as a rule of thumb for the variable to explain a substantial part of each indicator's variance. Referring to the model's convergent validity, Hair et al. (2017) specified: "*Convergent Validity is the extent to which a measure correlates positively with alternative measures of the same construct.*" (p.137). The outer loadings should share a high proportion of variance and the following results show the validity of the items of each construct.

Based on the reliability and validity check, Att4, PBC2 and SN4 items had to be deleted because they did not accomplish the mentioned requirements (see Appendix 12). Att4 showed a value of 0,616, PBC2 a value of 0,430 and SN4 a value of 0,472. EC3 with an initial value of 0,694 can be considered as 0,7 when rounded up. The PBC4 load with 0,637 and thus, below 0,7, was preserved because it allowed us to maintain 3 items to measure this construct. Doing so, the construct "PBC" shows a Cronbach's Alpha yielded 0,633 (instead of 0,502 if PBC4 was deleted). PBC4 is included in the model due to its proximity to the theoretical threshold level and this is in line with what Hair et al. (2017) suggested that the composite reliability is considered acceptable in exploratory research from 0,6. In Table 18 we provide the loadings, the composite reliability (CR), and the average variance explained (AVE).

	Loads	Cronbach's alpha	Composite reliability (rho_a)	Composite reliability (rho_c)	Average variance extracted (AVE)
SEM_ATT		0,822	0,833	0,893	0,735
SEM_ATT1	0,859				
SEM_ATT2	0,860				
SEM_ATT3	0,854				
SEM_BEV_ AI		0,829	0,831	0,921	0,854
SEM_BEV_Adopt1	0,928				
SEM_BEV_Adopt3	0,920				
SEM_EC		0,830	0,861	0,877	0,589
SEM_EC1	0,761				
SEM_EC2	0,838				
SEM_EC3	0,690				
SEM_EC4	0,773				
SEM_EC5	0,766				
SEM_MN		0,799	0,804	0,869	0,626
SEM_MN1	0,760				
SEM_MN2	0,718				
SEM_MN3	0,830				

Table 18: Construct Reliability and Validity Analysis Results (Chapter 3)

SEM_MN4	0,849				
SEM_PBC	0,633	0,661	0,792	0,562	
SEM_PBC1	0,826				
SEM_PBC3	0,773				
SEM_PBC4	0,637				
SEM_SN	0,863	0,876	0,908	0,713	
SEM_SN1	0,875				
SEM_SN2	0,889				
SEM_SN3	0,890				
SEM_SN5	0,711				

Regarding discriminant validity, we examined the Heterotrait-monotrait ratio (HTMT). As Hair et al. (2017) explained "discriminant validity is the extent to which a construct is truly distinct from other constructs by empirical standards" (p.139). A model suggests lack of discriminant validity if an HTMT value is above 0,90 or above 0,85 when the constructs in the path model are conceptually distinct. As Table 19 shows, all constructs in our model exhibit discriminant validity based on the HTMT method.

Table 19: Discriminant validity: Heterotrait-monotrait ratio (HTMT) Matrix (Chapter 3)

	SEM_ATT	SEM_BEV_Adopt	SEM_EC	SEM_MN	SEM_PBC	SEM_SN
SEM_ATT						
SEM_BEV_Adopt	0,718					
SEM_EC	0,381	0,400				
SEM_MN	0,516	0,613	0,842			
SEM_PBC	0,149	0,228	0,118	0,155		
SEM_SN	0,416	0,554	0,206	0,477	0,220	

Additionally, the Fornell-Larcker criterion can be applied to assess a model's discriminant validity (Hair et al., 2017). This approach checks if the square root of the AVE values is greater than its highest correlation with any other construct. This is based on the idea that the construct shares more variances with its associated items than with other constructs. In the present model, this additional test of discriminant validity is successfully fulfilled, as Table 20 confirms.

Table 20: Fornell-Larcker criterion (Chapter 3)

	SEM_ATT	SEM_BEV_Adopt	SEM_EC	SEM_MN	SEM_PBC	SEM_SN
SEM_ATT	0,857					
SEM_BEV_Adopt	0,602	0,924				
SEM_EC	0,327	0,360	0,767			
SEM_MN	0,417	0,495	0,729	0,791		
SEM_PBC	0,117	0,178	0,095	0,121	0,750	
SEM_SN	0,356	0,469	0,204	0,392	0,174	0,844

#### 3.2.5 <u>Structural Model (Path Coefficients)</u>

As Hair et al. (2017) explained, it is essential to analyse the path coefficients (structural model relationships) to test the model's hypotheses among the constructs. First to mention is that the five constructs ATT, PBC, SN, MN, and EC explain 48% of the variance of the endogenous construct AI ( $R^2 = 0,481$ ;  $R^2$  adjusted = 0,479). As for the goodness-of-fit of the model, the Chi-square shows 4.547,253 in the saturated model, and 4.503,210 in the estimated model.

Regarding the estimated coefficients among the constructs, we used a bootstrapping estimation method. Bootstrapping replaces a large number of samples which are taken from the original sample (Hair et al., 2017). PLS-SEM requires bootstrap procedure to validate the coefficients significance level (Hair et al., 2017). The bootstrapping estimated path coefficients show standardized values between -/+ 1, and the closer to +1, the stronger the relationship. SmartPLS4 reports p-values (probability values) that equal the probability of achieving an empirical t-value under the condition that the null hypothesis is being supported (see Table 21). In addition to examining the sizes of the path coefficient, it is necessary to determine the statistical significance level (Hair et al., 2017). It is important to check the coefficient estimates' standard error for final determination which is obtained by means of bootstrapping.

Table 21: Bootstrapping Path Coefficient Matrix (Chapter 3)

#### Mean, STDEV, T values, p values

	Original sample (O)	Sample mean (M)	Standard deviation (STDEV)	T statistics ( O/STDEV )	P values
SEM_ATT -> SEM_BEV_Adopt	0,422	0,423	0,021	20,360	0,000
SEM_EC -> SEM_ATT	0,327	0,327	0,024	13,548	0,000
SEM_EC -> SEM_BEV_Adopt	0,015	0,015	0,025	0,609	0,543
SEM_EC -> SEM_MN	0,729	0,729	0,011	65,172	0,000
SEM_EC -> SEM_PBC	0,095	0,097	0,027	3,476	0,001
SEM_EC -> SEM_SN	0,204	0,205	0,023	8,874	0,000
SEM_MN -> SEM_BEV_Adopt	0,214	0,214	0,029	7,479	0,000
SEM_PBC -> SEM_BEV_Adopt	0,063	0,064	0,020	3,121	0,002
SEM_SN -> SEM_BEV_Adopt	0,221	0,220	0,020	11,004	0,000

The bootstrapping results indicate that path coefficients for the following relations  $ATT \rightarrow AI$ , PBC $\rightarrow AI$ , SN $\rightarrow AI$  and MN $\rightarrow AI$  are statistically significant; therefore, H1, H2, H3, and H4 are not rejected. However, the path relation of EC  $\rightarrow AI$  is not significant. Therefore, H5 is rejected due to missing statistical significance level, so to say there is no proof of having a direct relationship of EC towards the BEV Adoption Intention.

#### 3.2.6 Indirect effects SEM (Inner Model)

Referring to the results of the indirect effect of the SEM, the estimated coefficients for the following relationships (EC $\rightarrow$ ATT, EC $\rightarrow$ MN, EC $\rightarrow$ PBC and EC $\rightarrow$ SN) are significantly different than 0. Furthermore, when we analysed the specific indirect effects of EC on AI, the results indicate that all relationships are statistically significant (see Table 22).

Table 22: Indirect Effects SEM (Chapter 3)

Mean, STDEV, T values, p values

	Original sample (O)	Sample mean (M)	Standard deviation (STDEV)	T statistics ( O/STDEV )	P values
SEM_EC -> SEM_SN -> SEM_BEV_Adopt	0,045	0,045	0,007	6,843	0,000
SEM_EC -> SEM_ATT -> SEM_BEV_Adopt	0,138	0,138	0,012	11,418	0,000
SEM_EC -> SEM_PBC -> SEM_BEV_Adopt	0,006	0,006	0,003	2,305	0,021
SEM_EC -> SEM_MN -> SEM_BEV_Adopt	0,156	0,156	0,021	7,283	0,000

#### 3.2.7 Multigroup

As previously hypothesized, experience, education and gender will moderate the relations established among the first order constructs in the model through the new variable "profile". In the following the multi correspondence analysis (MCA) approach is explained with the objective of generating the variable profile. Once created, this new variable will be considered a moderator variable and multigroup analysis will be implemented to test H10.

#### 3.2.7.1 Profile

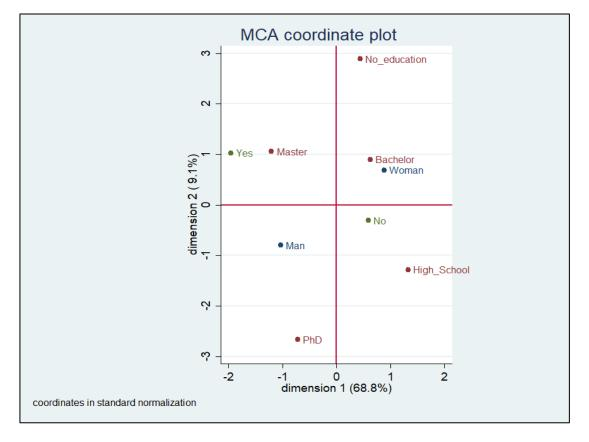
In Figure 24, the different dimensions created are visually shown. On the right hand-side d>0 there are rather consumers being female with no or less education (No, High-School, Bachelor) and without previous experience for BEVs, whereas on the left hand-side d<0 the group is formed by man with higher education level of Master and PhD and previous BEV experience. Table 23 informs about the relative frequencies of both profiles in the data.

tab_profile		

Table 23: Variable "Profile" (Chapter 3)

profile	Freq.	Percent	Cum.
1: Profile_Man, with experience, higher education	1,124	61.83	61.83
2: Profile_Woman, no experience, less education	694	38.17	100.00
Total	1,818	100.00	

#### Figure 24: MCA Coordinate plot (Chapter 3)

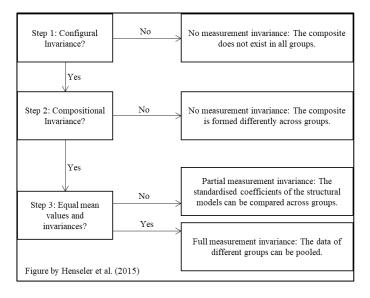


Note: Screenshot Stata MCA

#### 3.2.7.2 Results MICOM

The measurement invariance of composite models (MICOM) procedure is a series of statistical tests that allows to validate that the composite scores do not significantly differ across groups. The MICOM procedure identifies no, partial, or full measurement invariance, and when analysing research data with a SEM model the group comparison can mislead if the variances of their measures are not established (Henseler et al., 2016). MICOM includes three steps: (1) configural invariance (i.e., equal parameterization and way of estimation), (2) compositional invariance (i.e., equal indicator weights), and (3) equality of composite mean values and variances (Hair et al., 2017). The three steps are hierarchically interrelated (see Figure 25), whereas step 3 does not necessarily to be confirmed and thus, defines if a model fulfils partial or full measurement invariances. Therefore, the validity of the MICOM analysis can conclude partial or full measurement invariances of the research model (Henseler et al., 2016).

Figure 25: MICOM Approach (Chapter 3)



Note: Henseler et al. (2016)

As explained in the following, the data set allowed partial measurement invariance of the MICOM procedure statistically fulfilled (see Table 24). The results satisfied the requirements of configural invariances (Step 1) and compositional invariances (Step 2). In step 3, our model showed that the composite's mean values are unequal across groups which lead to the partial measurement invariance. Based on this result, we can continue with the multigroup analysis by comparing the standardized coefficients of the model, however we cannot pool the data. Henseler et al. (2016) explained that permutation tests are non-parametric and allow to statistically test for compositional invariance.

Table 24: Results MICOM (Chapter 3)

	Original correlation	Correlation permutation mean	5.0%	Permutation p value
SEM_ATT	1,000	1,000	0,999	0,272
SEM_BEV_Adopt	1,000	1,000	1,000	0,584
SEM_EC	0,999	0,999	0,999	0,364
SEM_MN	1,000	1,000	0,999	0,983
SEM_PBC	0,992	0,982	0,941	0,601
SEM_SN	1,000	1,000	0,999	0,660

#### 3.2.7.3 Permutation Multigroup Analysis

In the following Table 25, we can find the results of the permutation multigroup analysis and its path coefficients. Our data set showed that there are no significant differences in the estimated coefficient among the constructs of the model in the different groups created. Therefore, the effect of the constructs towards AI can be considered the same independently of being male with experience and higher education or being female, without experience with less education; in other words, profile does not moderate the established relationships.

#### 

		Original					
	Original (Profile_Man,	(Profile_Woman, no		Permutation			
	with experience, higher	experience, less	Original	mean			Permutation
	education)	education)	difference	difference	2.5%	97.5%	p value
SEM_ATT ->							
SEM_BEV_Adopt	0,458	0,402	0,056	-0,001	-0,085	0,082	0,188
SEM_EC -> SEM_ATT	0,344	0,316	0,028	0,001	-0,098	0,106	0,575
SEM_EC -> SEM_BEV_Adopt	0,041	0,002	0,039	0,003	-0,100	0,110	0,458
SEM_EC -> SEM_MN	0,733	0,726	0,007	-0,001	-0,047	0,043	0,793
SEM_EC -> SEM_PBC	0,115	0,087	0,028	0,002	-0,114	0,117	0,662
SEM_EC -> SEM_SN	0,214	0,197	0,017	-0,002	-0,088	0,087	0,721
SEM_MN -> SEM_BEV_Adopt	0,184	0,232	-0,047	-0,004	-0,118	0,108	0,417
SEM_PBC ->							
SEM_BEV_Adopt	0,030	0,067	-0,037	0,000	-0,078	0,082	0,361
SEM_SN -> SEM_BEV_Adopt	0,217	0,217	0,000	0,002	-0,085	0,079	0,987

#### 3.2.7.4 Bootstrapping Multigroup Analysis

When applying Bootstrapping Multigroup Analysis, the following results as in Table 26 are obtained. Again, there are no significant differences in the estimated coefficients among the constructs of the model in the different groups created. Therefore, the effect of the constructs towards AI can be considered the same independently of being male or female, having higher or less education and having had or not experience.

	Difference (Profile_Man, with experience, higher education - Profile_Woman, no experience, less education)	l-tailed (Profile_Man, with experience, higher education vs Profile_Woman, no experience, less education) p value	2-tailed (Profile_Man, with experience, higher education vs Profile_Woman, no experience, less education) p value
SEM_ATT ->			
SEM_BEV_Adopt	0,056	0,095	0,190
SEM_EC -> SEM_ATT	0,028	0,286	0,572
SEM_EC ->			
SEM_BEV_Adopt	0,039	0,221	0,443
SEM_EC -> SEM_MN	0,007	0,379	0,758
SEM_EC -> SEM_PBC	0,028	0,322	0,645
SEM_EC -> SEM_SN	0,017	0,357	0,715
SEM_MN ->			
SEM_BEV_Adopt	-0,047	0,790	0,420
SEM_PBC -> SEM_BEV_Adopt	-0,037	0,821	0,357
SEM_SN -> SEM_BEV_Adopt	0,000	0,504	0,992

 Table 26: Bootstrapping Multigroup Analysis – 1 (Chapter 3)
 1

When analysing the p-value of the path coefficients of the Bootstrapping Multigroup Analysis, the following table is yielded (Table 27). We want to point out that the effect of PBC  $\rightarrow$  AI is not significant in the case of the group of experienced man (estimated coefficient is 0,030, p value = 0,306) while in the group of non-experienced women the effect of PBC on AI is significantly different than 0 (the coefficient is 0,067 with a p-value of 0,014).

	Original (Profile_M an, with experience, higher education)	Original (Profile_W oman, no experience, less education)	Mean (Profile_M an, with experience, higher education)	Mean (Profile_W oman, no experience, less education)	STDEV (Profile_M an, with experience, higher education)	STDEV (Profile_W oman, no experience, less education)	t value (Profile_M an, with experience, higher education)	t value (Profile_W oman, no experience, less education)	p value (Profile_M an, with experience, higher education)	p value (Profile_W oman, no experience, less education)
SEM_ATT ->										
SEM_BEV_Adopt	0,458	0,402	0,459	0,402	0,034	0,026	13,602	15,168	0,000	0,000
SEM_EC -> SEM_ATT	0,344	0,316	0,344	0,316	0,040	0,031	8,693	10,312	0,000	0,000
SEM_EC ->										
SEM_BEV_Adopt	0,041	0,002	0,039	0,002	0,038	0,034	1,088	0,065	0,277	0,948
SEM_EC -> SEM_MN	0,733	0,726	0,733	0,726	0,020	0,013	36,076	55,616	0,000	0,000
SEM_EC -> SEM_PBC	0,115	0,087	0,120	0,092	0,047	0,037	2,438	2,383	0,015	0,017
SEM_EC -> SEM_SN	0,214	0,197	0,214	0,198	0,036	0,030	5,969	6,603	0,000	0,000
SEM MN ->	- /		- /	.,		.,	- /	- /	.,	
SEM_BEV_Adopt	0,184	0,232	0,184	0,232	0,046	0,037	4,019	6,284	0,000	0,000
SEM_PBC -> SEM_BEV_Adopt	0,030	0,067	0,032	0,069	0,030	0,027	1,025	2,465	0,306	0,014
SEM_SN -> SEM_BEV_Adopt	0,217	0,217	0,217	0,217	0,033	0,027	6,657	8,051	0,000	0,000

#### Table 27: Bootstrapping Multigroup Results – 2 (Chapter 3)

In summary, all previous statistical results give insight into the data's reliability and the impacts the different constructs and variable have on the adoption intention.

### 4 Hypotheses: Results SEM Analysis

This section focuses on the path analysis results of the research model in reference to the established hypotheses. In order to test our hypotheses on the research model, the SEM was applied, which is often used for green energy research. The diagram for the SEM and its bootstrapping method showed the degrees of relationship between the EV adoption intention and each of the constructs included.

Table 28 summarizes the results of all hypotheses that were tested in this model. As conclusion, all hypotheses except H5 (EC has a direct and positive significant impact on the adoption intention of BEVs) and H10 (The profile of the consumer considering experience, gender and education will moderate the relationships among EC and all constructs of the extended TPB and the intention to adopt.) were accepted based on their significant p-values. The different constructs (ATT, SN, PBC, MN) had a positive direct impact on the adoption intention of BEVs, and consequently H1-H4 can be confirmed. Based on the results of the indirect relations of EC, we can confirm that the constructs served as mediating variables for EC with a positive impact of the indirect effect of EC on AI, and consequently H6-H9 can be accepted. The path coefficients from consumers' environmental concern to attitude, subjective norm, perceived behavioural control and personal moral norm were all statistically significant and in the expected (positive) directions. However, regarding H5 there was no direct impact of EC on AI found, nor is there statical difference between the different profile groups that we have created, so to say, the relationship of the different constructs towards adoption intention is not influenced by being male or female, having less or more education and having had or not previous BEV experience.

#### Table 28: Results Hypotheses (Chapter 3)

	Hypotheses	Roads	Original sample (O) ß (Path Coefficient)	Sample mean (M)	Standard Deviation	p values	Conclusion (the theoretical hypothesis is)
H1	Consumers' attitude (ATT) toward BEVs has a significant direct and positive impact on the adoption intention of BEVs.	ATT> AI	0,422	0,423	0,021	0,000	Accepted
H2	Consumers' subjective norm (SN) has a significant direct and positive impact on the adoption intention of BEVs.	SN> AI	0,221	0,220	0,020	0,000	Accepted
H3	Consumer's perceived behavioural control (PBC) has a significant direct and positive impact on the adoption intention of BEVs.	PBC> AI	0,063	0,064	0,020	0,002	Accepted
H4	Consumer's moral norm (MN) has a significant direct and positive impact on the adoption intention of BEVs.	MN> AI	0,214	0,214	0,029	0,000	Accepted
Н5	Environmental Concern (EC) has a significant direct and positive impact on the adoption intention of BEVs.	EC> AI	0,015	0,015	0,025	0,543	Rejected
H6	Environmental Concern (EC) has an indirect positive effect on the adoption of BEVs through consumers' Attitude (ATT).	EC> ATT	0,327	0,327	0,024	0,000	Accepted
H7	Environmental Concern (EC) has an indirect positive effect on the adoption of BEVs through consumers' Subjective Norm (SN).	EC> SN	0,204	0,205	0,023	0,000	Accepted
H8	Environmental Concern (EC) has an indirect positive effect on the adoption of BEVs through consumers' Perceived behavioural control (PBC).	EC> PBC	0,095	0,097	0,027	0,001	Accepted
Н9	Environmental Concern (EC) has an indirect positive effect on the adoption of BEVs through consumers' Moral Norm (MN).	EC> MN	0,729	0,729	0,011	0,000	Accepted
H10	The profile of the consumer considering experience, gender and education will moderate the relationships among EC and all constructs of the extended TPB and the intention to adopt.	Profile> All constructs				>0,05	Rejected

# 5 Discussion

The purpose of this paper was to investigate the factors influencing in the adoption of BEVs in the Spanish market based on behavioural constructs within the TPB. The traditional TPB suggested that consumers' behaviour (in our case, adoption intention of BEVs) is influenced by ATT, SN, and PBC. The TPB model was extended by the constructs of EC and MN, while including an additional dimension of consumer groups based on education, gender, and experience.

To the best of the author's knowledge, there is no TPB model explicitly applied on a Spanish sample. Spain as Southern European Country still count for less BEVs adoption than other Northern European countries and it is therefore of interest to shed light on the possible BEVs consumers. Referring to the model's validity and reliability analysis, the results of Cronbach's alpha and CFA findings confirmed that the SEM model can be used to investigate on consumer's adoption intention for BEVs based on our Spanish sample.

H1 suggested that consumer's attitude towards BEVs is positively related to the AI of BEVs. This assumption can be accepted with a confidence level of 99% based on its p-value of 0,000 and with our second highest path coefficient of 0,422, meaning that consumers' own attitude towards BEVs do play a significant role when purchasing BEVs. This is in line with the study by Thøgersen & Ebsen (2019) who highlighted the importance of creating more favourable value perceptions to improve the attitude towards the adoption of electric vehicles. This result should be taken into consideration for further promoting the positive benefits consumers receive by adopting a BEV. It is important that consumers create a positive attitude towards this new technology of vehicles. Mohamed et al. (2018) found attitude together with PBC as the strongest factor influencing consumers on the AI for EVs.

H2 stated that consumer's social norm is also positively related to the adoption intention of BEVs. This relationship can be accepted with a confidence level of 99% and a path-coefficient of 0,221. The social pressure plays an important role and reflects its impact on this result of H2. Moon (2020) showed subjective norm to have the strongest impact on the adoption intention of EVs and highlight the "need to activate social networks for sharing information and knowledge of EVs among society, and it is necessary to have a strategy to reduce misunderstanding and dually increase knowledge of EVs by transmitting relevant information using interpersonal media" (p. 98). The adoption of BEVs appears to depend significantly on social norm based on this Spanish sample. Du et al. (2018) found SN with the strongest influence on the intention to purchase New Energy Vehicles.

H3 suggested that the consumers' perceived behavioural control is positively related to the intention to adopt BEV, which can be confirmed on a 98% confidence level with a p-value of

0,002 and a path-coefficient of 0,063. Based on this result, in our study, it was found that PBC has the lowest direct impact on the AI of BEVs, which contrasts with Wang et al. (2016) who defined this construct with the second strongest impact on AI. Xu et al. (2019) found PBC to be the most important factor to influence the willingness to purchase a BEV, which is also in line with Zhang et al. (2018) who found PBC the primary factor on positive EV acceptance. Nevertheless, the positive coefficient sign of PBC in our study confirmed that consumers' intention to adopt BEVs increases if consumers perceive BEVs to be accessible. In order to increase the perception of BEVs, it is essential to analyse consumers' perceived ease and the obstacles they perceive to face when adopting BEVs. In addition, the context's infrastructure readiness is also an important factor to consider.

Ultimately, as for the direct impacts tested in this present research model, H4 can also be accepted. H4 claimed that consumer's moral norm is positively related to the adoption intention of BEVs. In our model, moral and social norm showed almost the same impact strength with a path coefficient of 0,214 and 0,221 respectively. When considering the purchase decision of a BEV, consumers seem to rely significantly on their own moral norm to adopt or not a BEV. The positive effect of moral norm is aligned with other previous studies (Adnan et al., 2017, 2018; Du et al., 2018; Mohamed et al., 2016, 2018; Shalender & Sharma, 2020; Wang et al., 2016).

H5 analysed the direct impact of EC towards the adoption intention of BEV. As previously explained, EC has an important impact for the adoption of green products. Therefore, we included the EC construct both with a direct and indirect relation towards AI. As for H5, we suggested that EC have a direct positive impact on the adoption intention of BEVs. However, this assumption cannot be validated based on an insignificant p-value of 0,545 and hence, need to be rejected. This result is in line with Mohamed et al. (2016) and Wang et al. (2016) who did not find a direct statistical significance level of EC towards AI. However, the authors confirmed an indirect impact of EC towards AI via the mediating constructs ATT, SN, PBC, MN. Mohamed et al. (2018) examined the direct effect of EC towards AI which resulted in a nonsignificant p-value. Sang & Bekhet (2015) found a direct positive relationship of EC towards Usage Intention, which is in line with Shankar & Kumari (2019) who found a positive direct relationship of EC towards AI, from an EV-seller perspective based on an Indian sample. Bamberg (2003) already explained that EC cannot have a direct impact on the adoption and therefore, our results support Bamberg's (2003) suggestion, and this finding should be taken into consideration for future research.

H5-H9 reflected the indirect effects of EC toward AI via the previously introduced constructs that served as mediating variables. For H5-H9 the following can be concluded: The constructs ATT, SN, PBC and MN all showed a positive p-value and hence, do play a positive mediating role of EC towards AI of BEV. The indirect, significant effect of EC towards AI via the mediating constructs confirmed previous studies who also analysed the indirect impact of EC (Adnan et al.,

2017, 2018; Mohamed et al., 2016, 2018; Wang et al., 2016). The path coefficient of SN and PBC in our model are 0,204 and 0,095 respectively (see Table 28). The relationships of EC  $\rightarrow$  ATT  $\rightarrow$ AI, EC  $\rightarrow$  SN  $\rightarrow$  AI, and EC  $\rightarrow$  MN  $\rightarrow$  AI can be accepted with a significant p-value of 0,000, and the relationship of EC  $\rightarrow$  PBC  $\rightarrow$  AI with a p-value of 0,001. Especially the strong impact of the path coefficients of EC towards MN (0,729) and of EC towards ATT (0, 327) must be taken into consideration. Mohamed et al. (2018) found EC with the highest impact on personal moral norm, compared to ATT, SN, PBC, which is in line with our results. The result of MN showed again the importance and the power of influence moral beliefs can exert towards BEV adoption intention.

Regarding H10, there is no statistical difference between the groups which was analysed with the multigroup analysis. Therefore, H10 is to be rejected. Considering the impact of the constructs per group, we see in Table 27 that PBC is not statistically significant for the groups of being male. All other constructs exert the same impact for both groups.

In summary, among all constructs with a direct impact toward AI, the impact of attitude (ATT) towards adoption intention (AI) is the strongest with a path coefficient of 0,422. This is in line with the study by Mohamed et al. (2018) who found attitude and perceived behavioural control to have the strongest effect on AI. Moreover, the five constructs in our model explained 48% of the variance of the endogenous constructs AI ( $R^2 = 0,480$ ). Among the indirect impacts, the strongest one carries out MN as mediating variable of EC towards the Adoption Intention of BEVs. Therefore, it is important to highlight the impact consumer's moral norm and beliefs have on BEVs adoption intention. Referring to the created control variable "profile" that includes experience, gender, and education level, we could conclude that there is no significant difference between the two different groups created (Profile Man with experience and higher education; and Profile Women without experience and less education).

In conclusion, the validated factors of the constructs ATT, SN, PBC, MN, EC provide a good reliability for prediction EV adoption intention. The findings of the relationships between the constructs towards adoption intention helped to validate our hypotheses and were largely consistent with current literature.

Taking into consideration the importance of reducing GHG emission especially for the transport sector, BEVs are considered as promising solution. BEVs are recognized a novel technology with high potential to provide environmental benefits.

# 6 Conclusions

In this research, we applied the TPB which is a valid theory to explain consumer behavioural intentions to adopt EVs. The original TPB was extended by moral norm and environmental concerns to conduct a comprehensive analysis of consumer's intention to adopt EV. Environmental concern was investigated both as a direct and indirect impact towards AI. Additionally, the variable experience was included in a newly created consumer dimensions formed by gender, education, and experience. PLS structural equation analysis was applied to analyse the data with 1.816 participants and to test the research model. The results of this research confirmed the appropriateness of the extended TPB.

Based on the validity check, some items were incompatible with the model's requirement and were deleted (Att4, PBC2, SN4, AI2). The invalidity of item AI2 which belonged to the construct "adoption intention" was detected when doing the collinearity statistics (VIF) as part of CMB in the beginning. AI2 had to be deleted to fulfil CMBs requirements but did not impact on the rest of model's analysis.

In this research, the focus was on consumers' intention to adopt BEVs, which are accepted as possible mean to reduce the CO2 carbon footprint and therefore regarded as promising solution in the transport sector. In summary, the present research creates valuable contribution to the literature which are listed as research highlights in the following:

- 1) Applying the extended TPB on a Spanish sample
- 2) Focus on BEVs which are considered as cleaner and technological more different than other EV such as PHEV or HEV
- 3) Focus on experience
- 4) Primary data set with 1.816 responses

In conclusion, the results of this research should help future studies to focus further on consumer behaviour on real BEV adoption.

#### 6.1 **Practical Implications**

With this study, we gave evidence of the impact of consumer's attitude, social norm, perceived behavioural control, moral norm, and environmental concerns. According to the results, all constructs exerted a positive impact on the adoption intention of BEVs. The results help governments and industry to better define campaigns towards fully BEVs in order to increase their awareness and to promote environmental benefits. It is important that the perceived risk linked with BEVs will be reduced by focussing on the benefits these vehicles bring. In this context, consumers' environmental concerns with its positive impact towards the actual adoption need to be taken into consideration. If consumers have a higher level of environmental concerns,

it positively impacts on the defined constructs such as consumers' attitude, perceived behavioural control, social and moral norm. In the present model, especially attitude and moral norm exerted a stronger influence on consumers AI for BEVs. Governments should try to strengthen one's moral responsibility to protect the environment and the planet we all live in. Therefore, politicians and marketers should support the positive image and information availability of BEVs within society. This could be achieved for example with more vehicle shows, demonstration test drives, and marketing campaigns.

#### 6.2 Limitations & Future Research

There are some limitations of this study and suggestions for future research that need to be pointed out. Above all, the present study takes into consideration the adoption intention and not real adoption. However, in line with the TPB by Ajzen (1991) the adoption intention can be considered as immediate determinant for actual behaviour and thus, the results of this study are valid. Nevertheless, future research could enrich this empirical evidence by focussing on real adoption of BEVs, which besides will be easier in the future once consumer adopt BEVs on a more scalable level. As previously explained, the construct "ATT" exerted the strongest direct impact (0,422 path coefficient) on the adoption intention of BEVs. Therefore, future research should focus on the importance and the power of influence of consumers' attitudes towards specific behaviours in pro-environmental research. Additionally, future research in behavioural attitudes of consumers could closer analyse the impacts of feelings and emotions. Dong et al. (2020) extended the TPB model with the norm activation model and included "feelings and emotions" as constructs that affect purchase intentions for EVs. Zhou & Thøgersen (2013) included values and the Schwartz values system in their TPB model to understand environmental behaviour. There is not much empirical research that include personal values on consumer-decision making, and therefore future research could enrich present literature with a focus on such values. When analysing consumer behaviour, it is important to consider that consumers are not homogenous. Additionally, it would be of interest to realise a cross-country study to highlight the differences between cultural perceptions. The present study focused on a Spanish sample to enhance literature with this cultural collective; however, future study should analyse deeper the cultural differences between different contexts. Current rising environmental concerns with intents to lower drastically CO2 emission highlight the importance of doing research in this area. Therefore, future study should also focus on BEVs as the most innovative technology of vehicles compared to PHEV o normal hybrid vehicles. Ultimately, future study should analyse the impact the influence of purchase price (see Bhutto et al., 2020) and (governmental) subsidies for BEVs (see Wang et al., 2017; Xu et al., 2019; Zhang et al., 2018).

# **IV)** General Conclusions of Dissertation

# Conclusions

In this chapter, the final conclusions of the complete dissertation

(Chapter 1-3) are summarized.

# 7 Summary and Contributions

This dissertation contemplates three main chapters focussing on consumer behaviour for the adoption of EVs based on theoretical and empirical evidence. In Chapter 1 of the Doctoral thesis, different theoretical approaches and frameworks examining consumer behaviour, purchase intention or/and actual adoption for EVs are analysed within a systematic literature review. The paper reviewed in total 49 publications according to the explained process selection. The number of articles dealing with EVs consumers adoption in literature has considerably increased from 2018 on. Selected studies, mainly executed in China, America, or European Nordic countries, give a profound understanding and proposal for different theories that can be applied for consumer behaviour in pro-environmental research. Importantly and in line with several of the analysed studies, consumer perceptions significantly impact their behaviour and consequently their acceptance towards EVs. The objective of Chapter 1 was a systematic literature review of different theories applied for the purchase intention and adoption of EVs. Consumer behaviour has been analysed with different theoretical frameworks. There are various theories available for investigating consumers behaviour and their adoption of EVs, however the main approaches focus on the Theory of Planned Behaviour, established by Ajzen (1991). Several authors have extended this theory with new constructs to comply with their research scope, and the results verified the relevance of the (extended) TPB, demonstrating that it has a good explanatory power to predict consumers' intention to adopt EVs. Although there are limitations of this theory, it is recommended for studies with a focus on pro-environmental (new) products. Based on the extensive systematic literature review, existing gaps in the literature were identified and the TPB was identified as the framework to apply for Chapter 3. The research conducted in Chapter 1 with its knowledge sharing should also help future researchers to focus directly on an adequate theory that meets their own research objectives. The conceptual frameworks and research methodologies of the reviewed studies should serve as a foundation. In general, all studies reviewed in Chapter 1 share the opinion that there is a strong concern for the environment and a strong believe that a different behaviour is required from consumers, politicians, and industries to solve the environmental problems we are facing. However, many studies prevail that consumers are rather looking for image and reputational reasons than truly caring for the environment when adopting EVs. It is also important to understand the different typologies of EVs, as a pure BEV will certainly elicit a different purchase behaviour than, for example, mild hybrid vehicles, which is technically less different from a consumer point of view.

Chapter 2 presents in a very complete and systematic way the impact of different research areas on consumer behaviour for EV adoption, that are often separately investigated in present literature. It includes 1) the sociodemographic variables of consumers and the impact of experience, 2) car attributes that might influence the probability of purchasing an EV and 3) General Conclusions

Kathrin Monika Buhmann

environmental settings such as governmental support schemes and infrastructure development on the preference for EV, additional to the findings of how consumer preferences would change if purchase prices were the same for both BEV and ICE vehicles. In order to meet the research objectives, the chapter analysed the hypotheses with two models and two different dependent variables. The second approach worked under the hypothetical case that all cars cost the same and gives valuable information of consumers opting for EVs if they had the same price as ICEVs. In doing so, the study is one of the first to investigate consumer's behaviour and purchase adoption regarding EVs with three aspects (sociodemographic, car attributes, environmental settings) and two different dependent variables. The study addresses environmental and sustainability research with a focus on consumer perspective and helps to give a profound understanding to the reader and test the results' validity. The results derived from logit regressions in Chapter 2 help to statistically validate the hypotheses which are based on previous studies. Analysing the heterogeneity of driver's willingness to purchase an EV is important for public-decision-makers to understand market and consumer segmentation. Referring to socioeconomic factors, there are contradictory results in current literature, for example some studies found that educational level, age, or income are positively related to the perception of EVs, and other studies negating this. At the same time, there is a common understanding that sociodemographic variables do exert significant influence. In summary, in Chapter 2 we could show that a higher education and higher salary, as well as having children and living in urban areas instead of rural areas and owning a vehicle positively impacts on the adoption of an EV. Also, the fact of having had previous experience with an EV increases the probability of adopting an EV, which is in line with previous research (Liu et al., 2020; Xu et al., 2020; Rauh et al., 2020; Schmalfuß et al., 2017; Hahnel et al., 2014; Schmalfuß et al., 2014; Jensen et al., 2013; Peters and Dütschke, 2014). This is an interesting variable that has been analysed exclusively in some other studies. We found that experience was more common in a particular socio-demographic group: men with higher salaries who live in suburban areas tended to have EV experience. In addition, a higher range of EV as so-called "car attribute" seems to positively impact the adoption of EVs. The second model highlighted the importance for status and reputation for consumers when adopting an EV. The study suggests that the more consumers are driven by reputation, the less they opt for an EV in the situation that EVs cost the same, which is an interesting finding. Subsequently, being reputation-driven seem to positively influence the purchasing decision for EVs only if these cars are more expensive. In line with previous literature, it can be assumed that people tend to be more concerned about status value, whereas environmental issues are not priority. Based on this structural approach, the findings and recommendations help validate the present research literature to improve the utility of future studies. By highlighting the importance of reputation, the research gives valuable information about consumer's behaviour.

The purpose of Chapter 3 was to investigate the factors influencing on the adoption of BEVs in the Spanish market based on behavioural constructs. As explained in Chapter 1, the TPB by Ajzen (1991) was the most adequate theory to do so. Contingent upon the original TPB, the factors of "attitude", "subjective norm" and "perceived behaviour control" are analysed, extended with "moral norm" and "environmental concern" to conduct relevant psychological factors with a comprehensive analysis of consumer's intention to adopt EV. EC was included both as a direct and indirect impact towards adoption intention of BEVs. Additionally, the variable "experience" was included in a newly created consumer dimensions "profile" formed by gender, education, and experience to see their impact on the relationships of the different constructs towards adoption intention. A structural equation modelling with SmartPLS4 was applied to analyse the structural relationships with data of 1.816 participants and to test the research model. We found that ATT, PBC, SN and MN do exert a direct positive impact on the adoption intention whereas EC does not show a direct impact, but a strong indirect impact towards AI via the other constructs. Consequently, consumers' environmental concerns with its positive impact towards the actual adoption need to be taken into consideration. If consumers have a higher level of environmental concerns, it positively impacts on the defined constructs such as consumers' attitude, perceived behavioural control, social and moral norm. Referring to the constructs, attitude and environmental concern towards moral norm exerted the strongest influence on consumers AI for BEVs, which is in line with previous literature. In terms of the variable "profile" there is no statistical difference between the groups. Except for the construct PBC which is statistically not significant for the group of being male, all other constructs exerted the same impact for both consumer groups. The results are very helpful to understand consumer behaviour further. The results of this research confirmed the appropriateness of the extended TPB. Referring to the model's validity and reliability analysis, the results of Cronbach's alpha and CFA findings confirmed that the SEM model can be used to investigate on consumer's adoption intention for BEVs. By applying this framework, the study contributes to filling the literature gap for research studies in consumer behaviour for environmental-friendly products. The study focusses on BEVs, thus adding further value to the literature by focussing on a technology which is considered different and more complex compared to traditional or Plug-in vehicles. Furthermore, based on the empirical results, this study concludes practical contributions that provide valuable guidance for policymakers and industry to promote the adoption of EVs. With its structural approach, the thesis in its entirety provides valuable contributions for the academic, public, and industrial sectors. As explained in the individual chapters, the study fills an existing gap in the literature on consumer behaviour regarding the adoption of EVs based on a Spanish sample set.

#### 7.1 Practical Implications and Policy Recommendations

First, the understanding of consumer behaviour helps both companies and governments. Institutions can only develop new products or adjust their marketing campaigns if they understand the forces that drive consumers' motivation to adopt or not adopt a certain product. As Sundareswaran et al. (2022) explained: "Understanding consumer behaviour is important for companies to succeed with their current product and introduce new ones." (p.83). Therefore, the conclusions of the doctoral thesis allow for a better understanding of consumer behaviour when adopting EVs.

Several studies have demonstrated that the adoption of EVs is likely to be limited without significant governmental incentives. Given the low market penetration of EVs, incentives are considered one of the prerequisites for changing the environmental behaviour of consumers. Current political promotions in several European countries, partially due to Covid-19 impact towards the automotive industry, could help to increase BEV market penetration and take away consumers' remaining hesitation. It is empirically shown in Chapter 2 that governmental incentives help to increase the probability of buying an EV, confirming earlier findings. For the Spanish market, the government has already put in place the new "MOVES III" support in 2021, which is an aid program to encourage the purchase of electric, plug-in hybrid and fuel cell vehicles. This grant aims to encourage electric mobility and, in particular, the purchase of EVs and the deployment of charging infrastructure for these vehicles.

In addition, the government and industry should encourage the availability of information. Since EVs are often associated with poorer performance, information diffusion and information availability are required both by government and industry. Ideally, more test drives are offered to show the real potential of these vehicles and make consumers acquiring driving experience of EVs, as one of the drivers to adopt EVs. The current-in-place greenhouse gas emissions limits will also help to promote EVs on a broad scale. It appears that many potential adopters of EVs are unaware of or are not convinced by the recent improvements in EV technology and charging infrastructure. Consumers are more likely to buy green cars when they perceive their true benefits and positive consequences of green cars (Ozaki & Sevastyanova, 2011). Consequently, consumers hold negative expectations about the hassle and inconvenience of owning an EV, which greatly reduces their purchase intention. Several studies have shown that consumer resistance to new technological methods hinders a faster market penetration of EVs.

In line with this information availability, a solid and reliable infrastructure should be introduced to promote a higher market share of sustainable technologies and to yield a sustainable environment and a different perception of EVs. It is critical to alleviate consumer's anxiety of not knowing where and how to recharge an EV. In order to overcome these challenges, policymakers and industry are challenged to better disseminate information and create incentives to push new technologies.

Furthermore, in Chapter 3, evidence is given of the impact of consumer's attitude, social norm, perceived behavioural control, moral norm, and environmental concerns. The results help governments and industry to better define their campaigns towards fully battery electric vehicles to raise awareness and to promote environmental benefits. It is important to reduce the perceived risk linked with BEVs by focussing on the benefits of these vehicles. Consumers' environmental concerns with its positive impact towards the actual adoption need to be taken into consideration. In the model, especially attitude and moral norm exert a stronger influence on consumers AI for BEVs. Governments should try to strengthen consumers' moral responsibility to protect the environment and the planet. Therefore, politicians and marketers should promote the positive image of BEVs in society. This could be achieved, for example, through more vehicle shows, demonstration test drives, and marketing campaigns.

#### 7.2 Limitations and Future Research

Although the chapters of this dissertation allow useful conclusions to be drawn, some limitations must be pointed out. At the same time, this subchapter highlights interesting directions for future research.

The literature review in Chapter 1 provides a global overview based on the keyword combination "electric vehicles", "theory" and "adoption". However, this may not include some other studies with the same or a similar objective that focus on "behaviour" or "purchase" rather than "adoption". Future research could use a different keyword combination to overcome this limitation. At the same time, the research focuses only on the WoS platform and different results could be yielded on other academic platforms. Moreover, the focus on "EV" as keyword could exclude more specific studies that directly introduced a different type of electric vehicle. Nevertheless, it is recommended to clearly distinguish between the different vehicle types and ideally to focus on pure BEVs. It could be treacherous to generalize results from AFVs towards BEVs. This limitation was already addressed in Chapter 3 with the focus on BEV-only vehicles. Current rising environmental concerns and the intents to drastically reduce CO2 emissions highlight the importance of conducting research in this area.

Consistent with most studies in recent literature, the chapters focused on the intention rather than the actual adoption of EVs/ BEVs. This is acceptable given the literature and the current low market share for EVs. However, once EVs are better adopted by society, future research might focus on actual adoption rather than the intention itself. In line with the TPB by Ajzen (1991) the adoption intention can be considered as immediate determinant for actual behaviour and therefore, our results of this study are valid.

According to the previous conclusions and the positive impact of governmental incentives on EVs adoption, future research is recommended to investigate further on the impact of different incentives provided for environmental-friendly cars. Additionally, it would be interesting to realise a cross-country study to shed light on the differences between cultural perceptions. The present study focused on a Spanish sample to enrich existing literature with this cultural collective. However, future study should analyse deeper cultural differences between different contexts.

In addition, it is important to consider that consumer behaviour can change over time, and it would be interesting to see how status-, reputation- and image-focussed behaviour will change once EV are more accessible to all consumers. It is critical to deal with consumers' attitudes and preferences to achieve greater success in adopting sustainable means such as green vehicles.

Moreover, future research should analyse the role of car brands in the adoption process of EVs. Do consumers prefer a particular brand? What is the influence of luxury brands (e.g., Mercedes, Porsche, Tesla, Audi), which may provide a higher status in society, compared to general brands such as VW, KIA, Renault, Nissan? There is very little to almost no comparative research on the influence of automotive car brands on the purchase decision for EVs, so this line of research is highly recommended.

Furthermore, it must be pointed out that the raise of EVs adoption is not free of criticism; there are some papers analysing the negative impact that the use and the production of EVs might have on the environment, and the harms of EV electricity consumption (see Henderson, 2020). Battery recycling policies could help to further promote the adoption of EVs (see Huang et al., 2022). Accordingly, future research should follow a holistic view when analysing EVs as a sustainable solution for the transport sector. And finally, in order to provide complete information, it is worth noticing that EVs are not an innovation of recent years but had their beginnings already more than a century ago. The new interest and demand for EVs can therefore be defined as a revival. In addition, it should be highlighted that while transportation has become more efficient with new vehicles emitting less CO2 than vehicles in the past, the growing volume in the transport sector (including cars, ships, planes) has increased and jeopardizes the EU's target of reducing greenhouse gas emissions by 90% by 2050 compared to 1990 levels.

Consistent with everything else and related to the TPB, future research should focus on the importance and power of influence of consumer attitudes on specific behaviours in proenvironmental research. Future research in consumer behaviour could further analyse the effects of feelings and emotions. Dong et al. (2020) extended the TPB model with the norm activation model and included "feelings and emotions" as constructs that affect purchase intentions for EVs. Zhou & Thøgersen (2013) included values and the Schwartz-Values system in their TPB model to understand environmental behaviour. When analysing consumer behaviour, it is important to consider that consumers are not homogenous, and their behaviour is not static.

# 8 References

- Achtnicht, M. (2012). German car buyers' willingness to pay to reduce CO 2 emissions. *Climatic Change*, *113*(3–4), 679–697. https://doi.org/10.1007/s10584-011-0362-8
- Adnan, N., Md Nordin, S., Hadi Amini, M., & Langove, N. (2018). What make consumer sign up to PHEVs? Predicting Malaysian consumer behavior in adoption of PHEVs. *Transportation Research Part A: Policy and Practice*, 113(April), 259–278. https://doi.org/10.1016/j.tra.2018.04.007
- Adnan, N., Nordin, S. M., Rahman, I., & Rasli, A. M. (2017). A new era of sustainable transport: An experimental examination on forecasting adoption behavior of EVs among Malaysian consumer. *Transportation Research Part A: Policy and Practice*, 103, 279–295. https://doi.org/10.1016/j.tra.2017.06.010
- Ajzen, I., & Fishbein, M. (1980). Understanding attitudes and predicting social behavior. Englewood Cliffs, NJ: Prentice-Hall.
- Ajzen, I. (1991). The theory of planned behavior. Organizational Behavior and Human Decision Processes, 50(2), 179–211. https://doi.org/10.1016/0749-5978(91)90020-T
- Ambec, S., & Lanoie, P. (2008). Does It Pay to Be Green? A Systematic Overview. https://www.jstor.org/stable/27747478
- Ashmore, D. P., Pojani, D., Thoreau, R., Christie, N., & Tyler, N. A. (2018). The symbolism of 'eco cars' across national cultures: Potential implications for policy formulation and transfer. *Transportation Research Part D: Transport and Environment*, 63, 560–575. https://doi.org/10.1016/j.trd.2018.06.024
- Axsen, J., Cairns, J., Dusyk, N., & Goldberg, S. (2018). What drives the Pioneers? Applying lifestyle theory to early electric vehicle buyers in Canada. *Energy Research and Social Science*, 44(November 2017), 17–30. https://doi.org/10.1016/j.erss.2018.04.015
- Bamberg, S. (2003). How does environmental concern influence specific environmentally related behaviors? A new answer to an old question. *Journal of Environmental Psychology*, 23(1), 21–32. https://doi.org/10.1016/S0272-4944(02)00078-6
- Barkenbus, J. N. (2020). Prospects for electric vehicles. *Applied Sciences (Switzerland)*, 12(14), 1–13. https://doi.org/10.3390/su12145813
- Bhutto, M. H., Tariq, B., Azhar, S., Ahmed, K., Khuwaja, F. M., & Han, H. (2020). Predicting consumer purchase intention toward hybrid vehicles: testing the moderating role of price sensitivity. *European Business Review*. https://doi.org/10.1108/EBR-10-2019-0274

- Bigerna, S., Bollino, C. A., & Micheli, S. (2016). Italian youngsters' perceptions of alternative fuel vehicles: A fuzzy-set approach. *Journal of Business Research*, 69(11), 5426–5430. https://doi.org/10.1016/j.jbusres.2016.04.149
- Bjerkan, K. Y., Nørbech, T. E., & Nordtømme, M. E. (2016). Incentives for promoting Battery Electric Vehicle (BEV) adoption in Norway. *Transportation Research Part D: Transport* and Environment, 43(March), 169–180. https://doi.org/10.1016/j.trd.2015.12.002
- Bockarjova, M., & Steg, L. (2014). Can Protection Motivation Theory predict pro-environmental behavior? Explaining the adoption of electric vehicles in the Netherlands. *Global Environmental Change*, 28(1), 276–288. https://doi.org/10.1016/j.gloenvcha.2014.06.010
- Bühler, F., Cocron, P., Neumann, I., Franke, T., & Krems, J. F. (2014). Is EV experience related to EV acceptance? Results from a German field study. *Transportation Research Part F: Traffic Psychology and Behaviour*, 25 (PART A), 34–49. https://doi.org/10.1016/j.trf.2014.05.002
- Cecere, G., Corrocher, N., & Guerzoni, M. (2018). Price or performance? A probabilistic choice analysis of the intention to buy electric vehicles in European countries. *Energy Policy*, 118 (December 2017), 19–32. https://doi.org/10.1016/j.enpol.2018.03.034
- Cherchi, E. (2017). A stated choice experiment to measure the effect of informational and normative conformity in the preference for electric vehicles. *Transportation Research Part A: Policy and Practice*, 100, 88–104. https://doi.org/10.1016/j.tra.2017.04.009
- Chin, W. W., Marcolin, B. L., & Newsted, P. R. (2003). A partial least squares latent variable modeling approach for measuring interaction effects: Results from a Monte Carlo simulation study and an electronic-mail emotion/adoption study. *Information Systems Research*, 14, 189-217. doi:10.1287/isre.14.2.189.16018
- Cordera, R., dell'Olio, L., Ibeas, A., & Ortúzar, J. de D. (2019). Demand for environmentally friendly vehicles: A review and new evidence. *International Journal of Sustainable Transportation*, 13(3), 210–223. https://doi.org/10.1080/15568318.2018.1459969
- Davis, F. D., Bagozzi, R. P., & Warshaw, P. R. (1989). User Acceptance of Computer Technology: A Comparison of Two Theoretical Models. *Management Science*, 35(8), 982– 1003. https://doi.org/10.1287/mnsc.35.8.982
- Degirmenci, K., & Breitner, M. H. (2017). Consumer purchase intentions for electric vehicles: Is green more important than price and range? *Transportation Research Part D: Transport* and Environment, 51(2017), 250–260. https://doi.org/10.1016/j.trd.2017.01.001
- Dogan, V., & Ozmen, M. (2019). Belief in Environmentalism and Independent/Interdependent Self-Construal as Factors Predicting Interest in and Intention to Purchase Hybrid Electric

Vehicles. *Current Psychology*, 38(6), 1464–1475. https://doi.org/10.1007/s12144-017-9705-6

- Dong, X., Zhang, B., Wang, B., & Wang, Z. (2020). Urban households' purchase intentions for pure electric vehicles under subsidy contexts in China: Do cost factors matter? *Transportation Research Part A: Policy and Practice*, 135 (September 2019), 183–197. https://doi.org/10.1016/j.tra.2020.03.012
- Du, H., Liu, D., Sovacool, B. K., Wang, Y., Ma, S., & Li, R. Y. M. (2018). Who buys New Energy Vehicles in China? Assessing social-psychological predictors of purchasing awareness, intention, and policy. *Transportation Research Part F: Traffic Psychology and Behaviour*, 58, 56–69. https://doi.org/10.1016/j.trf.2018.05.008
- Dunlap, R. E., & Van Liere, K. D. (1978). The "new environmental paradigm": A proposed measuring instrument and preliminary results. *Journal of Environmental Education*, 9, 10– 19.
- Efthymiou, D., Antoniou, C., & Waddell, P. (2013). Factors affecting the adoption of vehicle sharing systems by young drivers. *Transport Policy*, 29, 64–73. https://doi.org/10.1016/j.tranpol.2013.04.009
- Egbue, O., & Long, S. (2012). Barriers to widespread adoption of electric vehicles: An analysis of consumer attitudes and perceptions. *Energy Policy*, *48*, 717–729. https://doi.org/10.1016/j.enpol.2012.06.009
- Eneizan, B. (2019). The adoption of electrics vehicles in Jordan based on theory of planned behavior Keywords : 2(2), 1–14. https://doi.org/10.31150/ajebm.Vol2.Iss2.64
- European Comission. (2020). *Reducing CO2 emissions from passenger cars before 2020*. Road Transport. Accessed on 13th of August 2020 on: https://ec.europa.eu/clima/policies/transport/vehicles/cars\_en#tab-0-0
- European Commission. (2022). Transport and the Green Deal. Providing efficient, safe and environmentally friendly transport. Accessed on 18<sup>th</sup> of May 2022 on: https://commission.europa.eu/strategy-and-policy/priorities-2019-2024/european-greendeal/transport-and-green-deal\_en
- EEA European Environment Agency (2022a): Greenhouse gas emissions from transport in Europe. Published 26 Oct 2022. Accessed on 25<sup>th</sup> of November 2022. https://www.eea.europa.eu/ims/greenhouse-gas-emissions-from-transport
- EEA European Environment Agency (2022b): New registrations of electric vehicles in Europe. Published 26 Oct 2022. Accessed on 25<sup>th</sup> of November 2022. https://www.eea.europa.eu/ims/new-registrations-of-electric-vehicles

- Electromaps (2022): Borderless Charing. Ladestation an España. Accessed on 20th of November 2022 on. https://www.electromaps.com/de/ladestationen/espana
- Erdem, C., Şentürk, I., & Şimşek, T. (2010). Identifying the factors affecting the willingness to pay for fuel-efficient vehicles in Turkey: A case of hybrids. *Energy Policy*, 38(6), 3038– 3043. https://doi.org/10.1016/j.enpol.2010.01.043
- Fishbein, M., Ajzen, I. (1975). Belief, Attitude, Intention and Behavior: An Introduction to Theory and Research. *Addison-Wesley, Reading, MA*
- Fishbein, M. & Ajzen, I. (2010). Predicting and Changing Behavior: The Reasoned Action Approach. *Psychology Press.* 10.4324/9780203838020.
- Franke, T., & Krems, J. F. (2013a). Understanding charging behaviour of electric vehicle users. *Transportation Research Part F: Traffic Psychology and Behaviour*, 21, 75–89. https://doi.org/10.1016/j.trf.2013.09.002
- Franke, T., & Krems, J. F. (2013b). What drives range preferences in electric vehicle users? *Transport Policy*, 30, 56–62. https://doi.org/10.1016/j.tranpol.2013.07.005
- Fry, A., Ryley, T., & Thring, R. (2018). The influence of knowledge and persuasion on the decision to adopt or reject alternative fuel vehicles. *Sustainability (Switzerland)*, 10(9), 1– 20. https://doi.org/10.3390/su10092997
- Gallagher, K. S., & Muehlegger, E. (2011). Giving green to get green? Incentives and consumer adoption of hybrid vehicle technology. *Journal of Environmental Economics and Management*, 61(1), 1–15. https://doi.org/10.1016/j.jeem.2010.05.004
- Gleim, M., & Lawson, S. J. (2014). Spanning the gap: An examination of the factors leading to the green gap. *Journal of Consumer Marketing*, 31(6–7), 503–514. https://doi.org/10.1108/JCM-05-2014-0988
- Griskevicius, V., Tybur, J. M., & van den Bergh, B. (2010). Going Green to Be Seen: Status, Reputation, and Conspicuous Conservation. *Journal of personality and social psychology*. 98. 392-404. https://doi.org/10.1037/a0017346
- Gruber, M. (2020). An evolutionary perspective on adoption-diffusion theory. *Journal of Business Research. Volume 116*, 535–541. https://doi.org/10.1016/j.jbusres.2020.02.024
- Günther, M., Kacperski, C., & Krems, J. F. (2020). Can electric vehicle drivers be persuaded to eco-drive? A field study of feedback, gamification and financial rewards in Germany. *Energy Research and Social Science*, 63, 101407. https://doi.org/10.1016/j.erss.2019.101407

- Günther, M., Rauh, N., & Krems, J. F. (2019). How driving experience and consumption related information influences eco-driving with battery electric vehicles – Results from a field study. *Transportation Research Part F: Traffic Psychology and Behaviour*, 62, 435–450. https://doi.org/10.1016/j.trf.2019.01.016
- Hackbarth, A., & Madlener, R. (2016). Willingness-to-pay for alternative fuel vehicle characteristics: A stated choice study for Germany. *Transportation Research Part A: Policy* and Practice, 85, 89–111. https://doi.org/10.1016/j.tra.2015.12.005
- Hafner, R. J., Walker, I., & Verplanken, B. (2017). Image, not environmentalism: A qualitative exploration of factors influencing vehicle purchasing decisions. *Transportation Research Part A: Policy and Practice*, 97, 89–105. https://doi.org/10.1016/j.tra.2017.01.012
- Hahnel, U. J. J., Ortmann, C., Korcaj, L., & Spada, H. (2014). What is green worth to you? Activating environmental values lowers price sensitivity towards electric vehicles. *Journal* of Environmental Psychology, 40, 306–319. https://doi.org/10.1016/j.jenvp.2014.08.002
- Hair, J. F., Hult, G. T. M., Ringle, C. M., & Sarstedt, M. (2017). A Primer on Partial Least Squares Structural Equation Modeling (PLS-SEM). 2nd Edition, Sage Publications Inc., Thousand Oaks, CA.
- Han, L., Wang, S., Zhao, D., & Li, J. (2017). The intention to adopt electric vehicles: Driven by functional and non-functional values. *Transportation Research Part A: Policy and Practice*, 103, 185–197. https://doi.org/10.1016/j.tra.2017.05.033
- Hardman, S., Chandan, A., Tal, G., & Turrentine, T. (2017). The effectiveness of financial purchase incentives for battery electric vehicles – A review of the evidence. *Renewable and Sustainable Energy Reviews*, 80, 1100–1111. https://doi.org/10.1016/j.rser.2017.05.255
- Hardman, S., Jenn, A., Tal, G., Axsen, J., Beard, G., Daina, N., Figenbaum, E., Jakobsson, N., Jochem, P., Kinnear, N., Plötz, P., Pontes, J., Refa, N., Sprei, F., Turrentine, T., & Witkamp, B. (2018). A review of consumer preferences of and interactions with electric vehicle charging infrastructure. *Transportation Research Part D: Transport and Environment*, 62, 508–523. https://doi.org/10.1016/j.trd.2018.04.002
- Harrison, Gillian and Thiel, Christian. (2016). An exploratory policy analysis of electric vehicle sales competition and sensitivity to infrastructure in Europe. Technological Forecasting and Social Change. 114. 10.1016/j.techfore.2016.08.007.
- Haustein, S., & Jensen, A. F. (2018). Factors of electric vehicle adoption: A comparison of conventional and electric car users based on an extended theory of planned behavior users based on an extended theory of planned behavior. 8318. https://doi.org/10.1080/15568318.2017.1398790

- He, Z., Zhou, Y., Wang, J., Li, C., Wang, M., & Li, W. (2020). The impact of motivation, intention, and contextual factors on green purchasing behavior: New energy vehicles as an example. *Business Strategy and the Environment, September*, 1–21. https://doi.org/10.1002/bse.2682
- Henderson, J. (2020). EVs Are Not the Answer: A Mobility Justice Critique of Electric Vehicle Transitions. Annals of the American Association of Geographers, 110(6), 1993–2010. https://doi.org/10.1080/24694452.2020.1744422
- Henseler, J., Ringle, C. M., & Sarstedt, M. (2016). Testing measurement invariance of composites using partial least squares. *International Marketing Review*, 33(3), 405–431. https://doi.org/10.1108/IMR-09-2014-0304
- Herberz, M., Hahnel, U. J. J., & Brosch, T. (2020). The importance of consumer motives for green mobility: A multi-modal perspective. *Transportation Research Part A: Policy and Practice*, 139(June), 102–118. https://doi.org/10.1016/j.tra.2020.06.021
- Hidrue, M. K., Parsons, G. R., Kempton, W., & Gardner, M. P. (2011). Willingness to pay for electric vehicles and their attributes. *Resource and Energy Economics*, 33(3), 686–705. https://doi.org/10.1016/j.reseneeco.2011.02.002
- Higueras-Castillo, E., Molinillo, S., Coca-Stefaniak, J. A., & Liébana-Cabanillas, F. (2019). Perceived value and customer adoption of electric and hybrid vehicles. *Sustainability* (*Switzerland*), 11(18), 1–15. https://doi.org/10.3390/su11184956
- Hoen, A., & Koetse, M. J. (2014). A choice experiment on alternative fuel vehicle preferences of private car owners in the Netherlands. *TRANSPORTATION RESEARCH PART A*, 61, 199– 215. https://doi.org/10.1016/j.tra.2014.01.008
- Hofenk, D., van Birgelen, M., Bloemer, J., & Semeijn, J. (2019). How and When Retailers' Sustainability Efforts Translate into Positive Consumer Responses: The Interplay Between Personal and Social Factors. *Journal of Business Ethics*, 156(2), 473–492. https://doi.org/10.1007/s10551-017-3616-1
- Hofstede (2022): Hofstede Insights. Compare Countries. Spain. Accessed on 12th of March 2022. https://www.hofstede-insights.com/product/compare-countries/
- Huang, Xingjun & Lin, Yun & Liu, Feng & Lim, Ming K & Li, Lixu. (2022). Battery recycling policies for boosting electric vehicle adoption: evidence from a choice experimental survey. Clean Technologies and Environmental Policy. 24. 10.1007/s10098-022-02340-y.
- Hur, W. M., Kim, Y., & Park, K. (2013). Assessing the Effects of Perceived Value and Satisfaction on Customer Loyalty: A "Green" Perspective. *Corporate Social Responsibility* and Environmental Management, 20(3), 146–156. https://doi.org/10.1002/csr.1280

- ICCT (2021): International Council on Clean Transportation: Update on governments targets for phasing out new sales of internal combustion engine passenger cars. June 2021. Sandra Wappelhorst. www.theicct.org. Accessed on 20<sup>th</sup> of March 2022: https://theicct.org/sites/default/files/publications/update-govt-targets-ice-phaseoutsjun2021\_0.pdf
- IEA (2020). International Energy Agency. Tracking Report May 2020. Accessed on 15<sup>th</sup> of February 2022 on: https://www.iea.org/reports/tracking-transport-2020
- IEA (2021). International Energy Agency. World Energy Outlook 2021. Flagship Report. October 2021. accessed on 10th of March 2022 on: https://www.iea.org/reports/world-energyoutlook-2021
- INE (2022). Instituto Nacional de Estadistica. Demography and Population. Accessed on 20<sup>th</sup> of May, 2022 on https://www.ine.es/en/index.htm
- Jansson, J., Pettersson, T., Mannberg, A., Brännlund, R., & Lindgren, U. (2017). Adoption of alternative fuel vehicles: Influence from neighbors, family and coworkers. *Transportation Research Part D: Transport and Environment*, 54, 61–73. https://doi.org/10.1016/j.trd.2017.04.012
- Jensen, A. F., Cherchi, E., & Mabit, S. L. (2013). On the stability of preferences and attitudes before and after experiencing an electric vehicle. *Transportation Research Part D: Transport and Environment*, 25, 24–32. https://doi.org/10.1016/j.trd.2013.07.006
- Jochem, P., Babrowski, S., & Fichtner, W. (2015). Assessing CO2 emissions of electric vehicles in Germany in 2030. *Transportation Research Part A: Policy and Practice*, 78(2015), 68– 83. https://doi.org/10.1016/j.tra.2015.05.007
- Johansson-Stenman, O., & Martinsson, P. (2006). Honestly, why are you driving a BMW? Journal of Economic Behavior and Organization, 60(2), 129–146. https://doi.org/10.1016/j.jebo.2004.08.006
- Junquera, B., Moreno, B., & Álvarez, R. (2016). Analyzing consumer attitudes towards electric vehicle purchasing intentions in Spain: Technological limitations and vehicle confidence. *Technological Forecasting and Social Change*, 109, 6–14. https://doi.org/10.1016/j.techfore.2016.05.006
- Kalafatis, S. P., Pollard, M., East, R., & Tsogas, M. H. (1999). Green marketing and Ajzen's theory of planned behaviour: A cross-market examination. *Journal of Consumer Marketing*, 16(5), 441–460. https://doi.org/10.1108/07363769910289550

- Klöckner, C. A., Nayum, A., & Mehmetoglu, M. (2013). Positive and negative spillover effects from electric car purchase to car use. *Transportation Research Part D: Transport and Environment*, 21, 32–38. https://doi.org/10.1016/j.trd.2013.02.007
- Knez, M., Jereb, B., & Obrecht, M. (2014). Factors influencing the purchasing decision of low emission cars. A study of Slovenia. Transportation Research Part D: Transport and Environment. 30. 53–61. 10.1016/j.trd.2014.05.007.
- Kock, F., Berbekova, A., & Assaf, A. G. (2021). Understanding and managing the threat of common method bias: Detection, prevention and control. *Tourism Management*, 86. https://doi.org/10.1016/j.tourman.2021.104330
- Kock, N. (2015). Common method bias in PLS-SEM: A full collinearity assessment approach. *International Journal of E-Collaboration*, 11(4), 1–10. https://doi.org/10.4018/ijec.2015100101
- Lane, B., & Potter, S. (2007). The adoption of cleaner vehicles in the UK: exploring the consumer attitude-action gap. *Journal of Cleaner Production*, *15*(11–12), 1085–1092. https://doi.org/10.1016/j.jclepro.2006.05.026
- Laroche, M., Bergeron, J., & Barbaro-Forleo, G. (2001). Targeting consumers who are willing to pay more for environmentally friendly products. *Journal of Consumer Marketing*, 18(6), 503–520. https://doi.org/10.1108/EUM000000006155
- Larson, P. D., Viáfara, J., Parsons, R. v., & Elias, A. (2014). Consumer attitudes about electric cars: Pricing analysis and policy implications. *Transportation Research Part A: Policy and Practice*, 69, 299–314. https://doi.org/10.1016/j.tra.2014.09.002
- Li, J., Jiao, J., & Tang, Y. (2019). An evolutionary analysis on the effect of government policies on electric vehicle diffusion in complex network. *Energy Policy*, 129(February 2019), 1– 12. https://doi.org/10.1016/j.enpol.2019.01.070
- Li, K., Rollins, J., & Yan, E. (2018). Web of Science use in published research and review papers 1997–2017: a selective, dynamic, cross-domain, content-based analysis. *Scientometrics*, 115(1), 1–20. https://doi.org/10.1007/s11192-017-2622-5
- Li, L., Wang, Z., & Wang, Q. (2020). Do policy mix characteristics matter for electric vehicle adoption ? A survey-based exploration. August. https://doi.org/10.1016/j.trd.2020.102488
- Li, Q., Long, R., Chen, H., & Geng, J. (2017). Low purchase willingness for battery electric vehicles: Analysis and simulation based on the fault tree model. *Sustainability* (*Switzerland*), 9(5). https://doi.org/10.3390/su9050809

- Li, W., Long, R., Chen, H., & Geng, J. (2017). A review of factors influencing consumer intentions to adopt battery electric vehicles. *Renewable and Sustainable Energy Reviews*, 78(April), 318–328. https://doi.org/10.1016/j.rser.2017.04.076
- Lieven, T., Mühlmeier, S., Henkel, S., & Waller, J. F. (2011). Who will buy electric cars? An empirical study in Germany. *Transportation Research Part D: Transport and Environment*, 16(3), 236–243. https://doi.org/10.1016/j.trd.2010.12.001
- Liu, R., Ding, Z., Jiang, X., Sun, J., Jiang, Y., & Qiang, W. (2020). How does experience impact the adoption willingness of battery electric vehicles? The role of psychological factors. 25230–25247.
- Machi, L.A. & McEvoy, B.T. (2009). The literature review: six steps to success, p. 4. CORWIN Press. A Sage Company. ISBN 978-1-4129-6134-9
- Manca, F., Sivakumar, A., Daina, N., Axsen, J., & Polak, J. W. (2020). Modelling the influence of peers' attitudes on choice behaviour: Theory and empirical application on electric vehicle preferences. *Transportation Research Part A: Policy and Practice*, 140(August 2019), 278– 298. https://doi.org/10.1016/j.tra.2020.08.016
- Martínez-Lao, J., Montoya, F. G., Montoya, M. G., & Manzano-Agugliaro, F. (2017). Electric vehicles in Spain: An overview of charging systems. *Renewable and Sustainable Energy Reviews*, 77(June 2016), 970–983. https://doi.org/10.1016/j.rser.2016.11.239
- Mehdizadeh, M., & Shariat-Mohaymany, A. (2021). Who are less likely to vote for a low emission charging zone? Attitudes and adoption of hybrid and electric vehicles. *Transportation Research Part A: Policy and Practice*, 146(February), 29–43. https://doi.org/10.1016/j.tra.2021.02.001
- MSI Iberia (2022). MSI Informe. Matriculaciones Cierre 2021. Accesed on 18<sup>th</sup> of February on https://msiberia.org/informes/ and internal sources from Volkswagen Group Spain Distribution.
- Mohamed, M., Higgins, C. D., Ferguson, M., & Réquia, W. J. (2018). The influence of vehicle body type in shaping behavioural intention to acquire electric vehicles: A multi-group structural equation approach. *Transportation Research Part A: Policy and Practice*, 116(June), 54–72. https://doi.org/10.1016/j.tra.2018.05.011
- Mohamed, M., Higgins, C., Ferguson, M., & Kanaroglou, P. (2016). Identifying and characterizing potential electric vehicle adopters in Canada: A two-stage modelling approach. *Transport Policy*, 52, 100–112. https://doi.org/10.1016/j.tranpol.2016.07.006
- Moon, S. J., & National, K. (2020). Integrating Diffusion of Innovations and Theory of Planned Behavior to Predict Intention to Adopt Electric Vehicles. *International Journal of Business*

*and Management; Vol. 15, No. 11; 2020, 15*(11), 88–103. https://doi.org/10.5539/ijbm.v15n11p88

- Mukherjee, S. C., & Ryan, L. (2020). Factors influencing early battery electric vehicle adoption in Ireland. *Renewable and Sustainable Energy Reviews*, 118, 109504. https://doi.org/10.1016/j.rser.2019.109504
- Nayum, A., & Klöckner, C. A. (2014). A comprehensive socio-psychological approach to car type choice. 40. https://doi.org/10.1016/j.jenvp.2014.10.001
- Nayum, A., Klöckner, C. A., & Mehmetoglu, M. (2015). Comparison of socio-psychological characteristics of conventional and battery electric car buyers. *Travel Behaviour and Society*, 3, 8–20. https://doi.org/10.1016/j.tbs.2015.03.005
- Noel, L., Sovacool, B. K., Kester, J., & Zarazua de Rubens, G. (2019a). Conspicuous diffusion: Theorizing how status drives innovation in electric mobility. *Environmental Innovation and Societal Transitions*, 31, 154–169. https://doi.org/10.1016/j.eist.2018.11.007
- Noel, L., Zarazua de Rubens, G., Sovacool, B. K., & Kester, J. (2019b). Fear and loathing of electric vehicles: The reactionary rhetoric of range anxiety. *Energy Research and Social Science*, 48(April 2018), 96–107. https://doi.org/10.1016/j.erss.2018.10.001
- Noppers, E. H., Keizer, K., Bolderdijk, J. W., & Steg, L. (2014). The adoption of sustainable innovations: Driven by symbolic and environmental motives. Global Environmental Change, 25, 52-62. https://doi.org/10.1016/j.gloenvcha.2014.01.012
- Nordlund, A., Jansson, J., & Westin, K. (2018). Acceptability of electric vehicle aimed measures: Effects of norm activation, perceived justice and effectiveness. *Transportation Research Part A: Policy and Practice*, 117, 205–213. https://doi.org/10.1016/j.tra.2018.08.033
- Nosi, C., Pucci, T., Silvestri, C., & Aquilani, B. (2017). Does value co-creation really matter? An investigation of italian millennials intention to buy electric cars. *Sustainability* (*Switzerland*), 9. https://doi.org/10.3390/su9122159
- Oliveira, G. D., Roth, R., & Dias, L. C. (2019). Diffusion of alternative fuel vehicles considering dynamic preferences. *Technological Forecasting and Social Change*, 147, 83–99. https://doi.org/10.1016/j.techfore.2019.06.002
- Olson, E. L. (2013). It's Not Easy Being Green: The Effects of Attribute Tradeoffs on Green Product Preference and Choice. *Journal of the Academy of Marketing Science*. 41. 10.1007/s11747-012-0305-6.
- Ozaki, R., & Sevastyanova, K. (2011). Going hybrid: An analysis of consumer purchase motivations. *Energy Policy*, 39(5), 2217–2227. https://doi.org/10.1016/j.enpol.2010.04.024

- Peters, A., & Dütschke, E. (2014). How do Consumers Perceive Electric Vehicles? A Comparison of German Consumer Groups. *Journal of Environmental Policy & Planning*, 16(3), 359– 377. https://doi.org/10.1080/1523908X.2013.879037
- Plötz, P., Funke, S. Á., & Jochem, P. (2018). The impact of daily and annual driving on fuel economy and CO2 emissions of plug-in hybrid electric vehicles. *Transportation Research Part A: Policy and Practice*, 118, 331–340. https://doi.org/10.1016/j.tra.2018.09.018
- Plötz, P., Gnann, T., & Sprei, F. (2016). Can policy measures foster plug-in electric vehicle market diffusion? *World Electric Vehicle Journal*, 8(4), 783–791. https://doi.org/10.3390/wevj8040789
- Plötz, P., Gnann, T., & Sprei, F. (2017). What are the effects of incentives on plug-in electric vehicle sales in Europe? ECEEE Summer Study Proceedings 2017, May, 799–805. www.eafo.eu
- Plötz, P., Schneider, U., Globisch, J., & Dütschke, E. (2014). Who will buy electric vehicles? Identifying early adopters in Germany. *Transportation Research Part A: Policy and Practice*, 67, 96–109. https://doi.org/10.1016/j.tra.2014.06.006
- Prakash, N., Kapoor, R., Kapoor, A., & Malik, Y. (2014). Gender Preferences for alternative energy transport with focus on electric vehicle. *Journal of Social Sciences*, 10(3), 114–122. https://doi.org/10.3844/jsssp.2014.114.122
- Rahman, I. (2018). The Interplay of Product Involvement and Sustainable Consumption: An Empirical Analysis of Behavioral Intentions Related to Green Hotels, Organic Wines and Green Cars. Sustainable Development, 26(4), 399–414. https://doi.org/10.1002/sd.1713
- Rahmani, D., & Loureiro, M. L. (2018). Why is the market for hybrid electric vehicles (HEVs) moving slowly? *PLoS ONE*, *13*(3), 1–14. https://doi.org/10.1371/journal.pone.0193777
- Rahmani, D., & Loureiro, M. L. (2019). Assessing drivers' preferences for hybrid electric vehicles (HEV) in Spain. *Research in Transportation Economics*, 73(November 2017), 89– 97. https://doi.org/10.1016/j.retrec.2018.10.006
- Rauh, N., Günther, M., & Krems, J. F. (2020). Positive influence of practical electric vehicle driving experience and range related knowledge on drivers' experienced range stress. *Transportation Research Part F: Traffic Psychology and Behaviour*, 71, 182–197. https://doi.org/10.1016/j.trf.2020.03.013
- Rezvani, Z., Jansson, J., & Bodin, J. (2015). Advances in consumer electric vehicle adoption research: A review and research agenda. *Transportation Research Part D: Transport and Environment*, 34, 122–136. https://doi.org/10.1016/j.trd.2014.10.010

Riethmuller, S. H., & Buttriss, G. J. (2008). Closing the gap between Pro-environmental Attitudes and Behaviour in Australia Creative Cities View project Determining supply chain risks resulting from climate change in the Australian Wellness Industry. View project Closing the gap between Pro-environmental Attitudes and Behaviour in Australia. https://www.researchgate.net/publication/255596634

Rogers, E.M., Simon, & Schuster (2003). Diffusion of Innovations, 5th Edition.

- Sajjad, A., Asmi, F., Chu, J., & Anwar, M. A. (2020). Environmental concerns and switching toward electric vehicles: geographic and institutional perspectives. *Environmental Science* and Pollution Research, 27(32), 39774–39785. https://doi.org/10.1007/s11356-020-08311-4
- Sang, Y. N., & Bekhet, H. A. (2015). Modelling electric vehicle usage intentions: An empirical study in Malaysia. *Journal of Cleaner Production*, 92, 75–83. https://doi.org/10.1016/j.jclepro.2014.12.045
- Sanitthangkul, J., Ratsamewongjan, A., Charoenwongmitr, W., & Wongkantarakorn, J. (2012). Factors Affecting Consumer Attitude toward the Use of Eco-car Vehicles. *Procedia - Social* and Behavioral Sciences, 40, 461–466. https://doi.org/10.1016/j.sbspro.2012.03.216
- Sarstedt, M., Ringle, C. M., & Hair, J. F. (2021). Partial Least Squares Structural Equation Modeling (Issue July). https://doi.org/10.1007/978-3-319-05542-8
- Schmalfuß, F., Mühl, K., & Krems, J. F. (2017). Direct experience with battery electric vehicles (BEVs) matters when evaluating vehicle attributes, attitude and purchase intention. *Transportation Research Part F: Traffic Psychology and Behaviour*, 46, 47–69. https://doi.org/10.1016/j.trf.2017.01.004
- Schneidereit, T., Franke, T., Günther, M., & Krems, J. F. (2015). Does range matter? Exploring perceptions of electric vehicles with and without a range extender among potential early adopters in Germany. *Energy Research and Social Science*, 8, 198–206. https://doi.org/10.1016/j.erss.2015.06.001
- Schuitema, G., Anable, J., Skippon, S., & Kinnear, N. (2013). The role of instrumental, hedonic and symbolic attributes in the intention to adopt electric vehicles. *Transportation Research Part A: Policy and Practice*, 48, 39–49. https://doi.org/10.1016/j.tra.2012.10.004
- Shalender, K., & Sharma, N. (2020). Using extended theory of planned behaviour (TPB) to predict adoption intention of electric vehicles in India. *Environment, Development and Sustainability*, 0123456789. https://doi.org/10.1007/s10668-020-00602-7
- Shankar, A., & Kumari, P. (2019). Exploring the enablers and inhibitors of electric vehicle adoption intention from sellers' perspective in India: A view of the dual-factor model.

International Journal of Nonprofit and Voluntary Sector Marketing, 24(4), 1–15. https://doi.org/10.1002/nvsm.1662

- Sheldon, T. L., & Dua, R. (2020). Effectiveness of China's plug-in electric vehicle subsidy. *Energy Economics*, 88, 104773. https://doi.org/10.1016/j.eneco.2020.104773
- Sierzchula, W., Bakker, S., Maat, K., & van Wee, B. (2014). The influence of financial incentives and other socio-economic factors on electric vehicle adoption. *Energy Policy*, 68, 183–194. https://doi.org/10.1016/j.enpol.2014.01.043
- Simsekoglu, Ö., & Nayum, A. (2018). Transportation Research Part F Predictors of intention to buy a battery electric vehicle among conventional car drivers. November. https://doi.org/10.1016/j.trf.2018.10.001
- Skippon, S. M., Kinnear, N., Lloyd, L., & Stannard, J. (2016). How experience of use influences mass-market drivers' willingness to consider a battery electric vehicle: A randomised controlled trial. *Transportation Research Part A: Policy and Practice*, 92, 26–42. https://doi.org/10.1016/j.tra.2016.06.034
- Sovacool, B. K. (2017). Experts, theories, and electric mobility transitions: Toward an integrated conceptual framework for the adoption of electric vehicles. *Energy Research and Social Science*, 27, 78–95. https://doi.org/10.1016/j.erss.2017.02.014
- Sovacool, B. K., Abrahamse, W., Zhang, L., & Ren, J. (2019). Pleasure or profit? Surveying the purchasing intentions of potential electric vehicle adopters in China. *Transportation Research Part A: Policy and Practice*, 124(February), 69–81. https://doi.org/10.1016/j.tra.2019.03.002
- Stillwater, T., & Kurani, K. S. (2013). Drivers discuss ecodriving feedback: Goal setting, framing, and anchoring motivate new behaviors. *Transportation Research Part F: Traffic Psychology* and Behaviour, 19, 85–96. https://doi.org/10.1016/j.trf.2013.03.007
- Sundareswaran, G., Kamaraj, H., Sanjay, S., Devi, A., Elangovan, P., & P, K. (2022). Consumer Behavior Analysis. *International Journal of Research and Applied Technology*, 2(1), 82– 90. https://doi.org/10.34010/injuratech.v2i1.6536
- Thøgersen, J., & Ebsen, J. v. (2019). Perceptual and motivational reasons for the low adoption of electric cars in Denmark. *Transportation Research Part F: Traffic Psychology and Behaviour*, 65, 89–106. https://doi.org/10.1016/j.trf.2019.07.017
- Tu, J. C., & Yang, C. (2019). Key factors influencing consumers' purchase of electric vehicles. Sustainability (Switzerland), 11(14). https://doi.org/10.3390/su11143863

- Turcksin, L., Mairesse, O., & Macharis, C. (2013). Private household demand for vehicles on alternative fuels and drive trains: A review. *European Transport Research Review*, 5(3), 149–164. https://doi.org/10.1007/s12544-013-0095-z
- Wang, S., Fan, J., Zhao, D., Yang, S., & Fu, Y. (2016). Predicting consumers ' intention to adopt hybrid electric vehicles : using an extended version of the theory of planned behavior model. *Transportation*, 43(1), 123–143. https://doi.org/10.1007/s11116-014-9567-9
- Wang, S., Li, J., & Zhao, D. (2017). The impact of policy measures on consumer intention to adopt electric vehicles: Evidence from China. *Transportation Research Part A: Policy and Practice*, 105(February), 14–26. https://doi.org/10.1016/j.tra.2017.08.013
- Wolff, S., & Madlener, R. (2019). Driven by change: Commercial drivers' acceptance and efficiency perceptions of light-duty electric vehicle usage in Germany. *Transportation Research Part C: Emerging Technologies*, 105(November 2018), 262–282. https://doi.org/10.1016/j.trc.2019.05.017
- Xu, G., Wang, S., Li, J., & Zhao, D. (2020). Moving towards sustainable purchase behavior: examining the determinants of consumers ' intentions to adopt electric vehicles. 22535– 22546.
- Xu, G., Wang, S., & Zhao, D. (2021). Transition to sustainable transport: understanding the antecedents of consumer's intention to adopt electric vehicles from the emotional research perspective. *Environmental Science and Pollution Research*. https://doi.org/10.1007/s11356-020-12006-1
- Xu, Y., Zhang, W., Bao, H., Zhang, S., & Xiang, Y. (2019). A SEM-neural network approach to predict customers' intention to purchase battery electric vehicles in China's Zhejiang Province. *Sustainability (Switzerland)*, 11(11). https://doi.org/10.3390/su11113164
- Yan, Q., Qin, G., Zhang, M., & Xiao, B. (2019). Research on real purchasing behavior analysis of electric cars in beijing based on structural equation modeling and multinomial logit model. *Sustainability (Switzerland)*, 11(20), 1–15. https://doi.org/10.3390/su11205870
- Yang, S., Cheng, P., Li, J., & Wang, S. (2019). Which group should policies target? Effects of incentive policies and product cognitions for electric vehicle adoption among Chinese consumers. *Energy Policy*, 135(96), 111009. https://doi.org/10.1016/j.enpol.2019.111009
- Yang, Y., & Tan, Z. (2019). Investigating the Influence of Consumer Behavior and Governmental Policy on the Di ff usion of Electric Vehicles in Beijing, China.
- Yeğin, T., & Ikram, M. (2022). Analysis of Consumers' Electric Vehicle Purchase Intentions: An Expansion of the Theory of Planned Behavior. *Sustainability*, 14(19), 12091. https://doi.org/10.3390/su141912091

- Zhang, K., Guo, H., Yao, G., Li, C., & Zhang, Y. (2018). *Modeling Acceptance of Electric Vehicle Sharing Based on Theory of Planned Behavior*. 1–14. https://doi.org/10.3390/su10124686
- Zhang, Y., Yu, Y., & Zou, B. (2011). Analyzing public awareness and acceptance of alternative fuel vehicles in China: The case of EV. *Energy Policy*, 39(11), 7015–7024. https://doi.org/10.1016/j.enpol.2011.07.055
- Zhou, Y., & Thøgersen, J. (2013). The moderating role of human values in planned behavior: the case of Chinese consumers ' intention to buy organic food. *Journal of Consumer Marketing*, *Vol. 30 No. 4, pp. 335-344.*. https://doi.org/10.1108/JCM-02-2013-0482
- Zolfagharian, M., Walrave, B., Romme, A. G. L., & Raven, R. (2021). Toward the dynamic modeling of transition problems: The case of electric mobility. *Sustainability (Switzerland)*, 13(1), 1–23. https://doi.org/10.3390/su13010038

# 9 Appendices

# Appendix 1: Extended Literature Review Chapter 1

Authors	Titel	Year	Keywords	Research Question/ Aim	Type of Vehicle	Context	Sample	Hypothesis	Theoretical Framework	Method	Main Results	Limitations/ Future reccomendations
Xa, Guowei; Wang, Shanyong Zhao, Dingtao	Transition to sustainable transport: understanding the antocodents of consumeric intention to adopt electric vehicles from the encolocid nesearch perspective	2020	Saatainable transport Stimulus-organisa- esponse transvork - Driving experience - Tanti - Santilacture - Janti - Santilacture - Introdu	Dee driving sequences (5), one of the extend stread, dencity affects consumit subgister initiation of EVA (PC) Will driving sequences (5) toppers consume's evolution (2) toppers and (2) toppers consume's evolution inductory affects the adaption interface (F(2)	EVa	China (Beijing, Shanghal, Chongqing, Xian, Xian, and Helei)	n:622	Consumity (2) doing experience particulty ducts total in East Consumer 12 of datage experiences particulty and in additions of East Consumer total total particulty of the Consumer Section of East Consumer Section (2) particulty data dataget to the Con- Consumer Section (2) particulty data dataget to the Con- Consumer Section (2) particulty data consumers adaption intertion. CV datage approves particulty data consumers adaption intertion.	Stable open segure (\$0.5) found as a unit of the location of nonzero open sequences. There are no set of the	Each water is whitted by a certain work of measurement leaves, the how we have the processor measurement leaves and the second leave		n nder in bald i sonden mensen hannandt. Bin maande mit bestad on drive separates. Ofter were ser fatte als als het bendt, schemden, och givlig an est canastead. Reason dat ans mit gelechtet in Oren, alsch may leit his unterstellt of the samen brach. Para
Zoltaghasian, Mohammadnara; Watawa, Boki, Rosma, A. Georges L.; Rawm, Rob	Toward the Dynamic Modeling of Tarvaillon Problems: The Case of Electric Mobility	# 2021 o	unified theory of	Study wheah light on the micro-macro links by making the micro-macro links by making the the simulation number. Making of the singleton is making whether constants the simulation of micro-making making whether the simulation of micro-making micro-making simulations are provided in the simulation of the simulation of the simulation of the simulation of the simulation of the the simulation of the simulation of the simulation of the simulation of th	APit/En	Netherlanda	data on number of EVs. (public) changing points, and potential EV purchasera auch as policy notes and weblogs, public databases	NA.	e-mobility termitian is the Networkedux during an exity-based SD model	System Systems Making The activat of threads in systems. System Squares (SS) making to apreciately system strategies and systems includes systems in strategies and strategies systems includes SS on axis of industry gaps: mend analysis of the system analysis of the system strategies and strategies and strategies analysis of the system strategies and strategies and strategies analysis of the system strategies and strategies and strategies and strategies and strategies and strategies and strategies and strategies and strategies and strategies and strategies and strategies	Sha havalina to endify in strayly complex (20: 50-57), set as a ward, the optical of 20 has have have improved each on an control (20), and warpareters and or complexents has particularly and of the e-mailsy transition. In control, included the straylism calls an equivalent have haveness instancians of e-mailsy metallic hardwards and addition scales and equivalent haveness instancians of e-mailsy metallic hardwards and excitation scales of e-mailsy metallic hardwards and exciting the strain band. If validate lands and end to employ the scale hardwards end sharps in a small of the strain the scales of e-mailsy strains and strays in a scale strain of the ended in the scales of the scales of the scale of the scale of the scales of the scales of the scales of the scale of the scale of the scales and the scales of the scales of the scale of the scale of the scales of the scales of the scales of the scale of the scale of the scale of the scale of the scales of the scales of the scale of the scale of the scale of the scale of the scale of the scales of the scales of the scales of the scale of the scale of the scale mail the scales of the scales of the scale of the scale of the scale of the scale mail the scales of the scales of the scale of the scale of the scale of the scale mail the scales of the scales of the scale of the scale of the scale of the scale mail the scales of the scales of the scale of the scale of the scale of the scale mail the specific on an of the scales of the scale of the s	For one, the ending of the produmes as many hand on the USUST Surgeouth, but we derive include annual wateries in the produmes as many hand on the USUST Surgeouth, but we derive a setting water Nationalistic includes and the product of the setting of a setting water in the setting of the setting and on minimal we many the setting of t
Ha, Zhengela; Zhou, Yanqing; Wang, Janming Li, Conting; Wang, Melling; Li, Werbo	The impact of motivation, intention, and contextual factors on green purchasing bahavior. New energy whickes as an example	2021	development 1	expanding the contestual conditions to include four components: nucl-dark characteristics behaviour ability, social norms, and institutional and technical contexts.	new energy sehicles.NEV	China	30 interviewees + 16 individual in- depth interviews + 5 groups focus group	h tha study, we employed a guillation approach to exercise the obtain for green pur charring laborator in Draw. NA	pendet here pit a sale teles anyone, her multi of which, how he had an entations and anyone term toom, entational developments, end of entational and en- handbadfue developments, end of entational and enhanced and her development of entational and entational and entational entational entational and entational and entational entational entational and entational and entational entational entational entations in the New Andreas	Sounder Tearro I Mithodon Handra	Name on the second seco	Christing highlight for welf for a design understelling of cristins has factors to moderate the Christing highlight for any gare pure during balance. In Alare reason, we of collect carray data for the drags and drags much and the christing data for the drags and drags much and the christing data for the drags particular to drags of taken packets. Additionally, we may cancel simulation execution the wheel particular to drags of taken packets. Additionally, we may cancel simulation wearshow the wheele particular to drags of taken packets. Additionally, we may cancel simulation wearshow to wheele particular to drags of taken packets. Additionally, we may cancel simulation wearshow to wheele paragraphics with a cost pion action pack in places on paragraphics galaxies from .
Manca, Francesco; Svakumar, Aruna; Daina, Nocio, Assan, Jonn; Polak, John W.	Modelling the influence of peers' attitudes on choice behaviour: Theory and empirical application on electric whicle preferences	2020	Social influence Correlated effects Social network Individual's peer attitudes Hybrid choice models Electric vehicle preference	In particular, we use three HCM specifications to test whether the PA workship (specifications to test) whether the PA workship (specifications) and the utility of an alternative by explaining (part of) the covariance of a latest attracket, let it an anti-matching of the latest a latest attracket, let it an indicator of the latest, abbet indiced rais it is utiliated indiced; for person' attracted indication invited of from a 'direct' mapones of the indication invited of from a 'direct' mapones of the indication.	EV/ BEVs	ик	n= 105 employees	Indekating per attitude (PA) Into PA watelike on each offer of the symmetrization on the stilly function. The indekating per attitudes after the stilly do getween any each offer the indekating per attitudes after the stilly do getween any each ong the symmetrization of the still and the still and the symmetry and PA. The PA watelike chemications in the larger attitudes of these models and the still and the still and the still and the still and the still and the symmetry attitudes and the still and the still and the still and the still and the still and the still and the still and the still and the still and the still and the still and the still and the still and the still and the still and the still and the still and the still and the still and the still and the still and the still and the still and the still and the still and the still and the still and the still and the still and the still and the still and the still and the still and the still and the still and the still and the still and the still and the still and the still and the still and the still and the still and the still and the still and the still and the still and the still and the still and the still and the still and the still and the still and the still and the still and the still and the still an	The parent a systematic wrights of how to bast specify its KCM to capture the deficit of the FAM and the build be added and parents on the standard of these its standard of these its shall be added and the standard registers on the standard of these its shall be added and the standard registers of the standard of these its Ref I while date model. A while check would is an instandard and a tigge, each movery sample does which puchtum in the standard check would be an instandard and a tigge, each movery sample does which puchtum in the standard check would be an instandard and participation of the standard check with the puchtum in the standard check would be an instandard and participation of the standard check would be a standard check with the puchtum in the standard check would be an instandard and participation of the standard check with the puchtum in the standard check with puchtum in the standard check with the pucktum in the standard check with the standard check with the pucktum in the standard check with the pucktum in the standard check	Explored plate analysis and chairs analysis to identify indicated and the second plate analysis to identify indicated and the second plate analysis of the second plate and the s	Is obtained a balanceal implication on the influence flucture, the to-statistic part still balance is the influence of the statistic of the s	b an load charters, In an load charters, and the workplace should have been introduced to have a procise measure of the elementation medical. It has passed that, the parallels has generated by triendwaing only a proportion of employees in introduced by the same generator approach solipid to colocit the data.
Sheldor, Tamara L.; Das, Rubal	Effectiveness of Chiraly plug-in electric vehicle subeidy	18 2020 h	Plug-in electric ehicle Subsidy Fleet fuel economy	we or plow the impact and cash-efficiences offse Chrones PEV subsidy program. The paper seeks to sheld gift on the effectiveness of these subsidies with the intent of informing policy makers in the line of More program uncertainty.	plag-in electric vehicle (PEV) adoption	Otina	J.D. Power survey data - covers 67 cities n = 23,993	м	Dina. The estimation results are used to prefict PEV seles if is abatilities were elemented	a which is chose model is estimated using a larger andom sample of obtainal law. The disc model is then used to praded TVP wreats there used a situation policies. Which have predictions are esti- meted separately for each subsample. Within this combined MCDarARIAN approach, the which a stat- tional and the MCDarARIAN approach, the which a stat- bate model by CMPAN. We	Smithen much suggest the 10 255 MV match alow d'Oranse which also 2207 multiple to Doran an and chick and a convery simplify providely 7%, which critic gluotine comparison to 2.6 bits in the chick and a convery simplify providely 7%, which critic gluotine comparison to 2.6 bits in the chick and the convery simplify provide the chick and the conversion of the provide PV address of the chick and the chick and the chick and the chick and the provide PV address of the chick and the chick and the chick and the chick and the simplify PV address and provide the the PV and the three of the simplify and the chick and the chick and the simplify address and the chick and the simplify match and the chick and the simplify address and the chick and the simplify a shale that the chick and the the provide the chick and the difference of the provide to the the chick and the the the simplify a shale that the the PV and the the type is the the the the the the simplifiest and the difference of the provide the the PV address and the difference of the provide the the the the the the simplifiest and the difference of the provide the the the the the type is the the the the the the the the the the the the the the	
Dong, Xiaoyang; Zhang, Bin; Wang, Bo; Wang, Zhaohua	Urban households' purchase intentions for purs electric whiches under subsidy contents in Chine: Do cost factors matter?	r 1 a 2020	Pure electric vehicles Cost factors Purchase intentions Chinese urban households	To aquire whather cast lactons influence Chronas urban hauardoldir puchasa interforus for electric wholes under adaxisty contexts.	puna electric vehictes	China	n= 1021 samples	HT: Provent rooms particle y advances particles stretcrises for para exacts: which High Paralian entries of the stress of the stress stress of the stress High Paralian entries of the stress stress of the stress High Parsinet Databasis Intelling a stress stress of the stress High Parsinet Databasis and company paralogs planeses particular stress for the high Parsinet Databasis of company paralogs of planeses paralogs the stress high Parsinet Databasis of company paralog stress paralogs during the high Parsinet Databasis of company paralog stress paralogs during the high Paralog stress of the stress paralogs during the high Paralog stress paralogs of planeses on paralog during the high Paralog stress paralogs of planeses on paralogs during the high Paralog stress paralogs of planeses on paralogs during the high Paralog stress paralogs of planeses on paralogs during the high Paralog stress paralogs of planeses on paralogs during the high Paralog stress paralogs of planeses on paralogs during the high Paralog stress paralogs of planeses on paralogs during the high Paralog stress paralogs of planeses on paralogs during the high Paralog stress paralogs of planeses on paralogs during the high Paralog stress paralogs of planeses on paralogs during the high Paralog stress paralogs of planeses on paralogs during the high Paralog stress paralogs of planeses on paralogs during the high Paralog stress paralogs of planeses on paralogs during the high Paralog stress paralogs of planeses on paralogs during the high Paralog stress paralogs of planeses on paralogs during the high Paralog stress paralogs of planeses on paralogs during the high Paralog stress paralogs of planeses on paralogs during the high Paralog stress paralogs of planeses on paralogs during the high Paralogs of planeses on paralogs during the planeses of planeses on planeses on the high Paralogs of planeses on pl	The standard for Region of Department Andrease with the standard	We built are we Westendap price searably model to reason urban basenaktiop propriessione for prival editors wholes. Westendard propriession of the search of the search of the advances of earnessing of consequences, subgride overs, perceived perceived reams, fuelogia and endors, subgride overs, perceived to prival editors.	The search relates that used a solution cost factors do not supplicative phases when meanshift by polarise inferiors for parameters with the search of the	These are sense holds in the set of edge 1.1 bits and as a quantitative servery, to the stands are than the set of the set of the set of the set of the set of the set of the set of the set of the set of the set of the set of the set of the set of the set of the set of the set of the set of the set of the set of the set of the set of the set of the set of the set of the set of the set of the set of the set of the set of the set of the se
Shalender, Kumar; Shamna, Naman	Using extended theory of planned behaviour (7PB) to predict adaption intention of electric vehicles in Inda	7 0 2020 Ia	Automobile - Conventional whiches (CVa) - Electric whiches (CYa) - Environment - TPB - Sustainability	For measuring the adoption intention, the essencih address a tail of the distantionetic—from advancements from THE balances control (PRC) and two distantions from accorded THE targoty (need norm (MR) and environment concern (EC).	Eve	Irda	n=328	The sectors alload is prefacely obtain indexis to obtain EVIX 1. The adjustments preface and the sectors are prefaced in the sectors are prefaced in the sector and the sec		resourse theoretically. This means construct validity deals with the accuracy of measurement (Hair et al. 1998). It is established by (a) convergent validity and (b) discriminum validity these obligations the antibiotecomponent model are producted as	Interdion of the cuatomers lowerds the EVs.	In sticle boosts on adaption tention of the calculations when then then actual adaption between the state of the boostscale integration in our improved discussion of the scale adaptions. These states are of the scale adaption tention boostscale when the boost scale adaption tention to an end of an adaption tention tention of the scale adaption. It have not adaption tention and the implication of meansity, whether and to larger states its fact adaption tables are of the manufactor of meansity, whether and to larger states. The scale adaption tables are of the manufactor of meansity, whether and to larger states. The scale adaption tables are of the manufactor of meansity, whether and the scale adaption. Since days
Bhutto, Maqsood Bhutsair: Tariq, Beeniat: Azhar, Sanari, Amend, Rhait: Khawaja, Raiz Maharmad; Han, Heasup	Predicting consumer parchase intention toward hybrid whiches: testing the moderating role of price sensitivity	- 2020	PLS-3EM, Theory of planned behaviour, Jutomobile industry, Greenhouse gases, Consumer purchase intention, Hybrid withicles	Necos, undepresed into the theory of planned bahastore (IPR), the shadp area to analyze consumer' response in terms of OPR first, in addition is exploring the means of OPR first, in addition is explored and additional platitus, adjusted norms and procession bahastoned control) and consumer' OPI to HVs.	hybrid-whicies (HVs)	Pakistan	n= 255 automobile- consumers with the help of questionnaines	III. Characterization of the sector problem stretches for Marchell Characterization sector produces the sector of Marchell Characterization sector of Marchell Characterization (Marchell Marchell Characterization) Marchell Marchell Marchell Marchell Marchell Marchell Marchell Marchell Marchell Marchell Marchell Marchell Marchell Marchell Marchell Marchell Marchell Marchell Marchell Marchell Marchell Marchell Marchell Marchell Marchell Marchell Marchell Marchell Marchell Marchell Marchell Marchell Marchell Marchell Marchell Marchell Marchell Marchell Marchell Marc	In the with molecular dependence of the Ling's for and perception provided the transmit and the second second sec	Instruction models indentity, and marking any games. Table 4. The present induce and the partial base targets and table departition models (PS-5521) is and the constant and any Ryan Water Mark Schultz (PS-6521) is and the constant and any Ryan Water Mark Schultz (PS-6521) is and the constant and any Ryan Water Backeting, the adjusted of the shadp mark to predict the constant Backeting the analysis (	Proc. graphicst empirical extension was instanting specifying the regard of period indication of the second specific and the s	The shady we have all of an a specific product which is 10% and vision is all 10% emodel. The shady we have all of the specific product which is 10% and vision in the product is a specific product of the specific product of the PP product both is researching and all of the same product product is the specific product of the the product both is researching and all the same product product is the specific product of the the product both is the specific pro- side the same product product is the specific product of the specific
Li, Linc, Wang, Zhiqiang: Wang, Olang	Do policy mic characteristics matter redectic vehicle adoption? A survey- based exploration	2020	Electric vehicles; Policy mix characlestrics; Theory of planet behavior; China	With an extended TPB model integrating psychological lectors and policy min- ter and policy minimum set of the set of th	EV	China	1,213 online questionnaires	Hendman T-191. The construct of place and patient deals FO potential sectors and place and place and place and place and place hypothesis 24 (3). But constraints, place and place and place hypothesis 24 (3). But constraints, place and place and place hypothesis 24 (4). But constraints, place and place and place hypothesis 24 (4). But constraints, place and place and place hypothesis 24 (3). But constraints, place and place and place hypothesis 24 (3). But constraints, place and place and place hypothesis 24 (3). But constraints, place and place and place hypothesis 24 (3). But constraints, place and place and place hypothesis 24 (3). But constraints, place and place and place hypothesis 24 (3). But constraints, place and place and place hypothesis 24 (3). But constraints, place and place and place hypothesis 24 (3). But constraints, place and place and place and hypothesis 24 (3). But constraints, place and place and place and hypothesis 24 (3). But constraints, place and place and place and hypothesis 24 (3). But constraints, place and place and place and hypothesis 24 (3). But constraints, place and place and place and hypothesis 24 (3). But constraints, place and place and place and hypothesis 24 (3). But constraints, place and hypothesis and hypothesis 24 (3). But constraints, place and	A the number of particular to	The use Checkshith is indicated multiple, construct mixedity, compared addity, and is inclusibly and output of parameters and the second se	In standy, we develop an astronked TSB much by targeting psychological factors with policy factors in SL of $\mathbb{Z}$ . The standard standard standard standard the standard sta	Prot. considering that why a small section of matching county one type, an entry appropriate of particless interface, framework to the only an entry to protect and particle sections. It washing participants adjusted quarters, instead of constructing depicts indication.
Liu, Rong: Ding, Zhihua, Jang, Xir, San, Jing, Jing, Yanling, Qiang, Wei	How does experience impact the adoption willingness of battery dectric whiches? The role of psychological factors	2020	Battery electric ehickes : Experience Adoption willingness Subjective norm . Mittades : Perecent behavioral control	In control table intends to explore the biblineting (1) the description of the second	BEV	China	347 valid quanticrimativas	The December parameter photon in the adaption which years. BBC's December photon in the december photon in the photon DBC which must disk at the standards by biname angulares and DBC which must disk at the standards by biname angulares and DBC which was and the standards by the standards by the DBC which was and the standards by the standards by the DBC was angulared by the standards by the standards by the DBC was angulared by the standards by the standards by the DBC was angulared by the standards by the standards which DBC was angulared by the standards by the standards which DBC was and the standards by the standards which was DBC which and the standards by the standards which was DBC which and the standards by the standards which was DBC which and the standards by the standards which was DBC which and the standards by the standards which was DBC which and the standards by the standards which was DBC which and the standards which was an experiment DBC which and the standards by the standards which was DBC which and the standards by the standards which was DBC which and the standards which was an experiment DBC which and the standards which was and the standards which was DBC which and the standards which was an experiment DBC which and the standards which was an experiment DBC which and the standards which was an experiment DBC which was an experiment which was an experiment DBC which and the standards which and the standards which	The made values	Thated on previous shady matchs the transverse we included the factor of dividing experiences to assime the TPB model.	repolated differences and birth in adjustice saws, altitude that say the easing anywe extracting adjusted differences and have no difference of control of only for a difference of control of only sets of the particular distance of control of the particular distance of control of the particular distance of the particu	Names we shy dial-form survey into its symptimum and imposite program. The annual- may have control instations. In Marca Inform, can use on the properties of an endpower of the start of the start of the properties of the start of the start of the start of the start of the start of the start of the properties of the start of the start of the start of the start of the properties of the start of the start of the start of the start of the properties of the start of the start of the start of the start of the start of the start of the start of the start of the start of the start of the start of the start of the start of the start of the start of the sta

Authors	Titel	Year	Keywords	Research Question/ Aim	Type of Vehicle	Context	Sample	Hypothesis	Theoretical Framework	Method	Main Results	Limitations/ Future reccomendations
Xu, Guowei; Wang, Shinyong, Li, Jan; Zhao, Dingtao	Moirg towards sustainable purchase behador: examining the determinants of consumers' intertions to adopt electric vehicles	2020	Stimulus-organism- response framework - Dring experience - Perceived relative desteration - Perceived esse ofraie - Perceived risk - Adoption intention	Based on the stimulus- organizer response (GOR) Terrenzeit, the search atm to supplies two concentrations comprises regarding EVA (O) percented mixture advectage, provide all and all and percented mixture advectage. And the search and the search are advectage and advectage to the search and advectage.		China	n= 852	Orenersey EV doing systems particle defaits the provided defaits     detarged RNs, 10: Consumers EV parage explores particles defaits     sector and an article.     To consumer EV parage explores paraged defaits     to consume EV and any approximate paraged and an article.     To consume EV and any approximate paraged defaits     detarged RNs, the Consumers EV and any approximate paraged defaits     detarged RNs, the Consumers EV any approximate paraged defaits     detarged RNs, the Consumers EV any approximate paraged defaits     detarged RNs, the Consumers EV any approximate paraged defaits     detarged RNs, the Consumers EV adaption interface.	Simular approximation requires a literature. In the source data set to set the source of the source	ordenauroja Boncali mola savja a hystotnik keita I IIII IIIII IIIIIIIIIIIIIIIIIIIIIIII	In much acquired that one source (C) during expectence has a supplication grant where the provide statical accessible and promotest and accessible of the provide statical accessible acce	It is trace that as search characteristics offVy, such as price, while, quality, and antive, and external Context counts of divingent Nature, term of use angle), flights search. The search of the context external flight wave collected from the and other with the search of the search of the context external flight wave collected from the and other with the Down.
Yang, Ye; Tan, Zhonglu	Investigating the Influence of Consumer Behavior and Governmental Policy on the Diffusion of Electric Vehicles in Beijing, China	n 2019° i	electric vehicle; purchase behavior; Howard-Sheth theory; policy evaluation 1.	this paper investigates the uptake of EVs in Beijing. China, with a focus on the whole process of purchasing an EV, as well as the relevant policies.	EVa	China	n=360		Exacted Powerk-Sheft theory is used to the analyzer the whole process of EV purchang, which is divided in from transformed means, manely, "growed and Neglect-LP proceedin Autoritor", "Domation and Salection of Vahicles' and "Latage Evaluation", Furthermore, several "what", foreind Autoritor", "database quantify the influence of some typical EV-datab polices, including the license plans lattery policy and no table, constriction on battery electric whickes (BEVs). The		This paper relief to provide insight into the behavioral transitions of potential purchases in the whole process of EV purchasing, using the classical Howed-Shath theory, Based on the results from halvaload analysis cognitive with the information to main structural networks with hancory parameters asseed "half-of" controls were as to pic acplane the notion of different EV-related policies, as well as the according to the uncommonal program.	The limitations of this study and the future work are discussed as follows. First, in the questionnaire unney, young people and people with higher education levels were disperportionized surveyed, according to the comparisons between the distributions from our survey and the statistical yearhook.
Shankar, Amit Kunnari, Pooja	Exploring the enabless and inhibitors of electric vahicle adoption intention from salians' perspective in Indix. A view of the dual-factor model	2019	NA	this study explores the enablers and inhibitors of EV adoption intertion from the selfert perspective using a dual- factor model. The	- EV	Irdia	n = 278	111 States cannot be adapt For Yang and Yang Yang Yang Yang Yang Yang Yang Yang		is used as a posi-the precision or EV adoption instruct, whereas resistance to adopt is considered to be a negative predictor. The dual-factor model is used in this study to exclore sellers' EV		The study was confined to the EV market in bols. Therefore, to better generatize the findings of the analy, in each to registrated with EV markets in other counters, expectably in other energing and installations accounter and accounter of the study with longitudinal data could result rever stravesting results. This indicates that replic-acting this study with longitudinal data could result rever stravesting results.
Thogenen, John; Ebsen, Jones V.	Perceptual and motivational reasons for the low adoption of electric care in Dermack	2019	Reasoned action approach Personal norms Electio whichs Buying internitions Deretak	t ained to down a departing two perceptual and methodical leasers for the low adoption of ECs.	EV	The empirical study was carried out in Dermark in April 2017	in-depth interviews (n = 7) and a survey of a sample of Daria sample of Daria car owners (N = 228)		International Academic States (2000), No Associated Science	Angen Jahren, Januar Januar, Januar Jan, Jangu Hankan, Liu, Yu, Jiao,	A Note that Darahis har convert intention to by one CC presences with how attlaction baseds in CCs and kell more attractions to by one co-binding rand discovere with non-second presence difficulty in use and the convertibulity of the convertibulity on an attraction of the convertibulity on an attraction of the convertibulity on an attraction based attractions with the convertibulity on an attraction of the convertibulity on attraction of the convertibulity of the convertibulity on attraction of the convertibulity of the conver	It is leased on a cross- term of the second
Tiş JaiChe; Yang, Olan	Key Factors Musecing Consumers Purchase of Electric Veticlas	2019	electric vehicles; TPB; TAM; IDT; structural equation model	This paper takes consumers optimises of devices the balance in an extractive informations, and only parts the balance in a constraint informations, and an extraction of the extraction of the paper takes of the stress of the takes of the paper takes of the stress of the takes of the stress of the takes of the takes of the stress of the takes of the takes of the takes of the takes of the takes of the ta		China coastal areas as that is where the majority of electic whicks in mainland China are.	300 valid quasiformains were collected	hypothesis 1. Consumer attacks tourd siccie which is an angelicatly pacified angelicatly pacified many might pacified and the pacified many might pacified angelication angelication pacified many and the pacified many might pacified many pacified man	The second sec	TRI, This XMD, Saust on the Instant and the Mark Insights the Net Reserved control for model. This acts physical test housing opportunit for discuss of partial address of the Insight of the Insight of the Insight of the Net Reserved and control relationships were address of the instant of the Insight of the Insight of the Insight of the Insight of Insight of the Insight of the Insight of the Insight of Insight of Insight of Insight of Insight of Insight of Antonion (Insight) of Insight of Insight of Insight of Insight Insight of Insight of Insight of Insight of Insight of Insight Insight of Insight of Insight of Insight of Insight of Insight Insight of Insight of Insight of Insight of Insight of Insight of Insight Insight of Insight of Insight of Insight of Insight of Insight of Insight Insight of Insight of Insight of Insight of Insight of Insight of Insight Insight of Insight of Insig	According to the structural equation modeling (SEM) analysis results, (1) in terms of selectoral interfaces Consultance control out the resources magningle ID particulars discuss relations. In this indipart induces the structural equation is a structural equation of the structural equation is the structural memory and exceptions of structural gradients and the selector is the balance at interface discuss the structural equation is a structural equation of the structural memory and exceptions of structural gradients and the selector is the balance at interface of the structural equation of the structural equation is the structural equation of the structural memory and exceptions of structural gradients at the structural equations with the process structural equation (structural equations) and equations of the structural end structure of the structural equation is the structural equation of the structural equation of the structural equation is the structural equation of the structural equation of the structural equation of the structural equation of the structural equation of the structural equation of the structural equation of the structural equation of the structural equation of the structural equation of the structural equation of the structural equation of the structural equations of the structural equation of the structural equation of the structural equation of the structural equation of the structural equation of the structural equation of the structural equation of the structural equation of the structural equation of the structural equation of the structural equation of the structural equation of the structural equation of the structural equation of the structural equation of the structural equation of the structural equation of the structural equation of the structural equation of the structural equation of the structural equation of the structural equation of the structural equation of the structural equation of the structural equation of the structural equation of the structural equation of the stru	Da to trier end reaconst limitators, this study only collected quantizensite from casaid areas in Mariana Dhan, Henner, Lecaus of differences among affects rayons in Mariana Dha, people in after anyons my hold offerent extrems place for large of this study. Fixer meanthest on and an presente student and the student student in production of the production of the presente student and casa.
Simsekoglu, Ozlem; Nayum, Alim	Predictors of intention buy a battery electric vehicle among conventional car drivers	2019	Battery electric vehicles Perceived accident fisk Knowledge Perceived car attributes Theory of planned behavior Norway	The present study examines the role of percented acciden- kin, knowledge, providend or antifolders, adjes- time nom and percended behavioral control, together with demographic additional control in the study of the study of the control in the study of the study of the study of percented accident risk, percented control attracts. (PE oc- tacid format, and the present study is to examine the role of percented content risk, percented control attracts, and there is a study of the percent demographic workless in predicting framework to buy a BEV attract of an attracts.	BEV	Normay	nn 205 corvertional car drivers	Alfreigh the seads of the histochical regression analysis indicates no direct effect edge along BEVs on the interaction to log a BEV. Buy may have induced on the meeting via the provided our attributes reflecting bundle of BEVs.		First, a procipie composer analysis (PCA) was conducted to latently die dimensional anticutor of the term management cover affitzbase of ballity electric care. Second, a Nareenka Indigite appression analysis was performed to second, a Nareenka Indigite appression analysis was performed to investigate the predictors of internitorie to buy a BEV among the consistional car divers.	Although series demonstration for all and and althouse waited in BEV adaption have been executed adaptionation provides and adaption of adaptionation. 2010 Optimies Rever et al., 2010 and executed (Assemble Karver, 2017) Replaced in Stationation. 2010 Optimies Rever et al., 2010 adaptionation of the second adaption of a static approximate provides reads, and and the Despeets ranks among the Reverse adaption of the static approximate provides ranks, and adaption of the states. The second party second parts and ranks approximate provides ranks, and adaption and the Reverse adaption of the static approximate provides ranks and adaption of BEV as any second and states. The provides reads and the REV and making adaption of BEV as all y decreasing the provides provides and a state of BEV and making adaption of BEV as y ly decreasing the provides provides and the stated.	
Haustein, Sonja; Jansen, Anders Fjendbo	Factors of electric vehicle adoption: A convertional and electric car users based on an extended theory of planned behavior	2017	Attitude; electric vehicles; intention; personal nom; subjective nom	This paper examines these assumptions based on online sur- ory conducted in Demunik and Sweden among BEV users and conventional whicle (CV) users. The	BEV	Denmark and Sweden	BEV users' (n D 673) and corvertional vehicle (CV) users' (n D 1734)	The attluctual factors included in this study were based on the TPB	h nagenation endernes. Prive dall'et a card collectione to scalaportante as 184 vir nonticel tassical i la card and the first of prive task and enderness to scalaportante and the strange of the spectra of the most behave and end by respective, and EV respective.		An O can be specified with the end of the SN part in the rate and particular the trans of interface, while the specific of the SN part is the rate of the SN part is the rate of the SN part is the specific of the SN part is the	
Warg, Shanyong: Li, Jan; Zhao, Dingtao	The impact of policy measures on consumer intention to adopt electric whicks: Evidence from China	r 2017		This study devides performances in the most study per- todamic interest performances, information periods including and performances, information periods including and performances in the study of the common to adding the current performance and the monotonical do commons' and entry test of the monotonical do performances and entry in the manufacture of performances and entry in the manufacture of performances and entry manufactures in contrained difficult of performances and enter- commonstration of performances and enter- mances and performances in the performance and the enterprism of the performance in the performance where a generate a species to improve current performances where a generates the performance in adding the per- mission of the performance in the performance in the performance in the performance is an enterprism of performances.	EV	China	324 useable responses	Hypothess 1. There is a paction missionally between fruncasi incoming poly measures and EV adaption interiors. Hypothesis 2: These is a paction distribution package measures and EV adaption interiors. Hypothesis 3: These is a paction distribution package of EV adaption interiors. Hypothesis 4: These is a paction distribution package of EV adaption interiors. Hypothesis 4: These is a package and package of the constant and EV adaption interiors. Hypothesis 4: These is a package of the package of the adaption interiors. Hypothesis 5: Evidence of company adaption of the adaption interiors.			The works of a songe of S24 regencherins suggest the first acating of polysy measures are pathway singeplicitly violated to EV adaption reservice, and commences poly measures are the mean minimum of the songest singeplicit and adaption of the songest singeplicit and adaption of the songest songest singeplicit and adaption of the songest singeplicit and adaption becomes the polymeration of the initial adaption of the songest songest songest decomes the polymeration of the songest polymeration of the songest songest songest decomes the polymeration of the songest polymeration of the songest songest adaption in the polymeration of the polymeration of the songest polymeration of the songest songest polymeration of the polymeration of the songest polymeration of the songest polymeration polymeration of the polymeration of the songest polymeration of the polymeration of the polymeration of the polymeration of the polymeration of the polymeration of the polymeration of the polymeration of the polymeration of the songest polymeration of the polymeration of t	Prady, Ro massesh focused on consumers adaption infertion ratios than maked adaption habitation. Just Secondly, Ros massesh didn't distinguish the types and tancels of EVs
Jansson, Johar; Pettersson, Thomas; Marrberg, Andrea; Branhund, Runie; Lindgren, Urban	Adoption of alternative fast whicks: Influence from neighbors, family and coworkers	2017	Adoption Alternative faal whicks (AFVs)	The transmission and access soft horselection of alternative structures (PPA). We use additional distribution of the satisfabled order to the social system and theorem of the satisfabled order to the social system and theorem of the satisfabled order to the social system and theorem of the satisfable of the social system and the satisfables of the social system between the social system and the social system of the social system of the satisfables of the social system of the social system of the paper is the social to the social system of the paper is the social system. Although the social downers is extend to APV adoption. Although		Sweden	5,610 Golts made up the sample -> 1,600 wee AFVs and 3,920 CVs (gasoline and dissel)	N	We use diffusion of investors having and the autilitation from the first social system and interpretated influence play importent class in adaption.	In order to weakly a the influence of the first social domains longified in the second second second second second second second second methodological divisions are mecasary frequely, discoption de access second second second second second second second second second second second second second second second second second second second frequency second second second second second second second second seco	In super primely a single carbon to the 47 visibility is not high registry to the single carbon to the single c	Another limitation of our study statings for the sociation's prove of the module. Many other hands not are not included in a module, due to finishative in the data set, might be influential as well. For assimption of the social and the social and the social constraints of the social and the social of the social statistical and the social constraints and the social statistical Color by assistants of social constraints and the social constraints and the social color by assistant and social constraints and the social constraints and the social color by assistant and the social constraints and the social color social and the social color social color social color social color social color social color social to a social color social color social color social color social color social and address to possible to be for the social color social color social color social color social and address to possible to be for the social color social color social color social color social color social address the data social color social address to color social
Schmolkus, Finricika, Math, Kistin, Kiems, Josef F.	Direct experience with hatray electric which electric which exhaust a statutor and an exhaust exhaust a statutor and purchase interfion	2017	Battery electric whicle Experience Theory of planned behavior Acceptance Teat trial Colline survey	The presert research contributes to the greation of what wile dress experience plays in acceptance of BEVs.	BEV	Gemany	(1) an ceitre survey (N = 280) and (2) a 24- h faid text (N = 30).	Contracts count based on 178 with which experience included		The entropy and experiments, having the expected address of the charter of the expected and the expected address of the charter of the expected address of the expected address of the expected address of the expected address of the	Both trackes shows a seriest experience-based efferences in extractors of BEV effectses, stitude and produces intens tion, with most BEV attributes being exclused more patiently when people had BEV end produces. Provide the state of the seriest series and the seriest seriest seriest seriest and produces the seriest seriest seriest seriest seriest seriest seriest seriest seriest produces the seriest seriest seriest seriest seriest seriest seriest seriest produces the seriest seriest seriest seriest seriest seriest seriest seriest seriest produces the seriest seriest seriest seriest seriest seriest seriest seriest produces the seriest seriest seriest seriest seriest seriest seriest seriest produces the seriest seriest seriest seriest seriest seriest seriest seriest seriest seriest seriest seriest seriest seriest seriest seriest seriest seriest seriest seriest seriest seriest seriest seriest seriest seriest seriest seriest seriest seriest seriest seriest seriest seriest seriest seriest seriest seriest seriest seriest seriest seri	but many had only driven a BEV on one occasion.

# Kathrin Monika Buhmann

Authors	Titel	Year	Keywords	Research Question/ Aim	Type of Vehicle	Context	Sample	Hypothesis	Theoretical Framework	Method	Main Results	Limitations/ Future reccomendations
Skippor, Stephen M.; Kinnar, Naäle; Lloyd, Louise; Stannard, Jenny	How experience of use influences mass- market divers' willingwass to consider a battery electric whichs: A randomised controlled trial	2016	Electric vehicle Consumer Adoption Randomis ed controlled trial Symbolic Performance	1 New for MMCDs allergin to cruster having a EVD min or second brack or as, a is Autom of its analize may an alty draugid startor? (2) New 3 MMCDs and the drauge of antion? (2) New 3 MMCDs and the drauge of antion equivalent CC card? 2) MM synthetic meaning is MMCDs antibas to EVD? 4 New short is antional and MMCDs and the ST MM synthetic meaning a MMCDs antibas to EVD? 4 New short is antional and MMCDs and the ST MM synthetic meaning a MMCDs antibas to EVD? 5 Socia conguly theorem gascal starting and hypothetic meaning altitude to EVD synthesis constants in the synthetic meaning altitude to EVD synthesis constants in the synthetic meaning altitude to EVD synthesis constants and hypothetic meaning altitude to EVD synthesis constants and synthetic meaning altitude to EVD synthesis constants and hypothetic meaning altitude to EVD synthesis constants and	BEV for experiment EV in literature research	h	nandomiaed controlled trial with 395 mass- market consumer ditvers	vr.1. Periogenital velocities has consistent mange all EVV as a new such in the located and consiste there discussed and discussed and and and and and and and and and an	Sat Corput, henry process the process are produced what any product man-log are compared in principal density of the product and product and product and product and the product and the product and the product and the product and prod	We study was conducted as a redunited controlled trial (PCI). In RCI and e1.2 2 and 2 an	Support acting the performance of the BEY receiving high years to d the source/color due without the baseless in BEY default after ages being, people duy the weight of the BEY concentrations are not. The participant affaiting to costate a short require BEY was then a set output, but when the BEY costate is as a simily provide a short require BEY was then a set output, but when the BEY costate is as a simily and d people after the set of the set output, but when the BEY costate is a similar diversity of people and the BEY the secular binary people whe had driven a motion BEY responder any positively to the driven approximate.	The next shad for investment shows not workle us to their which inferences about spatial by fixets, earlier them means markets. Construct data, since the susge patients, goals segreded by which us, not algopathole to traid cost and state of the patient of the state of the state of the state of the state of the state of the state of the state of the state of this study was the relatively short duration of the usage experience.
Sajjad, Aqaa; Asmi, Fahad; Chu, Januun; Armar, Muhammad Azfar	Environmental concerns and switching toward electric whickes: geographic and institutional perspectives	9 2020	Electric vehicle . Switching intentions . Push-pull-mooring . Institutional theory	matamine cr/ The study acposes the selecting interactions dyscopie from modernoor devices to solucions devices by integrating publics modernoor devices to solucions devices by integrating publics constrained and the selection of the selection of the devices and interaction of the selection of the selection devices and thermolecular selection and the selection devices and the selection of the selection of the devices of the selection of the selection of the devices of the selection of the selection of the devices of the selection of the selection of the period of the selection of the selection of the period of the selection of the selection of the period of the selection of the selection of the devices of the selection of the selection of the period of the selection of the selection of the selection of the period of the selection of the selection of the selection of the devices of the selection of the selection of the selection of the period of the selection of the selection of the selection of the devices of the selection of the selection of the selection of the devices of the selection of the selection of the selection of the devices of the selection of the selection of the selection of the selection of the selection of the selection of the selection of the selection of the selection of the selection of the selection of the selection of the selection of the selection of the selection of the selection of the selection of the selection of the selection of the selection of the selection of the selection of the selection of the selection of the selection of the selection of the selection of the selection of the selection of the selection of the selection of the selection of the selection of the selection of the selection of the selection of the selecti	EVa	China	380 response	His Endorment guily affects subchig relation. His Bits regulate endorment effects subchig relation in Advantian anticularea positivity affects unching terrefore. In Monrol law affect and advantiant and the protocol March Robards guilt and advantiant and advantiant Addit individual gues bahani. Hi Monrol placts moleculars america.	nom manne i internet i	The autimetry is appropriate research model, as discussed in the product interface, and the advectory leaguest model (see [CEM]) with the support of AMOS (See 2014) and the advectory of the advectory of advectory (SEES) is discussed taket to leading dust of their the SEE or current actions complete the committee of a confinance (based in a current action) complete the committee of a confinance (based) is examining the moderating effect denses - ing constructs. Subsection	The steppad famesok applice monty as the noti influential factor blowed by consulte evidences may plucine and evidenmental quark from pack learns. The field of equalities evidences means without performance of the steppad learns and the steppad learners are applied on the steppad learners steppad learners strongly and significantly upplies grant balance. Furthermon, monte moltestes the address detections and the steppad learners are address and the steppad learners and the steppad learners are stepped learners and the steppad learners are address and the steppad learners are applied learners and the steppad learners are address and the steppid learners and the steppid learners and the steppid learners are address and address and the steppid learners and address and the steppid learners applied learners and the steppid learners and address and the steppide toppids, are takened learners and quark steppid learners and the steppide toppids.	
Yan, Qingyou; Qin, Quangyu; Zhang, Mejuan; Xiao, Bowen	Research on Real Purchasing Bahavior Analysis of Electric Cars in Beijing Based on Structural Equation Modeling and Multinomial Logit Model	2019	electric cars; theory of planned behavior; structural equation modeling multinomial logit model; purchase intertion; neal purchasing behavior	The main purpose of the current study is to explore the key likelon inducering potential customers' actual purchase of electric cars	EV	China	537 valid questionnaines	H1. The more patiles the commune' attlacts towed decidic cars is, the stronger that particular interim of decidic can and schall particularity behaver, h1. The subjective owner of communes as patishing visual to the particular that the subjective owner of communes are particularly visual to the particular that the subjective owner of the subjective particular the subject that commune particular behavior commits as patishing induced to the particular strength that milliones to particular decision and actual particularity behaver. The them milliones to particular decision and actual particularity behaver.	The (Theory or names to ensuee) if leasting the sense senses to the sense of the sense of the least of the least developed on any control to the sense of the least developed on any control to the sense of the least of the sense of the least developed on the sense of the sense o	SIA Showard Equation Making and MAL, Makhamul Log Maka Making and Sharing Kang Making Mang, Sharing Malaya Making Mang, Sharing Mahang, Mang Malaya Basas on the garange bahang mang mang mang Mang Mang Mang Mang Mang Mang Mang Mang	The results show that positive attributes have a significant positive effect on actual purchasing bahavior, while, conversely, negative attributes have an adverse impact	Au to the concentration of sample data in Reging, there may be certain selection biases to some extent, which make to variant promotion binded in the posses of analysings the influencing blocks of the scalar portability of detection can, are able to lar set as concentration bits of the scalar portability and selection of the able of advection of the scalar set of the scalar portability of the scalar portability of portability of the scalar set of the scalar portability of the scalar portability (Revert block) detections are used as the name of the scalar portability of detection of Speak, which will also have devise detects on the actual portability blocker of detects can
Higuetas-Castillo, Elenc, Molinilo, Sebastian; Andres Coos-Stothinik, J.; Lisbana-Cabanilas, Francisco	Perceived Value and Customer Adoption of Electric and Hybrid Vahicles	2019	perceived value; sustainable mobility; Spain; electromobility	This study drived to improve the overal understanding of Sector Solutions of Institutes to adapt EM sprone. The size of the sector to be improve anomaly too help sprone. The size of the sector the sector and the sector adapt sector to purchase an EM which is figure, building	adoption of electro mobility (EM) options	/ Spain	404 consumers in Spain	Hypothesis 1(H), Persiend guidry uses with tware strengther positive impact on hypothesis 2(B). Persiend entotechnic and these a superior positive impact on hypothesis 2(B). Persiend entotechnic and these a superior positive impact on hypothesis 1(B). The provide the superior hypothesis hypothesis hypothesis and the hypothesis 1(B). The provide hypothesis h		Including stability of directs can include again molecular days of molecular days of molecular days and a stability of the measures was evaluated to its stream consistency molecular. Contention again (CA) and composite website) (CR) includes: Contention again (CA) and composite website) (CR) and contention again (CA) and composite website) (CR) and contention again (CR) and CR) and CR and CR PERVLs search hard dimensions on constant attitudes, recognising the locational EM which performance dimensions.	The weak of their study invested the encoderal issues, product prices, which is notive and the sequences of	tha fact that the research was calified out only in Spain
Wolf. Stellaris; Madener, Renhard	Drisen by change: Commercial dinesa' acceptance and afficiency parceptions of light-oday electric whichs unage in Germany	2019	Electric vehicles (EVs) Driver acceptance Cormercial EV fleet Driver's dificiency parception Germany Technology Acceptance Mode	Spronchurch groups cross sectored usawg to Dautich Park any Charlen profit of constraints of the Dautich Park in the profit of constraints of the Dautich Park in the Dautic of constraints of the Dautich Park Park and Resident and State State State State Charles and State State State State State State and State State State State State State State and State State State State State State State State State State State State State State State State State State State State State State State State State State State State State State State State State State State State State State State State State State State State State State State State State State State State State State State State State State State State State State S	light-duty e- vehickes (LDEV	a) Cermany	n=86 responded	We hypothesize the the genere the delaw' need satisfaction with LECIN is, the hypothesize that percented distancey of EV unage is.	Technologic sequence model & Distance of Investigate (Control of Section 1998) (Finder	We use a Principal Component Analysis (PCA) to confirm the construction of the UDDM.	Name as EVG, we be directed by the end of the PCO-emproyment to be a significant deal to the second to the second by advancent large and the end of the PC advancent large and the three advances advances to be where to be obtains. Now importantly, and of the three advances	Files, I been temperate limitations in cases where almost have not and effort ("On at Cases almost being time coll become, the state-instead of the data – a limit largely and and associations – thin the separately prover of the school
Xu, Yosing Zhang, Wenyu, Bio, Haijaru Zhang, Shuai; Xiang, Ying	A SEM-Neural Network Approach to Predict Justioners' Interiorito Justioners' Interiorito Daniska Stategy Electric Vahiclas in Dinnis Zwijaleg Province	2019	battery electric wehicite; purchase e interaction; model; equation model; equa	This analy helps target and plan marketing and policy landline to provide the same of BFVs, and marking teaches concerning conteneurs prochase in earling teaches concerning conteneurs prochase interface and the teaches concerning conteneurs and teacher (THD) model.	BEVs	China. Zhejiang Province	382 surveys completed	Pil Oversener at details has a significant and salas affect as that barrels to probable BCV. VE: Proceeded balances come fails a supplicant welf parallel on their interactions (parallel BCV, VE) parallel balances and parallel balances of the supplication of the supplication balances of the interaction of the supplication balances of the supplication of the supplication of the supplication balances on the interaction (parallel balances) and parallel balances of the supplication of the supplication of the supplication balances of the supplication of the supplication of the supplication balances of the supplication of parallel balances of the supplication of		In the stage sequences have the applied first back, First, the EURo MI EURO (and the sequence of the stage), First, the SLEW of the stage BUT (and the stage) and the stage stage of the stage	In total analyses much term the SEA means of the bitron that have expected the customer proteins and instant of Bitry. The second phase, the monitodia exploration and proteins a distribution and instant of the Bitry Bitry Bitry Bitry Bitry Bitry Bitry	peticity, period al halvaland control, halped nom, watercontrol performance, price ana, NMP, and may also consumer literation by partners BINs, which as not discussed in the search Fuser marked consumer literation by partners BINs, which as not discussed in the search Fuser marked social report the interaction standards to optime and analistic a most their a non-applicable Searchy. It is study only considered consumes in 2 Bajoing Persines.
Noal, Lance; Sovacced, Benjamin K.; Kaster, Johannia; da Rubera, Gastardo Zinizua	Conspicuous diffusion: Theotzing how status drives introation in electric mobility	2019		Indeed an entering of the section of	EVa	fee Nordic countries of Demmark, Finland, Iosland, Norway and Swedan	227 semi- structured expert isterviews with 257 participants + 8 focus groups with a total of 50 participants		Valence noting of complexes consumption and Roys's diffusion of investigating a new inclusional unition, which which responses a distance Dataset of constants Energies		We for the comptions diffusion can explain probab failure and cannot successe of electric solution allows particle comparisons diffusion is particularly appropriate for the diffusion of workle-related particular diffusions comparisons diffusion is and the solution of workle-related memory and the solution of the solution of the solution of the solution of the probab diffusion of the solution of the solution of the solution of the solution comparison of the solution of the solution of the solution of the solution of the the factors and the solution of the solution of the solution of the solution of the solution of the the factors and the solution of the solution of the solution of the solution of the the factors and the solution of the solution of the solution of the solution of the the solution of the solution of the solution of the solution of the solution of the the solution of the solution of the solution of the solution of the solution of the solution of the solution of the solution of the solution of the solution of the solution of the solution of the solution of the solution of the solution of the solution of the solution of the solution of the solution of the solution of the solution of the solution of the solution of the solution of the solution of the solution of the solution of the solution of the solution of the solution of the solution of the solution of the solution of the solution of the solution of the solution of the solution of the solution of the solution of the solution of the solution of the solution of the solution of the solution of the solution of the solution of the solution of the solution of the solution of the solution of t	Is prepared that complexices consumption characteristics should be included in laws difficution studies, in an example, september you will address mounts. The second studies are also as a second studies and the second studies and the second studies difficute studies that the type of products, the prevander complexices, and these in many address to the second studies are also as a second studies and the second studies and difficute studies in the second studies. The prevander complexication and an experiment and the second studies and a second studies are also as a second studies and difficute studies and the second studies are also as a second studies and difficute of a intervation that has already complexed the difficute process.
Noal, Lanca; da Rubera, Garardo Zaraza; Soxacool, Berjamin K; Kaster, Johannes	Fear and loathing of electric vehicles: The reactionary metoric of range anxiety	2019	Electric vehicles Range anxiety Reactionary rhetoric Diffusion of innovation	We scatter array awakity through Prischman's Relation de Relation, wich hopes the conservative toos may oppose charge by propaging these wilked to populy. Jaw array, and tolk or metal or a ford Doos range awakity, and tolk or metal or a ford Doos range awakity densities a through the set of the states of metal point of the set of the set of the states of the states and the spectra or and the states and the spectra or and the states and the spectra of the set of the states of states of the states of the states of the states of states of the states of the states of the states of states of the states of the states of states of st	EV		227 semi- structured interviews with expense at 201 institutions, a survey with nearly 5000 reapondents, and 8 focus groups	It this space we alkabase on this segment to demonstrate that may arrange, a planar particle, neutral in strate, We again the regramment alkabas interceal agreement the communities and matching issues on consid- tions in terceord agreement to common use and matching issues on consid- by a tudential or psychological con-struction of large another.	Regarding London Caracity and C		We conclude with a reasonization of the policies guards to assuign respirated barriers, which a con- paration of regression gas a related as assuits end in during a mellitate or indicate, as well as both regressions of dilation barriers and association of an age anniary to density from and extending the Balance of Reaction, can plemating the count tactivities and psychological bases easily in	
Nordlund, A.; Jansson, J.; Westin, K.	Acceptability of electric which aimed measures: Effects of nom actuation, parenived justice and effectiveness	2018	Norm-activition Beliefs Transportation policy Acceptability Electric vehicle	In this study a model was applied on consumer acceptance of commonly implemented EV flocused measures.		Sweden	EV ceneti=41%, n=494; AFVnon- electric owners=32%, n=388; CV owners=26%, n=312		The model based or a communication process as defined in the Value Build Mark Terrory and the Mark-Andelian Mark Terrory and the Mark Andelian Mark Terrory and the Mark Terrory	The order of the wateries in the proposed model is based on the processing processing WML and VBM models.	The totals for a control of a process of memory paragraphics in these a parties whence and hard of analysis of the stand paragraphics and the total paragraphics in the set parties whence and the bit and devices the standards of the processive places and the standards and the standard standards and the standards of the processive places and the standards and and a device when the standards of the special and analysis of the standards and and a device when the standards of the special and standards of the standard and and and and the standards and the standards of the standards and the standard difficult standards and the standards of the standard and and analysis of the standards and standards and the standards and the standard difficult standards and the standards and the standards and the standard difficult standards and the standards and the standard and anneas a standard the standard difficult standards and the standards and the standards and anneas and the standard and anneas and the standards places and the standards and the standards and anneas a standard the standard and anneas and places and the standards and anneas and the standard anneas and the standards places.	The study focusate entroly on pull measures, and beginning with pull measures that are perceited as autointy high is purposed. The second study of the second study o

Authors	Titel	Year	Keywords	Research Question/ Aim	Type of Vehicle	Context	Sample	Hypothesis	Theoretical Framework	Method	Main Results	Limitations/ Future reccomendations
Du, Hubin; Liu, Diyi; Sovacool, Benjamin K.; Wang, Yusu; Ma, Shoufeng; Li, Rita Yi	Who buys New Energy Vehicles in China? Assessing social- psychological predictors of	2018 p	factors Theory of lanned behavior Low- carbon awareness	This paper investigates the saferice of social-psychological factors in explaining why div-wars purchase (or bal to purchase) New Empry Vahiciae (Novia)—including hybrid electric whichae, battery electric whichae, and had cal detric whichae. In Orbina Finst, we show how social-psychological factors can east for divert diversities.	NEV	Tianjin, China	n=811	we posit that subjective norms are storegly correlated with pro-environmental behavior. We propose and test an estanded Theory of Planned Behavio for (TPB) research model which includes percent norms and generater ploties to a summa NeV purchargin	Theory of Planned Balacion - extended	A quastisonnaise measuring site dimensions (including attitudes, explocities own), parcialand balanceuronic, paramatin mens, toxe- cation revenues and policy) was distributed. Comutation analysis and Netrarchical multiple regression analyses are applied	We present three main findings. First, there is an "assertess-balaxier gap" whereby loss-carbon assertesis has a sight moderating where or purchasing balaxies are psychological letters. Second, end and an end of the second s	
Man	purchasing awareness intention, and policy		China	con arect and notice imparted on purchasing partners, two central research questions: (1) what are the major factors affecting intentions to purchase NEVs, and (2) how does low-carbon awareness affect those factors?				intensions		We categorize participants based on their engagement in technology- priented or pro-amironmental lifestyles. We explore participants'	adaption to view checky viewcce, which can provide search parameters and paramete	
Axsen, Jonr; Caima, Josh; Dusyk, Nichole; Goldberg, Suzanne	What drives the Pioneers? Applying Heatyle theory to early electric whicle buyers in Canada	2018	encles Early adopter	Our study uses semi-structured interviews with a sample of 17 PEV Pronears to explore consumer behaviour and motivations for buying and using PEVs through the larss of Missyle theory.	plug-in electric vehicle (PEV)	Vancouver, Canada	17 PEV Pioneer participants	In sum, it is better to interpret our qualitative reades as hypothesis generating (or accessing offlever categories) rather than hypothesis usarg (or making conclusive assessments above those categories)	In several trade protocols that it form and convey self-denity? We acylain that fastigs the mony product a comprehensive wire of converse processions, can account the tradesquery in consumer modulation, and do scoles the potential for reflective interaction between technology, so-call protocols and indexiand laterby.	functional, symbolic and social minimations willing to PEV purchase driving partiesm, public charging usage, and intervest in a controlled charging program	Neaver, includences week, zeme consequencing with participants' likely wergement: for warrying, angeiness that regregation possible variables and the second second second second appears of PV adapa. As created back, second second costs in this study were halfly cost- isatione access at local filescipie segments, including entriciation for the possible sequences of PEVs (and EVF) a particular, increased lowearch of PLOs, explained access and PEVs (and EVF) a particular, increased lowearch of PLOs, explained access of the possible controlled charging.	the fact that these insights are drawn from a small sample size from one particular region our research darys in ort meant to produce generalizable nexibs. Rother, we attempt to access a range of categories and perceptions that can help nessencess and stakeholders to batter understand Provens
Mohamed, Mostaz; Higgins, Christopher D.; Ferguson, Mark; Requis, Weaberb J.	The influence of vehicle body type in shaping bahavioural intercion to acquire alectric whicks: A multi-group structural equation approach	2018	Electric vehicle doption Vehicle body size Multi-group structural equation model Theory of planned behaviour Attitude	The study presents is multi-group inscalar equation modules aerosistic to biderly differences in the instead of instead of the study of the study of the study of instead of the study of the study of the study of the register at a group is in Canada. In the inspect, the present to by dataces the work of register at a group of the study of the study of the register at a group of the study of the study of the study of the register of the study of the study of the study of the register. It is study of the study of the study of the register of the study of the study of the study of the register of the study of the study of the study of the study of the study of the study of the study of the study of the study of the study of the study of the study of the study of the study of the study of the study of the study of the study of the study of the study of the study of the study of the study of the study of the study of the study of the study of the study of the study of the study of the study of the study of the study of the study of the study of the	EV	Canada	15, 392 households	The model is focupit to set an different hypothesis: In the set of the set o	parental EV adjution on a scheder demonstrate. The way of Perseut Behavior. The study measures the scheder demonstrate domains and the scheder demonstrate income scheder demonstrate domains and the scheder domains and the scheder domain address and the scheder domains address and the scheder domains and the scheder domains address and the scheder domains and the scheder domains address and the scheder domains and scheder domains and the scheder domains and scheder domains and scheder domains and scheder domains and scheder domains and scheder domains and scheder domains and scheder domains and sched	A structural equation model (EEM) is utilized to querely the underlying teleformic places and the terre constants.	had similar intensit in environmental motivations, but differed in their technology-selated motivations.	I social la interesting to see further andysis of their indicates and minishake sortes and which yes activate by some sortes of the sortes such as last cast, generaterate incretes, when them, and software the source sortes and the sortes sortes are associated as a software to the source sortes and the source sortes are associated as a software to the source sortes and the source sortes are associated as a software to solution of the source sortes and the source sortes are provided as a solution provided as a solution of the source of the source source and the source source source source and the source source source and the source and the source source source and the source source source and the source and the source source source and the source source source and the source and the source source source and the source source source and the source and the source source and the source source and the source and the source source source and the source source and the source and the source and the source source and the source source and the source and the source and the source and the source source and the s
Fry, Arry; Ryley, Tim; Thring, Robert	The Influence of Knowledge and Persuaation on the Decision to Adopt or Reject Alternative Fuel Vehicles	2018	vehicles; difusion of movations; adoption	This paper examines the induced of knowledge and provision on the decision to addyce registed attenuative law athicities, a most and original application of Rogers' Theory of Diffusion of innovation Diffusion of innovations of bifusion of innovations that are decision to addpt or special attenuative and which are special attenuative and which are special attenuative and which are special attenuative and which are	AFV Alternative fuel vehicles (electric vehicles and hydrogen fuel cell vehicles)	цк	413 households (suvey conducted in 2013)		Regars Theory of Diffusion of Invocations (5) that has been applied to this alternative four level- cies study, and proteignly the Invocator-Decision Process model within the theoretical formerout. It is the Involution-Decision-Process model that focuses on how an invocation decision is inflamened by the perceived neurons. If the invocation and the associated uncertainty that altiess as a consequence	The survey quastionnairs wais disigned according to the binotation- bocision Process Internentsky, and a series of five-point Libora scale antitudinal statements were incorporated. Two dishiety methods wais use utilised. Facet-blace was the preferred method due to the quality control that it allows, while the call-and-collect method was used if the supportent was willing to participate but could not spend the time at the paint of contact.	Is confirmed that respondents have limited traveledge of alternative buil vehicles and perceptions have like In the development of negative attitudes towards them. The reasons largely raises to three problems alternative fait vehicles, which confirms the a concented attitude is negative to inform the general public about the bandhis alternative likel vehicles.	An understanding of the role of optimics leaders cloud be batter developed Another transaction creates the to broas on the potential adoption of alternative load which an origin televent younger opposition segments. Marke studies must continue to monitor the diffication of alternative load whichles,
Ashmona, David P.; Pojari, Dorina; Thoreaa, Rosalla; Christia, Nocoda; Tyler, Nicholas A.	The symbolism of 'acco cars' across national culturas: Potential implications for policy formulation and transfe	2018 f	Symbolism Hybrid cars Electric cars National culture Latent motivation Policy transfer	Through qualitative thematic analysis, this study utilises the of Moldaed's cores-cultural informs – power differential and individualian waves calefoldiar – to develop and core currently writes between the colload culture – Angle, Netro, Correction and Soot Asian L as doe ablemates how observed synthesis qualitative differences may influence and the process does of the search is to assess the symbolism of does out in maged cisis in this and POInts to asses the symbolism cultural beniers in places which may Moler their abgrion.	Toyota Péus	Anglo, Nordic, Confucian, South Asian	total of 48 interviewees	1. Ec con presentario protein synthesis rubus - 2. Ec con presentary material and a rubus - 2. Econ consulting regulary instrument adultation adultatio	with the goal of the cognition of theory.	Thematic analysis works by adhoading vooling," blocks of interview Bark, Is a "Parties" The hierars to be explored darks directly for the Holdsale (1941) parties directly darks of contextum versus indefaultion (COLLIND indices, doorblock adding: The	The forting mean ensurements that for extent programs in the PCINIndebuildent counter, in provident the signates the provident system of extended by the end of the program of the site of the program of the	In terms of those reasents, the sampth of the differences in coding density and spaces for the ten- instrument cultural cultures in the sample of the same. The same sample of the same most fact to conset the foldings into actuational sample of the same term is a problem production and code calls to conset the foldings into actuational sample of the same term is a problem production and code calls to conset the foldings into actuational sample of the same term is a same term and the same term and the same term term is not in the off to the type with a same problem and the same term and the same term term is not a the same term and the same term and the same term and the same term and the same term and the study.
Adnan, Nadis, Nordin, Shabrina Met, Amini, M. Hadi, Langou, Naseabullah	What make consumer sign up to PHEVs? Predicting Malaysian consumer bahavior in adoption of PHEVs	2018	Consumer behaviour Adaption Environmental conciem Hypatholic discourting PHEV Empirical study	In order to forecast the calcumar's interfactor to adapt PPCV by using the advected barry of glucous blankskick. Thus, PAs table is a setting of a with the sain to use the interface of provide blankskick. The provide the the construction's consumption blank-sized, Aper Tem Thus, advected barry of provide blankskick and the the theory of consumption blank-sized, Aper Tem Thus, which all controls are a set advected to the theory of consumption blankskick. The consumer adaption of the provide barry of the set of the theory of constant of displays. The standard constraints the constraint adaption of constant of displays. This standard areas a scattering the adaption of the PPEV constraints of the providence in the control of the PPEV constraints.	Plug- in Hybrid Electric Vehicles (PHEVs)	a Malaysia	403 respondents	11 conserver, a solitor as have a specificat data in a revenuence have been former as a specificat data as a period and a solitor of the s		The data was coded in SPSS 22.0 The satisfact methodology practice for the purpose of the empirical investigation used was the second generation multivariate model which is known as (SEM) structural equation modelling (Fornal, 1982).	The empirical solutions using the PLS insertigation expands from all four construction, subjection more, and the solution of the product has inserted sounds the balancian community interface to indep PPDVs AI bases for imple constructions are applicably producemental by their sequences are extended in construct. Whereas, many solutions are applicably producemental by their sequences are extended in constructions. Whereas, many solutions are applicably the solution of the solution of the solution of producing the Manyakan community interface to adapt PPEVs. For	For Name study, grounded by the detained outcome, without explain the implication amend at premoting the PAEY adaption. Wheneas, the tandy creation a small adaptic scale and the constrained satisfully test- ing at its ordinate the granulatation. Additionally, the broadedge data straided to a scottinged in more detail in further noiseach. The
Han, Liu; Wang, Shanyong; Zhao, Dingtao; Li, Jun	The intention to adopt electric vehicles: Drive by functional and non- functional values	n 2017	Electric vehicles functional vehasis Non- functional vehasis Attitude Adoption intention	This study aims to investigate consumers' intertion to badyet alexics: whiching (EVs) from the consumption what empirication. We try to explain how consumers' intertion to adopt EVs is alexical by thesis to regord or what are allowed alexics are mediated by their attracts towards EVs. The mains aleptice of the EVs adoption intertion is influenced by the approximation and induced study. It is examine how the EVs adoption intertion is influenced by the approximation for the above alexis and how these effects are mediated by consumers' attraction towark EVs.	EVa	Halai, China		relation based EVA (FI): (12) Performance with a parallely direct the constants of the parallely direct the constants of the direct term of the d	Smilling free consumption with a beary consumer's with a praception of EVs are closed at lates instructional what instruments and watal and incoherence of the second sec		The reach solution for the previous forces of all has been been been previous for the solution of the previous for the solution is the sol	Figure and the consumer values into two oblights based on the pre-entiting research, the and periodition of each water could not be estimated. Hence, the washes manifes treated, all and explicit much marks the to determine and and adding, the introduction among ordered consonances should be forther mass-speed. Third, the washes and based on consistentiated data and based on consistentiated data. The second and the observation of the second and the observation of the second data. The marks the expendituation of the observation of data collected from Dinnee consumers, which may determine the generalizability of based on data collected from Dinnee consumers, which may determine the generalizability of based on data collected from Dinnee consumers, which may determine the generalizability of based on data collected from Dinnee consumers, which may determine the generalizability of based on data collected from Dinnee consumers, which may determine the generalizability of based on data collected from Dinnee consumers, which may determine the generalizability of based on data collected from Dinnee consumers, which are preserved as the determine the determine the determine the determine the determined based on data collected from Dinnee consumers, which are preserved as the determined based on data collected from Dinnee consumers, which are preserved as the determined based on data collected from Dinnee consumers, which are preserved as the data of
Adnan, Nadia; Nordin, Shahrina Md; Rahman, Innar, Raali, Annan Md	A new eta of sustainable transport: An experimental examination on forecasting adoption bahavior of EVs among Malaysian consumer	2017	Adoption Intention Personal norm PHEV EV meraction Knowledge sharing Response of vehicles owner	In load of this paper is to scortize whether attitudes of 10 loads EV shares and the standard state demains and all attack along with the theory of planned balavior the subsystems and states and the states of the states of the to benease the castment's purchase iteration to adapt EV to benease theory of planned balavior. This network study aims at scortinizing the substateful dense that indicates a consuma's decision in the context of the States.	EV	Malaysia	391 respondent	11. Consumer's attacks will have a significant effect on consumer's laterition to adopt PREV. YC Consumer's source backs of PREV. Interaction to adopt PREV. ISI. Consumer's prevaies binariasis or consumer as significant effect on significant decision consumer's lateritor to adopt PREV. How Consume backsease instructions after as a significant effect on consumer's backsease instructions after as a significant effect on considering PREV. How Consumer spectra and a significant effect on consumer backsease instructions after and a significant effect on constance Share backsease interactions and consumer's adoption to using PREV.	The experiment executions by care (PLE) executions the strengthene expected from time definitions of a distance the expected of the time of the Theory of the Theory of the Theory of the United Strengthene expected of the Unite	The finding of this survey case. Somewine is analyzed by using Smart PLS to perform CPA and SEM. Assessment of PLS-SEM Moderation effect test with adaption EV as DV	The measure in readil is cluid a score psychology (models to attribute formation and balanced insertion), measure in readil includes and insertion, on the psychological devicements based in E-SY- departies. The score of the score is the score is the score of the score of the score of the score of the score of the score of the score of the score of the score of t	
Cherchi, Elisabetta	A stated choice experiment to measure the effect of informational and normative conformity in formative conformity in the preference for electric vehicles	2017		This such arises to measure the effect of the hierarchical effects of the effect of t	EV vs ICV	Denmark	Completed the full survey:2403 Completed the SC experiment: 2858	NĂ		Shevery from most of the latencies in the fail, measure of monotomy are included instructions (the latencies) of the latencies (the latencies) of the latencies and the latencies of the layerche norm.	(1) It masses is information conternity based on the experience of other acts supporting specific barriers of a state and the state of	As we discussed in the paper, a batter measure would have been to manipulate the discription nom- queshift the indexect gauge and pathent as gain action of the pathent who gauge you the indexect discription or experiment and the mark the pathent galaxies (the pathent) gains and the second for EV pathent discription of the second second second second second second second country the demonst discription of galaxies pathents in needed bacases
	Experts, theories, and electric mobility transitions: Toward an integrated conceptual famework for the adoption of electric whicles	2017	Unified Theory of			simen countries: Canada (n = 1), Danmark (n = 1), Finland (n = 1), the Narbertanda (n = 5), Norway (n = 1), United Kingdom (n = 13), and the United States (n = 13). This	35 expert social scientists	the spen-andra quantizer. Whet traces are exercisely an enabled an explain together define there we have an endory preference of Arc. Now can these be recepted at a 491	The pase a compared herearch of use a program contenting of motio (passion bucklift) included the passion of the passion of the passion of the passion of the the bucklift of the passion of the passion of the passio		The sharping the binarises of action in model, present—consisting of models passes, include, inclusion to construct the sharping of the sharp	The stady of the preparatel horsensh needs on animals and shore research could assess the preparately horsensh using the -to-range) and then allow expression to animals the predictive power of the horsensh. The many status allowing the JOANT Horsens, or any one gased based modeling to you do the present of the status and the status and the status and the status and the status and the status and the status and the status and the status and the status and commenceutability, and halfanda momentaric could be qualitability evaluated based to leaf evaluated actual and haddes. Do

Authors	Titel	Year	Keywords	Research Question/ Aim	Type of Vehicle	Context	Sample	Hypothesis	Theoretical Framework		Main Results	Limitations/ Future reccomendations
Mohamad, Moanaz; Higgins, Chris; Ferguson, Mark; Kanaroglou, Pavlos	Identifying and characterizing potential electric vehicle adopters in Canada: A two-stage modelling approach	2016	Electric whicle Theory of planned behaviour Segmentation Structural equation model	the paper operationalizes an extended version of the Theory of Planned Setavizor in a structural expansion model to quarkty the impact of personal beliefs on individual adoption intention towards electric whicks. Model	plug-in hybrid (PHEV) and battery electric (BEV)	Canada	3505 households	Ht. Environmental concempositively reflances attlust to works adopting EVs.12 Environmental concempositively reflances autocenters and the environmental concempositively interaces parcellar data in hailocate control. He Environmental concempositively interaces parcellar data in the environmental parallelity influences in the interaction. In Ed. 2014. Statement adopting EVs parallelity influences the interaction is adopt EV. He Subjective nom parallelity interaction. The interaction is adopt EV. He Subjective nom parallelity interaction is adopt EV. He Subjective nom parallelity influences the interaction is adopt EV. He Subjective nom parallelity influences the interaction is adopt EV. He Subjective nom inducively influences the interaction is adopt EV. He Subjective nom inducively influences the interaction is adopt EV. He Subjective nom inducively influences the interaction is adopt EV. He Subjective nom inducively influences the interaction is adopt EV. He Subjective nom inducively influences the interaction is adopt EV. He Subjective nom inducively influences the interaction is adopt EV. He Subjective nom inducively influences the interaction backet EV. He Subjective nom inducively influences the interaction backet EV. He Subjective nom inducive influences the interactive backet EV. He Subjective nom in the interactive backet interactive nom interactive here interact		No-otage shutches equation modeling and segmentation process the present study employs a sequential two-otap analysis that differe a structure aquation model (2024) and Cutater analysis the paper develops a model applications (). This is the Canadian model and cases this information to profile dominant potential BEV and PHEV adopters. Working	Madel uses to how the strateging spectra de baharison of costs, and on others (model and a displaying) here and displayed here impact to a baharison interioris, a baharishing costs and the total source and the and index integration. Aga, load of one, Styness, and engingment states as identified, among dine winklinks, a significantly interioris and assignment retron. Calculation, lodge in states the label way assiss isocioeconomic and ainen graphic characteristics. To bait characteristic is have a dimarks and adaptive, which more characteristics. To bait characteristic is how a dimarks and adaptive. The single characteristics is no basicid with which is and anotability and the single- ment and and the single characteristics. To bait characteristic is the characteristic attempt and adaptive. The single characteristic is no basicid with which is discussived attempt and adaptive. The single characteristic is no basicid with which without and adaptive. The single characteristic is no basicid with which without adaptive. The single characteristic is no basicid with which is discussive attempt of the single characteristic is no basicid with which are discussive attempt of the single characteristic is no basicid with which are discussive attempt of the single characteristic is no basicid with which are discussive attempt of the single characteristic is no basicid with which are discussive attempt of the single characteristic is no basicid with which are discussive attempt of the single characteristic is no basicid with which are discussive attempt of the single characteristic is no basicid with which are discussive attempt of the single characteristic attempt of the single c	
Bigema, Simona; Bolino, Carlo Andrea; Micheli, Silvia	Balian youngaters' perceptions of atternative ball whickes: A fuzzy-set approach	2016		This study analyzes the attribute of tailine youngsteen towards the adoption of alarmovie wai wailuckss (APVa), using the kazy-wait qualifizative comparative analysis. This study insteads to BI this gap by exploring the attribute blaine youngsteets based the adoption ADVA's, using the kazy- sat qualitative corresentie analysis (BCCA). In particular, the objective of this kary's is therefore analysis the decisively positive attribute ADVA.	AFV2	taly (balan university studenta)	n:330	**	This study analyzes youngsterv' attracts treased APVs using IsOCA.		The findings from the survey (in-SS2) indicate the selecter disterminents that you has purchase of alternative last prices, they are distortionary produced more guard and the selection, the specific indicated and the distortion of the selection and the selection produced the selection of the time distortion of the selection of the selection of the selection of the selection of the time distortion of the selection of the selection of the selection of the selection of the the contexpress selection is to select address the APV. The second shows the condition the nontry purception selection and APV defined respirate.	The limitation of this research line is a small sample of the propulation of youngsteen which is not fully representative of the whole country
Stilvester, Tai; Kurani, Kenneth S.	Drivers discuss ecodriving feedback: Goal setting, feening, and anchoring motitate new behaviors	2013	Feedback Theory of Planned Behavior Ecodriving Goala Driving behavior Driver psychology Behavioral economics	To explore the effects on ecodiving of interaction between drivers and investricle energy feedback, a customized, interactive energy whetback interactive answerd in a field	<sup>d</sup> Plug-in Hybrid Electic Vehicle (PHEV) drivers	California, USA	n=46	The most-related experiment design made 8 point-Mile to exceed and analyzes the while the sports of derive 10 the introduction of faceback using transmit, as well as a symposized all desires of and a face the physical providegate face to an a symposized desired control of a strategy desired and their behavior and every actiones. A	This and Proven Behavior (1996) Jupon. 1998) and the Extended Hold Area Char Charlos Hold Hold Area (1997). The Profession and Hold Hold Hold Hold Hold Hold Area (1997) and (1997) and (	The subjects participated in some exclusion of movies as which they be a statistical participate of the sequence of the sequences of ultimp data statistics in particular.	These intervents of the con-character of the stages research for the transmission of the stages. In the stage is employed, the stages is consisting on the stages of the s	
Jason Henderson	EVa Are Not the Answer: A Mobility Justice Childred of Electric Vehicle Electric Vehicle Transitions	2020	decerbonization, electric whickes, mobility justice, tinapott geography, urban geography.	This ancies equipse costion and pains tables on eVY clocks and calls on pergraphical and other activation, productionals, and submitted painteens in consider the multicolin- and submitted painteens in consider the multicolin- tic statistical painteens and consider the trans- titical painteens and the statistical painteens of the finance accurate them you have payedicate on EVX. I must consider assumptions and only und discoss its influence of the statistical painteens and EVX in test consider assumptions about the submitted painteens. Table these exercises theory accurately to implements of table them reflects applied instruction and generations and the statistical painteens and exercises and the trutch and cysta tests, and compare, whistile appears.	EVa	no empirical research	no empirical nesearch	na ampirtud reasoch	Prese and offical assessment of E a	Parlan	These senses are given for a point of the SN and the transfer bases of models ( () Orield analysis of the assumption of more airs in the bases and inclusion of grean models; in basis properties, (c) clears encoursed on the secures, emissions, and energy clears of EVs, and (c) examination of the policies of models; of EVs.	
Volkan Dogan & Mujdat Ozmen	Belief in Environmentalism and Independent Interdepen dent Bell-Construit as Factors Predicting Interest in and Interntion to Purchase Hybrid Electric Vehicles	2017	Hybrid electric whicles . Level of emicorrentalism . Self-construal . Optimal distinctiveness theory Self-construal theory	The present study inscrigated whether relative level of environmentations and self-constraint jointy predicted de- gree of interest in and intersion to purchase HEVs	Hybrid electric vehicles (HEVs)	(mainly from the U.S. and India	289 participants	We cleim that consumers instants level of environment- tion ministratis with and consumal to proder interest of gas-channels interiors. Specifically, we hypothesize that energy cos-summs who have a suitabuly to been interest. In WES use description of the second secon	optimul districtioness theory + self-construit (heory Two theories as our formeends, namely, optimul districtiveness theory (Brewer 1921) and self- construit theory (Marcel and Krajemer 1921) 2017 proposes that pagels contains their selves in two different ways: independent con-struct or introdynamic construct.		The seaks about that level devices meansion instructed with self-contract to predic the degree dimensi in VEU and enrices the purchase VEU and the table self-contract to predict the degree dimensi in VEU and the interconnentiane, participants with interlegenders and incontant that are guarant degree of instant in VEU and guarant interconn participants with independent land-contract, among participants with the definition by lanks of interconnentiane, partic- legenders with the interconnentiane set of the definition of the definition of the definition participants with the definition of the definition of the definition of the definition of the participants with the definition of the remains the based and the definition of the definition of the definition of the definition of the remains the based and the degreed definition of the definition of the definition of the remains the definition of the degreed definition of the definition of the definition of the remains the definition of the degreed definition of the definition of the definition of the definition of the remains the definition of the degreed definition of the definition	
Costanza Nosi Torrensio Pocci Cacella Shanshi and Badhara Aqulini	Dest Value Co- Ceaston Really Matter? An Investigation of Jakan Millervisia Interation to Buy Electric Care	2017	salua co-estatlor; alectric saliclina (Elva); car attributa; Elva); car attributa; heory catterio Action	The paper masses and the super transfer of diff already starts (DV hours particle of the diff already starts (DV hours particle) and the super transfer and the diff already starts (DV hours and the super transfer and the super transfer and super t	EVa	kaly	523 haliana	<ul> <li>Higher Mar, Yu Li, Barcan Kamara, San Kam</li></ul>	Deerg of Resonant Actor		The statistic service for the large state of the state is regard on EV support proteins. Specifically, the many particle is the statistic of investory, and the granitar is the parameter based of the state of the	Place, cor study decases on Nation Informatio Jung In Na control of Jany due to the propose a sampling problem annual. Further research should meaning a state proposition laking in different constrains and lawing different lawo demographic characteristics. The state of the state and of democratics. Using the statebolic research to control or unic desegreptions.
Milad Mehcizadeh , Adhin Sharia- Mohaymany	Who are less likely to vete for a low emission charging zona? Artitudes and electric whiches	2021	Low Emission Charging Zone Hybrid and electic whicles Aditudes Referendum voting Road pricing	the control shady was carried out to (a) determine the status is addin satisfiers tapport at less firmance. The status is adding the status is the status is a status in control status is adding to the status in the status is a status in difference values (a) beinger at retardon to adding the difference values (a) beinger at the status at (b) and difference values (b) and the status is the status is a status in the status is the status is provided by the status is the status is the status is the status is	HEV	Tehran, Itan	n = 595)	Is to provide the statistical sense in SLEC graves, such as prime operating, ICC definitions of them can be appreciately and the statistical and the statistical sense in the statistical sense in the same shared of the statistical sense is the statistical sense in the same shared sense and the statistical sense is the statistical sense in the same allower and the statistical sense is the same shared sense is the statistical sense is the statistical sense is the same sense allower and the statistical sense is the same sense is the statistical sense is the statistical sense is the same sense allower and the statistical sense is the statistical sense and the statistical sense is the statistical sense is the statistical sense is the statistical sense is the statistical sense is the statistical sense is the statistical sense is the statistical sense is the statistical sense is the statistical sense is the statistical sense is the statistical sense is the statistical sense is the statistical sense is the statistical sense is the statistical sense is the statistical sense is the statistical sense is the statistical sense is the statistical sense is the statistical sense is the statistical sense is the statistical sense is the statistical sense is the statistical sense is the statistical sense is the statistical sense is the statistical sense is the statistical sense is the statistical sense is the statistical sense is the statistical sense is the statistical sense is the statistical sense is the statistical sense is the statistical sense is the statistical sense is the statistical sense is the stati	Shang of Primer Balakar (199)		The south indicated that amound two-initial of the participants whent against the LEC2 schemes, and that lateral psychological factors that also arrange impacts on using spannel that LEC2 than damonal annaless. The provide the state of the provide state of the state of the provide state of the state of the state of the state of the state of the state of the state of the state of the state of the state of the state of the state of the state of the state of the state of the state of the state of the state of the state of the state of the state of the state of the state of the state of the state of the state of the state of the state of the state of the state of the state of the state of the state of the state of the state of the state of the state of the stat	The data sead is the study sets collected asing a result. Instruction are associated asing the study and the study describes the study describes and describe consistent describes the study the study describes the study describes and describe the study describes the study describes the study describes the presenting to study the study describes the study describes the study describes the study describes the study describes the study describes and describe the study describes the study describes the study describes the Andreter Interface the description of the study describes the study describes the description of the description of the study describes the study description of the Andreter Interface the description of the study description of the study description of the hypertainty description of the description of the study description of the study description of the Andreter Interface the description of the study description of the study description of the hypertainty in the study description of the study description of the study description of the hypertainty interface.
Gruber, Mario	An exclutionary perspec	2020	Multi-level perspective	Drawing on the multi-level perspective, an exclutionary system-opproach two, rive strict feet in identifies the limitations of extant adoption-offlaxion floations. The uses his perspective to propose an understanding of involution adoption and diffusion that accounts for factors and developments beyond autor theories in proad focus. In periodiar, it highlights the workshow developments beyond extend theory development adoption or considered for addependent elevations, and the diffusion adjuent on co-sealing user preferences, learning of color.	electric mobility			This which presents an exclusionary perspective on AD Sway and suggests from MLP - an evolutionary system perspective - can provide designer understanding of adaption and diffusion, as well as locitates the adaptation of AD theory for radiation monotonic large, elected motify). Typical		This watch does on the multi-tend prospective (MLP) (Gave, 5000) – a system graviterial Mainty measure-too to bald theory on micro, mean, and mano lixeds of analysis – as a fitting system per- spective to analyze how AD theory is limited	Mar prediate standilates in our- buscher production auf dassi investiones absplöre and diffe size by transcending balanch de generate anamptiones, und linker processes, and incorporating multi-dimensional inserticions. Print, il annexes and bill y 3D sheadnes and a system appendix by shearing bane far MAP on the and a size than this dip should be also as a system appendix by shearing bane far MAP on the and externme in shall be also multi-dimensional inserticions. Finally, the statistic dimension inserts, one and external approaches durates and the MAP on the and externme in shall be also multi-dimensional inserticions.	Nece, a key lubar maach quartin is the do system-level pheromeen affect mice-level pheromena angleding the adap too or diffusion of radical introductors? This mass senter quartice for Mann massach. How do system-level influences affect mice- level adaption or diffusion factors?
Rahman, Instan	The Intesplay of Product Inzihement and Sustainable Consumption: An Empirical Analysis of Behavioral Internions Related to Green Hotels, Organic Wires and Green Cars	2017	sustainable consumption; green hotel; organic wine; green car; consumer behavior; environmental products; puschase inten-tion; intohument Introduction	The puppes of this study is to examine how consumer indowment affects purchase intentions, wilkingness to pay more and wilkingness to sanchice for theme green poducts – green hotels, organic wines and green cars. By	green cirs = Electric vehicles (and green hotels, organic wines)		n=375	Hysehesi 1. Willropass to parchaise a grean car is significantly less for high- molarence consume than for two-incidential consumes. Hypothesis 2. Willingwates to pay mole to a grean or a significantly sing to the dy- hypothesis 1.3. Willingwates is sufficient for a green car is significantly less to high- indrameti consumes that for two incidented consumes. Ogance	legislicat differences with battern high-and low-incohement consumer' bahadoral intentions for have more environmental products.	The situation historic model (Perty et al., 2005, Concepto and Percy, 1084; Percy at 1:203) provide an general framework for organizing and understanding the efficiences observation and a situation of the situation of the situations. This study is based on quantitative methodology employing a survey design.	Results rewait that consumer's behavioral interclose depend shoreby on the type of enhormental product considered and the underlying type and extent of involvement associated with the product onlegary.	The along product incidenteet code was said to reason consumer instances for all time products, and it as also a hoter approach to also affinient code, supporting for products for or how a distance type in product instances and them its subs value (said and a start or how and exact comparison product instances and environment-filently behavioral interiors. Social datability base imply instantics and its subscription of the start of the sta
Bockeyrow, M.; Sing, L	Can Protection Motivation Theory product pro- anatomental behavior? Exploring the adoption of electric valices in the Nethenlands	2014	Slow-onset risk Environmental risk Energy security Rearry security Adoption of Innovation Comwritionit (Efficac	In this paper we aim to test whether Postcore Ministrom Theory as accounted in a replanet go event of event and the second second second second second second and accounted and second accounted second test and the second second second second theory repeats a second or pre-second second the adaption of pre-second second account the adaption of pre-second second second the adaption of pre-second second second second the adaption of pre-second second second second test second second second second second second test second second second second second second second test second second second second second second second second second second second second second second second second second second second second second second second second second second second second second second second second second second second second second second second second second second second second second second second second second second second second second second second second second second second second second second second second second second second second second second second second second second second second second second second second second second second second second second second second second second se		Netherlanda	N = 2974	Rama d Many Isand	Protection Monitory Incodes a validable historicative la upple pre-traditionative data for service and the of incode service data and bandhold of carrier (soundardine) induced the off incode service data and the other of the other of the other of the other of the other other <b>Constraints</b> <b>Constraints</b> <b>Constraints</b>	Thereis accommodates concerts of activation action on and	Responders was particularly more likely to adapt an alexite which when huy particular the angular more series of the series of the hydroxymatic angular series of the series of the series of the series of the series of the hydroxymatic angular series of the series of the series of the series of the series of the series of the series of the different dedates of adapters, hielded	une studies mest in les wheller Protection Miniation Theory can be used to prefix of her years of environmental actions wheller in such take means that as anong statege, mousting, as and ten- perature of the state of the state of the state of the state of the starting of the state basedenia fermionis, such in modeling gas actions material takendor for starting, and the state of the state of the state of the state of the state of the starting. The state of the starting of the state

	1	2	3	4	5	6	7	8	9	10	na	Total general
	192	93	165	141	277	204	368	446	154	129	35	
Brand	9%	4%	7%	6%	13%	9%	17%	20%	7%	6%	2%	
<b>.</b> .	10	1	7	6	55	56	189	502	569	784	25	
Price	0%	0%	0%	0%	2%	3%	9%	23%	26%	36%	1%	
	43	8	30	51	122	155	263	491	455	562	24	
Drive	2%	0%	1%	2%	6%	7%	12%	22%	21%	25%	1%	
<b>.</b> .	58	39	81	83	223	256	416	497	295	230	26	
Design	3%	2%	4%	4%	10%	12%	19%	23%	13%	10%	1%	
0	10	5	15	23	84	115	252	522	559	590	29	2224
Consum	0%	0%	1%	1%	4%	5%	11%	24%	25%	27%	1%	2204
Deví	27	20	52	70	222	272	402	460	335	318	26	
Perf	1%	1%	2%	3%	10%	12%	18%	21%	15%	14%	1%	
<b>F</b> ortanta a s	66	33	82	85	192	209	350	407	363	388	29	
Emissions	3%	1%	4%	4%	9%	9%	16%	18%	16%	18%	1%	
Casharan	702	236	260	172	335	157	146	114	33	25	24	
SocAccept	32%	11%	12%	8%	15%	7%	7%	5%	1%	1%	1%	
Decutation	432	126	192	157	331	226	297	228	105	83	27	
Reputation	20%	6%	9%	7%	15%	10%	13%	10%	5%	4%	1%	

# Appendix 2: Results most important Factors Likert Scale (Chapter 2)

Appendix 3: Factors Definition, Meand and Std. Dev.(Chapter 2)

What are the most important factors when buying a new car? Please indicate on a scale from "1 = not important at all" to "10 = most important".										
Variable name	Variable name Description									
Factor_Brand	Brand	5,919529	2,560864							
Factor_Price	Price, cost of car	8,703981	1,402387							
Factor_Drive	Driving Range (distance your car can drive before recharging/refueling)	7,96676	1,989038							
Factor_Design	Design	6,997657	2,126010							
Factor_Consum	Consumption	8,332865	1,597029							
Factor_Perf	Performance (HP, kwH)	7,310684	1,988836							
Factor_Emiss	Emissions	7,265134	2,289515							
Factor_SocAccept	Social Acceptance	3,548689	2,426912							
Factor_Reput	Reputation	4,861697	2,714374							

Please indicate on a scale from 1 (completely disagree) to 5 (completely agree) with the following. (EV = electric vehicle. ICE = internal combustion engine; traditional vehicle)									
Variable name	Description	Mean	Std Dev						
Scale_personalnecess	An electric vehicle fits my personal necessities.	3,444548	1,059043						
Scale_professionalnecess	An electric vehicle fits my professional necessities.	3,529135	1,082883						
Scale_image_socialstatus	Driving an electric vehicle would improve my image and social status.	2,758072	1,10029						
Scale_lifestyle	Driving an electric vehicle would improve my lifestyle.	3,119025	1,099326						
Scale_environ	It is important to take care of the environment.	4,798689	0,5100564						
Scale_lessemiss	For the purchase of an EV, I am motivated by a lower contamination of an EV (compared to an ICE).	4,074403	1,059815						
Scale_ecofriendlyimage	For the purchase of an EV, I am motivated by an eco-friendly image towards others (others will think that I care about the environment).	2,354899	1,172772						
Scale_statussociety	Individuals who purchase an EV have a better status in society.	2,700234	1,065377						
Scale_penalty	A (penalty) tax for ICE would be fair and just.	2,613296	1,285586						
Scale_subventions	The purchase of an electric vehicle should be incentivised by financial advantages.	4,127341	0,9787827						
Scale_willingnesspaymore	I am willing to pay more for a technology with a lower contamination.	3,472625	1,091045						
Scale_lowerconsumhigherprice	The lower consumption (cost) of an electric vehicle can compensate for a higher initial price of EVs vs. traditional cars.	3,404594	1,02635						
Scale_lowrunningcosts	The lower running costs for workshop, parts, maintenance etc. can compensate for the higher initial price of electric vehicles vs. traditional cars.	3,380573	1,036053						

# Appendix 4: Definition Variables for Factor Analysis

Electric vehicles are not sold more often due to										
Evless_price	Electric vehicles are not sold more often due tothe high purchase price.	4,339783	0,7385757							
Evless_wallbox	the fact of not having a private parking space to install chargers (Wallbox).	4,284507	0,7830966							
Evless_lessinfo	the little information provided about electric vehicles.	3,673412	1,066381							
Evless_knowledgeDealer	the lack of knowledge about electric vehicles of sales advisors in dealerships	3,284102	0,9784508							
Evless_infrastr	the lack of public chargers.	4,323156	0,7790937							
Evless_costelectricity	the cost of electricity to charge the car.	3,306459	1,149405							
Evless_perfor	the performance of the electric vehicle.	3,025071	1,107064							
Evless_range	the limited range of electric vehicles.	4,017908	0,9236072							
Evless_installprivatecharger	the effort (approval by community) to install a private charger in a shared parking space.	3,74189	0,9491536							

Appendix

# Appendix 5: Factor Analysis/ Correlation (Chapter 2)

cor analysis/co Method: princi Rotation: (unr	pal-component	factors	Number of obs = 198 Retained factors = 1 Number of params = 28				
Factor	Eigenvalue	Difference	Proportion	Cumulative			
Factorl	4.25686	1.50492	0.1290	0.1290			
Factor2	2.75194	0.11469	0.0834	0.2124			
Factor3	2.63725	0.55196	0.0799	0.2923			
Factor4	2.08530	0.31491	0.0632	0.3555			
Factor5	1.77038	0.20660	0.0536	0.4091			
Factor6	1.56378	0.17755	0.0474	0.4565			
Factor7	1.38623	0.03809	0.0420	0.4985			
Factor8	1.34814	0.28558	0.0409	0.5394			
Factor9	1.06256	0.02206	0.0322	0.5716			
Factor10	1.04050	0.04633	0.0315	0.6031			
Factorll	0.99417	0.11924	0.0301	0.6332			
Factor12	0.87493	0.06011	0.0265	0.6598			
Factor13	0.81482	0.03395	0.0247	0.6844			
Factor14	0.78087	0.03922	0.0237	0.7081			
Factor15	0.74165	0.02902	0.0225	0.7306			
Factor16	0.71263	0.03307	0.0216	0.7522			
Factor17	0.67955	0.00784	0.0206	0.7728			
Factor18	0.67171	0.04878	0.0204	0.7931			
Factor19	0.62293	0.02092	0.0189	0.8120			
Factor20	0.60202	0.03397	0.0182	0.8302			
Factor21	0.56805	0.03252	0.0172	0.8475			
Factor22	0.53553	0.00237	0.0162	0.8637			
Factor23	0.53316	0.03135	0.0162	0.8798			
Factor24	0.50182	0.01255	0.0152	0.8951			
Factor25	0.48927	0.02547	0.0148	0.9099			
Factor26	0.46380	0.02935	0.0141	0.9239			
Factor27	0.43445	0.01440	0.0132	0.9371			
Factor28	0.42005	0.02533	0.0127	0.9498			
Factor29	0.39472	0.04268	0.0120	0.9618			
Factor30	0.35204	0.01179	0.0107	0.9725			
Factor31	0.34025	0.03236	0.0103	0.9828			
Factor32	0.30788	0.04710	0.0093	0.9921			
Factor33	0.26078		0.0079	1.0000			

LR test: independent vs. saturated: chi2(528) = 1.6e+04 Prob>chi2 = 0.0000

Appendix 6: Factor Loadings and Unique Variances (Chapter 2)

Factor loadings (pattern matrix) and unique variances

Variable	Factorl	Factor2	Factor3	Factor4	Factor5	Factor6	Factor7	Factor8	Factor9	Factor10	Uniqueness
Age	-0.0101	0.3052	-0.1594	0.7074	0.2563	0.2913	0.0974	-0.1068	0.1029	-0.1541	0.1751
Children	0.0184	0.2712	-0.2038	0.6498	0.2675	0.2892	0.0907	-0.1259	0.1508	-0.2265	0.2091
Factor_Brand	0.1127	0.6421	-0.0186	-0.0333	-0.1907	-0.0576	0.3377	0.0260	0.0859	0.0498	0.4093
Factor_Price	0.1087	-0.2036	0.3300	-0.2631	-0.3639	0.0689	-0.0242	0.2000	0.2626	-0.2161	0.4752
Factor_Drive	0.2374	0.1206	0.2612	0.3878	-0.3216	-0.0001	-0.1585	0.2412	-0.0876	-0.0129	0.5159
Factor_Des~n	0.1589	0.5972	0.0578	-0.1090	-0.3059	-0.1236	0.2416	0.0565	-0.0042	0.1662	0.4048
Factor_Con~m	0.2825	-0.1173	0.4671	0.2181	-0.3958	-0.0432	-0.1787	0.1502	0.0214	-0.2993	0.3376
Factor_Perf	0.1189	0.3011	0.3885	0.1952	-0.3936	-0.1735	0.0159	0.0388	-0.0384	-0.0760	0.5121
Factor_Emiss	0.4680	-0.1036	0.1736	0.5052	-0.2543	-0.0784	-0.1732	-0.0140	-0.1733	-0.0671	0.3493
Factor_Soc~t	0.2599	0.7069	-0.1924	-0.1578	-0.0741	-0.0375	0.0082	-0.0652	-0.0384	-0.0555	0.3551
Factor_Reput	0.1946	0.6954	-0.1234	-0.1235	-0.1698	-0.1154	0.0859	-0.0091	0.0008	-0.0929	0.3899
Scale_pers~c	0.5725	-0.2388	-0.1722	-0.0130	-0.2225	0.1414	0.3310	-0.1755	-0.0820	0.2255	0.3179
Scale_prof~c	0.5070	-0.1438	-0.1949	0.0022	-0.1975	0.2082	0.3592	-0.1263	-0.0884	0.3071	0.3548
Scale_imag~s	0.5375	0.1386	-0.2895	-0.2920	0.0445	0.2181	-0.2771	0.1354	-0.0850	-0.0862	0.3635
Scale_life~e	0.6388	-0.1184	-0.1469	-0.1566	-0.0444	0.1324	-0.0997	-0.1306	-0.0336	0.0531	0.4813
Scale_envi~n	0.3756	-0.2983	0.0956	0.1412	-0.0743	0.0162	-0.0399	0.0821	-0.2185	0.1937	0.6415
Scale_less~s	0.6572	-0.1917	-0.0437	0.0677	-0.0267	0.1411	0.0130	-0.0536	0.0621	0.0508	0.4947
Scale_ecof~e	0.4345	0.3360	-0.2312	-0.2490	0.1167	0.1588	-0.3402	-0.0367	0.0130	-0.1376	0.4079
Scale_stat~y	0.4529	0.1439	-0.2323	-0.2415	0.1310	0.2285	-0.4215	0.1882	-0.0960	-0.1262	0.3543
Scale_pena~y	0.4662	-0.0308	-0.1862	0.2137	0.1604	-0.1560	-0.0268	-0.0402	-0.0290	0.0292	0.6473
Scale_subv~s	0.4872	-0.1359	0.1196	-0.0857	0.0127	0.3418	0.1182	0.0105	0.3022	0.0145	0.5000
Scale_will~e	0.4709	-0.1324	-0.1516	0.3304	0.1022	-0.3176	-0.0786	0.1392	-0.1674	0.1162	0.4503
Scale_lowe~e	0.4871	-0.1092	-0.1654	0.0096	0.2659	-0.5475	0.1322	0.2701	0.2414	-0.0384	0.2027
Scale_lowr~s	0.4556	-0.0878	-0.1092	-0.0373	0.3095	-0.5259	0.1379	0.2049	0.3251	-0.0884	0.2245
Evless_price	0.1754	-0.1785	0.2425	-0.0978	-0.0550	0.3960	0.2322	0.1744	0.4498	-0.1150	0.4093
Evless_wal~x	0.1375	0.0819	0.4505	-0.0853	0.3537	0.1613	0.2668	0.3449	-0.2707	-0.1183	0.3356
Evless_les~o	0.3585	-0.0392	0.4760	-0.0885	0.1391	-0.1341	0.0151	-0.5226	0.0212	-0.1372	0.3056
Evless_kno~r	0.3461	0.0458	0.3975	-0.0640	0.2057	-0.1459	-0.0283	-0.5511	0.0221	-0.1429	0.3270
Evless_inf~r	0.2024	0.0859	0.4706	-0.0422	0.3793	0.1638	0.2663	0.1987	-0.2293	0.0028	0.3947
Evless_cos~y	0.0222	0.1305	0.5027	-0.1461	0.1025	-0.0442	-0.1501	-0.1616	0.0128	0.1017	0.6368
Evless_per~r	0.0579	0.2242	0.3674	0.0767	0.0834	-0.0290	-0.3704	-0.1704	0.3364	0.4616	0.3053
Evless_range	-0.0496	0.2884	0.2573	0.2198	0.1991	0.1480	-0.2440	0.3126	0.1996	0.4804	0.3104
Evless_ins~r	0.1294	0.1871	0.4620	-0.1565	0.3657	0.0328	0.0814	0.0837	-0.2479	0.0459	0.4983

Appendix 7: Rotated Factor Loadings and Unique Variances -1 (Chapter 2)

# . rotate

Factor analysis/correlation	Number of obs =	1985
Method: principal-component factors	Retained factors =	10
Rotation: orthogonal varimax (Kaiser off)	Number of params =	285

Factor	Variance	Difference	Proportion	Cumulative
Factorl	2.48549	0.02878	0.0753	0.0753
Factor2	2.45671	0.11054	0.0744	0.1498
Factor3	2.34617	0.21532	0.0711	0.2209
Factor4	2.13086	0.06787	0.0646	0.2854
Factor5	2.06298	0.09991	0.0625	0.3479
Factor6	1.96307	0.10845	0.0595	0.4074
Factor7	1.85462	0.04592	0.0562	0.4636
Factor8	1.80870	0.40256	0.0548	0.5184
Factor9	1.40614	0.01795	0.0426	0.5611
Factor10	1.38818		0.0421	0.6031

				1 : 0 (500)			<b>B 1 1 1 1 1</b>	
LR test	: independent	vs.	saturated:	Ch12(528)	=	1.6e+U4	Prob>chi2 :	= 0.0000

Rotated factor loadings (pattern matrix) and unique variances

Variable	Factorl	Factor2	Factor3	Factor4	Factor5	Factor6	Factor7	Factor8	Factor9	Factor10	Uniqueness
Age	0.0540	-0.0121	-0.0372	0.0485	-0.0436	0.8996	-0.0352	0.0177	-0.0408	0.0605	0.1751
Children	0.0352	-0.0240	0.0151	0.0146	-0.0043	0.8876	-0.0060	-0.0233	0.0132	-0.0012	0.2091
Factor_Brand	0.7488	0.0588	-0.0611	-0.0262	0.0252	0.1090	-0.0331	0.0603	0.0578	0.0384	0.4093
Factor_Price	-0.0235	-0.0537	0.0156	0.2934	-0.0119	-0.3606	0.0296	-0.0126	0.5471	-0.0673	0.4752
Factor_Drive	0.1126	0.0469	0.0148	0.6471	-0.0196	0.0939	-0.1025	0.0676	-0.0042	0.1613	0.5159
Factor_Des~n	0.7421	0.1075	-0.0416	0.0766	-0.0057	-0.0917	-0.0366	0.0550	-0.0145	0.1111	0.4048
Factor_Con~m	-0.0402	-0.0480	0.0051	0.7516	0.0084	-0.0843	0.1457	0.0417	0.2500	-0.0312	0.3376
Factor_Perf	0.3840	-0.0666	-0.1686	0.5283	-0.0561	-0.0393	0.1236	0.0450	0.0251	0.0768	0.5121
Factor Emiss	-0.0798	0.2625	0.0605	0.7006	0.0991	0.1781	0.1319	-0.0322	-0.1415	0.0280	0.3493
Factor_Soc~t	0.6976	-0.0112	0.3546	-0.0598	0.0194	0.1019	0.0687	-0.0207	-0.1133	0.0035	0.3551
Factor Reput	0.7403	-0.0607	0.2133	0.0174	0.0439	0.0652	0.0333	-0.0279	-0.0590	-0.0324	0.3899
Scale_pers~c	0.0377	0.7966	0.0608	0.0528	0.0920	-0.0480	0.0737	-0.0438	0.0623	-0.1328	0.3179
Scale_prof~c	0.0991	0.7910	0.0475	-0.0108	0.0341	-0.0015	-0.0167	-0.0001	0.0469	-0.0606	0.3548
Scale_imag~s	0.1032	0.1959	0.7537	0.0041	0.0987	-0.0607	-0.0464	0.0273	0.0336	-0.0442	0.3635
Scale_life~e	-0.0237	0.4820	0.4605	0.0775	0.1378	-0.0805	0.1897	-0.0557	0.0503	-0.0254	0.4813
Scale_envi~n	-0.2265	0.3992	0.0632	0.3035	0.0902	-0.1022	-0.0068	0.1270	-0.1119	0.0658	0.6415
Scale less~s	-0.0909	0.5215	0.2923	0.1964	0.2238	0.0687	0.1559	0.0074	0.1463	0.0225	0.4947
Scale_ecof~e	0.2181	0.0147	0.7174	-0.0547	0.0609	0.0575	0.1274	-0.0444	0.0019	0.0388	0.4079
Scale_stat~y	0.0093	0.0375	0.7932	0.0397	0.0717	-0.0220	-0.0587	0.0627	-0.0001	0.0226	0.3543
Scale_pena~y	-0.0269	0.2695	0.1975	0.1123	0.3799	0.1953	0.1019	-0.0257	-0.1848	0.0102	0.6473
Scale_subv~s	-0.0512	0.3892	0.2175	0.0376	0.1067	0.0572	0.1435	0.1061	0.4901	0.1027	0.5000
Scale_will~e	-0.1083	0.2741	0.1176	0.2998	0.4755	0.0999	-0.0429	0.0197	-0.3449	0.0440	0.4503
Scale_lowe~e	0.0290	0.0902	0.0730	0.0270	0.8823	-0.0457	0.0081	0.0271	-0.0095	-0.0272	0.2027
Scale_lowr~s	0.0351	0.0288	0.0636	-0.0296	0.8667	-0.0316	0.1010	0.0253	0.0723	-0.0175	0.2245
Evless_price	-0.0792	0.1553	-0.0080	0.0223	0.0199	0.0391	-0.0070	0.1449	0.7313	0.0441	0.4093
Evless_wal~x	0.0103	-0.0455	0.0189	0.0551	0.0397	0.0006	0.0225	0.8026	0.1053	-0.0385	0.3356
Evless_les~o	-0.0092	0.0993	-0.0121	0.1113	0.0662	-0.0564	0.8031	0.1279	0.0541	0.0130	0.3056
Evless_kno~r	0.0270	0.0544	0.0437	0.0560	0.0818	0.0203	0.8041	0.0970	-0.0132	0.0311	0.3270
Evless_inf~r	0.0104	0.0647	-0.0088	0.0216	0.0366	0.0396	0.1400	0.7536	0.0712	0.0711	0.3947
Evless_cos~y	0.0462	-0.1440	-0.0261	0.0608	-0.1104	-0.1804	0.3946	0.2061	0.0245	0.3040	0.6368
Evless per~r	0.0555	-0.0629	-0.0012	0.0479	-0.0299	-0.0218	0.2816	-0.0956	0.0198	0.7715	0.3053
Evless_range	0.0434	-0.1065	0.0145	0.0487	-0.0149	0.1382	-0.2107	0.2052	0.0140	0.7535	0.3104
Evless ins~r	0.0729	-0.0712	0.0547	-0.0247	-0.0030	-0.0833	0.2403	0.6296	-0.0665	0.1488	0.4983

# Appendix 8: Rotated Factor Loadings and Unique Variances -2 (Chapter 2)

Rotated factor loadings (pattern matrix) and unique variances

Variable	Factorl	Factor2	Factor3	Factor4	Factor5	Factor6	Factor7	Factor8	Factor9	Factor10	Uniqueness
Age						0.8996					0.1751
Children						0.8876					0.2091
Factor_Brand	0.7488										0.4093
Factor_Price									0.5471		0.4752
Factor_Drive				0.6471							0.5159
Factor_Des~n	0.7421										0.4048
Factor_Con~m				0.7516							0.3376
Factor_Perf				0.5283							0.5121
Factor_Emiss				0.7006							0.3493
Factor_Soc~t	0.6976										0.3551
Factor_Reput	0.7403										0.3899
Scale_pers~c		0.7966									0.3179
Scale_prof~c		0.7910									0.3548
Scale_imag~s			0.7537								0.3635
Scale_life~e											0.4813
Scale_envi~n											0.6415
Scale_less~s		0.5215									0.4947
Scale_ecof~e			0.7174								0.4079
Scale_stat~y			0.7932								0.3543
Scale_pena~y											0.6473
Scale_subv~s											0.5000
Scale_will~e											0.4503
Scale_lowe~e					0.8823						0.2027
Scale lowr~s					0.8667						0.2245
Evless price									0.7313		0.4093
Evless wal~x								0.8026			0.3356
Evless les~o							0.8031				0.3056
Evless_kno~r							0.8041				0.3270
Evless_inf~r								0.7536			0.3947
Evless_cos~y											0.6368
Evless_per~r										0.7715	0.3053
Evless_range										0.7535	0.3104
Evless ins~r								0.6296			0.4983

(blanks represent abs(loading)<.5)

# Appendix 9: Factor Rotation Matrix (Chapter 2)

# Factor rotation matrix

	Factorl	Factor2	Factor3	Factor4	Factor5	Factor6	Factor7	Factor8	Factor9	Fact~10
Factorl	0.1325	0.5828	0.4967	0.3252	0.4334	0.0234	0.2773	0.1288	0.0886	0.0235
Factor2	0.8490	-0.2690	0.1919	-0.0532	-0.1227	0.2670	0.0216	0.1090	-0.1371	0.223
Factor3	-0.0398	-0.1914	-0.3098	0.3995	-0.1719	-0.2223	0.4512	0.5088	0.2533	0.317
Factor4	-0.1577	0.0685	-0.3209	0.4766	0.0654	0.7383	-0.1183	-0.0904	-0.2168	0.147
Factor5	-0.3273	-0.2123	0.1565	-0.5250	0.3409	0.3328	0.2000	0.4733	-0.1764	0.160
Factor6	-0.1624	0.2669	0.3213	-0.1263	-0.6462	0.3308	-0.1651	0.2024	0.4290	0.062
Factor7	0.3155	0.3953	-0.5691	-0.2747	0.1415	0.1199	-0.0612	0.3306	0.2169	-0.387
Factor8	-0.0041	-0.1971	0.1139	0.2353	0.3018	-0.1490	-0.7680	0.3861	0.1851	0.079
Factor9	0.0428	-0.1405	-0.1046	-0.1713	0.3392	0.1500	0.0639	-0.4250	0.6997	0.355
Factor10	0.0186	0.4642	-0.2047	-0.2302	-0.0580	-0.2332	-0.2004	-0.0214	-0.2759	0.717

### Appendix 10: Survey for Empirical Research - English Version



# **Electric Vehicles - PhD survey**

### Electric Vehicles - a solution to overcome environmental pollution?

Climate change with its anthropogenic consequences is widely discussed and considered as proven within the scientific community, while defining the greenhouse gas (GHG) CO2 as main driver of global warming. Electric vehicles (EV) are considered an important mean to overcome emissions in the transport sector. There exist different types of EVs, such as cars that are fully battery electric (BEV), or rechargeable/plug-in hybrids (PHEV), and they can be charged by using an electric power source. The first group (BEV) runs entirely on electricity, and hence, produces no emissions during driving. PHEVs have a shorter range to run on electricity and can switch to or combine the internal combustion engine with the battery. In general, types of cars that can be fuelled fully or in part by alternative fuels, e.g. electricity are also defined as Alternative Fuel Vehicles (AFV). In contrast, traditional vehicles called internal combustion engines (ICE) run on petroleum and emit higher amounts of greenhouse gases, resulting from internal combustion engines that burn fossil fuels.

Thank you very much for your time and your help by responding to these questions! This is a complete autonomous survey. Data will only be analysed in an aggregated way. We ask for your honest opinion so we can provide useful conclusions based on your answers.

Please only participate if you're older than 18 and if you possess a driver's license.

1.	accept t	o participa	te in this	survey.	Q 0
----	----------	-------------	------------	---------	-----

Yes

No
 No

2. How old are you? (We inquire about the age to assure that respondents are older than 18 years, as it is one of 

3. Do you possess a driver 's license? 오 o

Yes

O No

4. Do you have a car (independently if it is a leasing, financed, property)?  $\circ$  o

○ No	○ Yes. Battery electric car (BEV)
🔿 Yes. Diesel car.	◯ Yes. Hybrid car (HEV)
◯ Yes. Petrol car.	O Yes. GAS (CNG/ LPG)
○ Yes. Plug-in hybrid car (PHEV)	○ Yes. Other

○ Yes. Plug-in hybrid car (PHEV)

5. How likely (in %) is it that you buy an electric vehicle (EV) as your next vehicle (0% not likely at all, 100% certain)? Q o

### Appendix

6. What is your gender?  $\,\, \heartsuit \,\, o$ 

- Female
- 🔿 Male

Others

7. What country are you living in? 오 o

- 🔿 Spain
- ⊖ Germany
- Other (please specify)

8. What area do you live in? 오 o

- O City Center (urban area)
- 🔿 Suburban area
- 🔿 Rural area

9. What is your highest level of education?  $\, {f O} \,$  o

- O Primary education or below
- ◯ High school (Abitur)
- O Bachelor Degree
- 10. What is your annual salary? (gross) 🔉 o
- ◯ less than 20.000€
- () 20.000€-34.999€
- () 35.000€-49.999€ () 95.000€-114.999€

🔿 Master Degree

Doctor and above

() 65.000€-79.999€

() 80.000€-94.999€

○ 115.000€ or more

- 50.000€-64.999€
- 11. How many children do you have? 오 o
- ○ None.
   ○ 3

   ○ 1
   ○ 4

   ○ 2
   ○ 5 or more

12. What type of car would you like to buy as your next one?  $\, \circ \,$  o

🔿 Diesel	O Battery Electric car
⊖ Gasoline	🔾 Gas
⊖ Hybrid	○ Others
🔿 Plug-in Hybrid	

13. What are the most important factors when buying a new car? Please indicate on a scale from "1 = not important at all" to "10 = most important". ♀ o

	1	2	3	4	5	6	7	8	9	10
Brand	$\bigcirc$									
Price	$\bigcirc$									
Driving Range (distance your car can drive before recharging/refueling)	0	0	0	0	0	0	0	0	0	0
Design	$\bigcirc$									
Consumption	$\bigcirc$	0								
Performance (HP, kwH)	$\bigcirc$	$\bigcirc$	$\bigcirc$	$\bigcirc$	0	0	0	$\bigcirc$	0	$\bigcirc$
Emissions	$\bigcirc$									
Social Acceptance	$\bigcirc$	0	0	0	0	0	0	0	0	0
Reputation	$\bigcirc$									

14. With regard to the different technologies of a car, if all types of cars cost the same, would you rather buy an electric or Diesel/ Gasoline car?  $\, {\cal O} \,$  o

○ Electric vehicle

Traditional vehicle (Diesel or Gasoline. ICE - internal combustion engine)

15. How much financial support should be provided in your opinion to convince you to purchase an EV instead of a traditional vehicle? Please indicate in €. (Assumption: price of EV aprox. 40.000€) ♀ o

16. How many km should an electric vehicle be capable of driving before recharging, in order to convince you to purchase an EV (driving range)?  $\heartsuit$  o

17. Please indicate on a scale from 1 (completely disagree) to 5 (completely agree) with the following. (EV = electric vehicle. ICE = internal combustion engine; traditional vehicle)  $\heartsuit$  o

	1 (completely disagree)	2 (disagree)	3 (neutral)	4 (agree)	5 (completely agree)
An electric vehicle fits my personal necessities.	0	0	0	0	0
An electric vehicle fits my professional necessities.	0	0	0	0	0
Driving an electric vehicle would improve my image and social status.	0	0	0	0	0
Driving an electric vehicle would improve my lifestyle.	0	$\circ$	0	$\circ$	0
It is important to take care of the environment.	0	0	0	0	0
For the purchase of an EV, I am motivated by a lower contamination of an EV (compared to an ICE).	0	0	0	0	0
For the purchase of an EV, I am motivated by an eco-friendly image towards others (others will think that I care about the environment).		0	•	0	•
Individuals who purchase an EV have a better status in society.	0	0	0	0	0
A (penalty) tax for ICE would be fair and just.	0	0	0	0	0
The purchase of an electric vehicle should be incentivised by financial advantages.	0	0	0	0	0
I am willing to pay more for a technology with a lower contamination.	0	0	0	0	0
The lower consumption (cost) of an electric vehicle can compensate for a higher initial price of EVs vs. traditional cars.	0	0	0	0	0
The lower running costs for workshop, parts, maintenance etc. can compensate for the higher initial price of electric vehicles vs. traditional cars.	•	0	0	0	0

18. Please indicate from a scale from 1 (completely disagree) to 5 (completely agree) for the following assumptions of why electric vehicles are not sold more often.

# Electric vehicles are not sold more often due to... $\ensuremath{\, \bigcirc}$ o

	1 (completely disagree)	2 (disagree)	3 (neutral)	4 (agree)	5 (completely agree)
the high purchase price.	0	$\bigcirc$	$\bigcirc$	0	0
the fact of not having a private parking space to install chargers (Wallbox).	0	0	0	0	0
the little information provided about electric vehicles.	•	0	0	0	0
the lack of knowledge about electric vehicles of sales advisors in dealerships	0	0	0	0	0
the lack of public chargers.	0	$\bigcirc$	$\bigcirc$	0	0
the cost of electricity to charge the car.	́ О	$\bigcirc$	$\bigcirc$	$\bigcirc$	0
the performance of the electric vehicle.	0	$\bigcirc$	$\circ$	0	0
the limited range of electric vehicles.	0	$\bigcirc$	$\bigcirc$	0	0
the effort (approval by community) to install a private charger in a shared parking space.	0	0	0	0	0

19. Have you had previous experience with electic vehicles (EVs)?  $\, O \,$  o

O Yes. Positive experience.

○ Yes. Negative experience.

○ No. No experience at all.

20. If negative, what are/ were the reasons?  $\, \heartsuit \,$  o

# **Electric Vehicles - PhD survey**

# Part 2

Thank you so far for all your answers! Your answers and your time is very much appreciated.

For this part, the focus is on pure BEV - Battery Electric Vehicles.

As previously stated, this survey guarantees anonymity and strongly suggests that there are no correct or incorrect options in your answers. All data will be analyzed in an aggregated way only and used for research purposes only.

21. I have had a driving experience with a battery electric vehicle (BEV) for at least once.  $\heartsuit$  o

O Yes. Positive experience.

Yes. Negative experience.

○ No. No experience at all.

22. I am regularly driving a battery electric vehicle (BEV) (regular experience). 오 o

Yes, at least once a month.
 Yes, every day.

○ Yes, at least once a week. ○ No

○ Yes, at least three times a week.

23. Please indicated on a Scale from 1 (unfavorable) to 5 (favorable): 🜻 o

	1	2	з	4	5
I consider the adoption (purchase) of a Battery Electric Vehicle BEV as (unfavorable 1 – favorable 5)	0	0	0	0	0

# 24. Please indicated on a Scale from 1 (negative) to 5 (positive): 오 o

	1	2	3	4	5
I consider the adoption (purchase) of a Battery Electric Vehicle BEV as (negative 1 – positive 5)	0	0	0	0	0

# 25. Please indicated on a Scale from 1 (undesirable) to 5 (desirable): 🜻 o

	1	2	3	4	5
I consider the adoption (purchase) of Battery Electric Vehicle BEV as (undesirable 1 – desirable 5)	0	0	0	0	0

# 26. Please indicated on a Scale from 1 (strongly disagree) to 5 (strongly agree): $\heartsuit$ o

	1	2	3	4	5
It is environmental- friendly to buy Battery Electric Vehicles (BEVs): (strongly disagree 1 to strongly agree 5)	0	0	0	0	0

# 27. Please indicated on a Scale from Definitely false (1) to definitely true (5). $\, \diamondsuit \,$ o

	1	2	3	4	5
I can buy a BEV if I wanted to.	0	0	0	0	0
The price of a BEV is important to me when I decide to adopt.	0	0	$\bigcirc$	0	0
I can find where to buy a BEV if I wanted to.	0	0	0	0	0
It is mostly up to me to buy or not to buy a BEV.	0	$\bigcirc$	0	0	0

# 28. Please indicate on a Scale from 1 (strongly disagree) to 5 (strongly agree) ♀ o

	1 (strongly disagree)	2 (disagree)	3 (neutral)	4 (agree)	5 (strongly agree)
Most people who are important to me think I should adopt a BEV when adopting a vehicle in the near future.	0	0	0	0	0
I think that many people who are important to me expect that I buy an environmentally friendly car such as a BEV.	0	0	0	0	0
People whose opinion I value would prefer that I adopt a BEV when adopting a vehicle in the near future.	0	0	0	0	0
While adopting a new vehicle, I consider the wishes of other people who are important to me.	0	0	0	0	0
If I buy a BEV, then most people who are important to me would also buy a BEV.	0	0	0	0	0

# 29. Please indicate on a Scale from Definitely false (1) to definitely true (5). $\heartsuit$ o

	1 (definitely false)	2 (false)	3 (neutral)	4 (true)	5 (definitely true)
I believe it is my moral responsibility to reduce environmental pollution and greenhouse gases emissions.	0	0	0	0	0
If I buy a vehicle, I feel morally obliged to buy a BEV, regardless of what other people do.	0	0	0	0	0
I take environment consequences into account while I adopt a vehicle.	0	0	0	0	0
I feel obliged to take the environmental consequences of vehicle use into account when making adoption choices.	0	0	0	0	0

# 30. Please indicate on a Scale from 1 (strongly disagree) to 5 (strongly agree) $\, \heartsuit \,$ o

	1 (strongly disagree)	2 (disagree)	3 (neutral)	4 (agree)	5 (strongly agree)
I think we as individuals have the responsibility to protect the environment.	0	0	0	0	0
I am very concerned about the environment.	0	0	0	$\bigcirc$	0
I think the environmental issues are becoming more serious in recent years.	0	0	0	0	0
I think we should live in harmony with the environment for achieving sustainable development.	0	0	0	0	0
I take environmental consequences into account while I adopt a vehicle.	0	0	0	0	0

# 31. Please indicate on a Scale from 1 (strongly disagree) to 5 (strongly agree) 🗢 o

	1 (strongly disagree)	2 (disagree)	3 (neutral)	4 (agree)	5 (strongly agree)
I am willing to adopt a BEV when adopting a vehicle in the near future.	0	0	0	0	0
I intend to adopt a BEV when adopting a vehicle in the near future.	0	0	0	0	0
I plan to adopt a BEV when adopting a vehicle in the near future.	0	0	0	0	0

# 32. Please indicate on a Scale from 1 (strongly disagree) to 5 (strongly agree) $\,$ $\,$ $\,$ o $\,$

	1 (strongly disagree)	2 (disagree)	3 (neutral)	4 (agree)	5 (strongly agree)
I prefer blue to other colors.	0	0	$\bigcirc$	0	0
I like the color blue.	0	0	$\bigcirc$	0	$\bigcirc$
I like blue clothes.	0	$\bigcirc$	$\bigcirc$	0	0

# 33. What usage of Battery Electric Vehicle (BEV) do you make? $\, Q \,$ o

O Never	○ Once a week
○ Once a year	Once every 3-4 days
○ Once in 6 months	Every 2-3 days
Once in 3 months	◯ Every day

or Copy and paste questions	• NEW QUESTION



# Appendix 11: Harmans one-factor test (Chapter 3)

Revie	ew	тч×							
	Command	_rc	. factor SEM_EC1 :			C4 SEM_EC5	SEM_ATT1 SH	EM_ATT2	SEM_ATT3 SEM_PC
	import excel "C:\Users\Kat		> SEM_BEV_Adopt2	SEM_BEV_Adopt	3, pef				
2	mca Gender Edu PrevExp2		(obs=1816)						
3	mcaplot, overlay legend(of								
4	label define gender 1 "Man		Factor analysis/co				Number of		= 1816
5	label define previous exper		Method: princ: Rotation: (un:		factor	5	Retained Number of		
6	label values PrevExp2 previ		Rocacion: (un.	cotated)			Number of	r parama	9 - 100
7	label values Gender gender	-		-					
8	label define Education 2 "H		Factor	Eigenvalue	Diff	erence	Proport:	ion Cu	umulative
9	label values Edu Education 2 Pl.			Dagenread		exerioe			
10	tabulate Edu		Factor1	7.1930	5 4	.26064	0.3	270	0.3270
11	label define Education 1 "N		Factor2	2.9324	2 1	.16430	0.13	333	0.4602
			Factor3	1.7681	2 0	.14238	0.0	804	0.5406
12	tabulate Edu		Factor4	1.6257		.46405	0.0	739	0.6145
13	gen edu2 = 1 if Edu<=3		Factor5	1.1616		.22797	0.0		0.6673
14	replace edu2=2 if Edu>3		Factor6	0.9337:		.21111	0.0		0.7098
15	tabulate edu2		Factor7	0.7226		.11033	0.0		0.7426
16	label define Edu2 1 "Bachel		Factor8	0.6122		.02622	0.0		0.7704
17	label values edu2 Edu2		Factor9	0.5860		.02476	0.0		0.7971
18	tabulate edu2		Factor10	0.5613		.02267	0.0		0.8226
19	mca Gender edu2 PrevExp2		Factor11	0.5386		.11471	0.0		0.8471
20	mcaplot, overlay legend(of		Factor12	0.4239		.01607	0.0		0.8663
21	mca Gender Edu PrevExp2		Factor13	0.4078		.03918	0.0		0.8849
22	mcaplot, overlay legend(of		Factor14 Factor15	0.3686		.01666	0.0		0.9016
	predict d1 d2		Factoris Factori6	0.3520		.00900	0.0		0.9176
24	gen profile =1 if d1>=0		Factorie Factori7	0.3430		.02848	0.0		0.9332
25	replace profile = 2 if d1<0		Factor17	0.3145		.03004	0.0		0.9475
25	tabulate profile = 2 if d1<0		Factor19	0.2845		.02753	0.0		0.9732
			Factor20	0.2532		.02165	0.0		0.9847
27	label define profile 1 "Wom.	-	Factor21	0.2315		.12734	0.0		0.9953
28	label values profile profile		Factor22	0.1042			0.00		1.0000
	tab profile						,	-	
	save "C:\Users\Kathrin\Doc		LR test: indep	pendent vs. s	turated	: chi2(231	) = 2.2e+04	Prob>ch	ni2 = 0.0000
31	export excel using "Final C								
32	factor SEM_EC1 SEM_EC2 S		Factor loadings ()	pattern matri:	() and u	nique vari	ances		
			Variable	Factor1	factor2	Factor3	Factor4	Factor5	5 Uniqueness
			SEM EC1	0.5068	0.5657	0.0633	0.0875	0.2226	5 0.3620
			SEM EC2	0.5710	0.5667	0.1056	-0.0592	0.0839	0.3311
			SEM EC3		0.5351	-0.0262	0.0258	0.3375	
			SEM_EC4	0.4787	0.5865	0.0074	0.0138	0.2598	0.3591

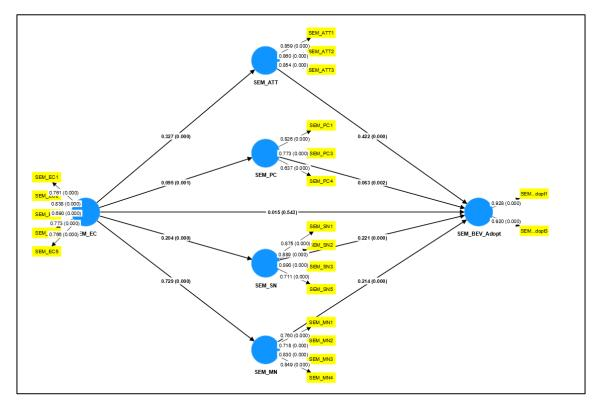
# Appendix 12: Loading items SEM (Chapter 3)

	SEM_ATT	SEM_BEV_Adopt	SEM_EC	SEM_MN	SEM_PC	SEM_SN
SEM_ATT1	0.838					
SEM_ATT2	0.847					
SEM_ATT3	0.842					
SEM_ATT4	0.613					
SEM_BEV_Adopt1		0.897				
SEM_BEV_Adopt2		0.958				
SEM_BEV_Adopt3		0.928				
SEM_EC1			0.762			
SEM_EC2			0.837			
SEM_EC3			0.693			
SEM_EC4			0.775			
SEM_EC5			0.763			
SEM_MN1				0.759		
SEM_MN2				0.721		
SEM_MN3				0.829		
SEM_MN4				0.848		
SEM_PC1					0.696	
SEM_PC2					0.402	
SEM_PC3					0.743	
SEM_PC4					0.558	
SEM_SN1						0.865
SEM_SN2						0.880
SEM_SN3						0.882
SEM_SN4						0.471
SEM_SN5						0.722

	SEM_ATT	SEM_BEV_Adopt	SEM_EC	SEM_MN	SEM_PBC	SEM_SN
SEM_ATT1	0,838					
SEM_ATT2	0,846					
SEM_ATT3	0,843					
SEM_ATT4	0,616					
SEM_BEV_Adopt1		0,929				
SEM_BEV_Adopt3		0,919				
SEM_EC1			0,763			
SEM_EC2			0,838			
SEM_EC3			0,694			
SEM_EC4			0,776			
SEM_EC5			0,762			
SEM_MN1				0,760		
SEM_MN2				0,718		
SEM_MN3				0,830		
SEM_MN4				0,849		
SEM_PBC1					0,676	
SEM_PBC2					0,430	
SEM_PBC3					0,742	
SEM_PBC4					0,546	
SEM_SN1						0,865
SEM_SN2						0,880
SEM_SN3						0,882
SEM_SN4						0,472
SEM_SN5						0,723

# Appendix 13: Convergent Validity Outer Loadings all items included except AI2 (Chapter 3)

Appendix 14: Bootstrapping Path coefficients (Chapter 3)



# Appendix 15: sFrancia Test Stata Results (Chapter 3)

sfrancia SEM\_ATT1 SEM\_ATT2 SEM\_ATT3 SEM\_ATT4 SEM\_PC1 SEM\_PC2 SEM\_PC3 SEM\_PC4 SEM\_SN1 SEM\_SN3 SEM\_SN4 SEM\_SN5 SEM\_MN1 SEM\_MN3 SEM\_MN3 SEM\_MN4 SEM\_EC1 SEM\_EC2 SEM\_EC3 SEM\_EC4 SEM\_EC5 SEM\_BEV\_Adopt1 SEM\_BEV\_Adopt2 SEM\_BEV\_Adopt3

Variable	Obs	W'	V'	Z	Prob>z
SEM_ATT1	1,816	0.99113	10.204	5.528	0.00001
SEM_ATT2	1,816	0.99210	9.088	5.252	0.00001
SEM_ATT3	1,816	0.99305	7.986	4.945	0.00001
SEM_ATT4	1,816	0.98202	20.671	7.208	0.00001
SEM_PBC1	1,816	0.99428	6.582	4.485	0.00001
SEM_PBC2	1,816	0.97471	29.080	8.020	0.00001
SEM_PBC3	1,816	0.99614	4.444	3.550	0.00019
SEM_PBC4	1,816	0.99309	7.947	4.933	0.00001
SEM_SN1	1,816	0.99866	1.537	1.023	0.15316
SEM_SN2	1,816	0.99933	0.770	-0.623	0.73321
SEM_SN3	1,816	0.99745	2.935	2.562	0.00520
SEM_SN4	1,816	0.99354	7.425	4.772	0.00001
SEM_SN5	1,816	0.99832	1.927	1.561	0.05924
SEM_MN1	1,816	0.97292	31.142	8.183	0.00001
SEM_MN2	1,816	0.99788	2.432	2.115	0.01720
SEM_MN3	1,816	0.98696	14.996	6.444	0.00001
SEM_MN4	1,816	0.99076	10.624	5.624	0.00001
SEM_EC1	1,816	0.96390	41.507	8.867	0.00001
SEM_EC2	1,816	0.98907	12.571	6.024	0.00001
SEM_EC3	1,816	0.96017	45.798	9.101	0.00001
SEM_EC4	1,816	0.96499	40.259	8.795	0.00001
SEM_EC5	1,816	0.99188	9.339	5.317	0.00001
SEM_BEV_Ad~1	1,816	0.98843	13.299	6.159	0.00001
SEM_BEV_Ad~2	1,816	0.99863	1.579	1.088	0.13837
SEM_BEV_Ad~3	1,816	0.99912	1.011	0.026	0.48967

### Appendix 16: Published Paper Transportation Research Part D

Transportation Research Part D 114 (2023) 103530



# Consumers' preferences for electric vehicles: The role of status and reputation



# Kathrin Monika Buhmann\*, Josep Rialp Criado\*

Department of Business, Universitat Autonoma de Barcelona, Spain

A R T I C L E I N F O	ABSTRACT
Keywordz: Electric Vehicles Consumer behavior Adoption Pricing Preferences Sustainability issues	This paper provides insight into motivational reasons for consumers' preferences for Electric Vehicles (EVs) assuming equal and different prices between EVs and traditional vehicles. Refer- ring to consumer behavior, it shows that reputation-driven consumers prefer EVs only when the purchase price is more expensive than that of other vehicles, thus suggesting that true environ- mental concern is attenuated by reputation motives; and that the desirability of EVs as sustainable products only increases if prices are more expensive. It provides insights into the influence of sociodemographic variables, car attributes and external environmental factors. The study offers an empirical approach with a sample set of more than 2.000 responses. Different logit models are estimated to explore the factors influencing the preference for an EV. It is found that age, being male, having children, education, living in urban areas, and previous experience positively in- fluence EV adoption. Better infrastructure and information availability help to promote EVs.

### 1. Introduction

Climate change with its anthropogenic consequences is widely-debated by the public, and considered proven within the scientific community (Jochem et al., 2015). EVs are defined as a possible solution to overcome environmental concerns; however, the transport sector is responsible for 24% of direct CO2 emissions from fuel combustion (IAE, 2020). Although greenhouse gas emissions (GHG) from the EU transport sector decreased in 2020, this decrease refers to the decrease in activity due to the Covid-19 pandemic, and road transport remains the main GHG contributor of all transport emissions (EEA, 2021). According to some sources, road transport emissions have even increased despite slow but steady progress in electrification (IAE, 2020). Air pollution in cities and the growing environmental concerns of consumers have led to an increased demand for responsible action on the part of both businesses and consumers. Many governments around the world are trying to promote EVs to increase their market diffusion. In recent years, Plug-in Hybrid Electric Vehicles (PHEVs) and Battery Electric Vehicles (BEVs) have become more prominent in the field of sustainable transportation. However, despite the growing demand, the market share of EVs is still limited, counting for only 2.7% for BEV and 4.9% for PHEVs of all cars registered in Spain in 2021 (MSI Iberia, 2022).

In order to increase the market share of EVs, it is crucial to analyze and understand consumer perception and behavior. Consumer behavior is shaped by social, economic, and environmental concerns that lead to new consumer demands and therefore require

https://doi.org/10.1016/j.trd.2022.103530

Received 8 April 2022; Received in revised form 4 November 2022; Accepted 5 November 2022

Abbreviations: AFCVs, Alternative Fuel Vehicles; BEVs, Battery Electric Vehicles; CO2, Carbon dioxide; EFA, Exploratory Factor Analysis; EU, European Union; EVs, Electric Vehicles; GHG, Greenhouse Gases; HEVs, Hybrid Electric Vehicles; ICE, Internal Combustion Engine; ICEVs, Internal Combustion Engine Vehicles; PHEVs, Plug-in Hybrid Electric Vehicles.

<sup>\*</sup> Corresponding authors.

E-mail addresses: kathrin.buhmann@gmail.com (K.M. Buhmann), josep.rialp@uab.cat (J.R. Criado).

Available online 6 December 2022 1361-9209/© 2022 The Author(s). Published by Elsevier Ltd. This is an open access article under the CC BY license (http://creativecommons.org/licenses/by/4.0/).

### Transportation Research Part D 114 (2023) 103530

different strategies for companies (Hofenk et al., 2019). More and more attention is being paid to sustainable consumer research; however, it is still underrepresented, and more research is needed. Based on these arguments, in this manuscript the authors analyze consumer behavior towards EVs as a sustainable innovation and analyze consumer preferences if all cars cost the same.

In detail, this paper addresses the following research questions:

- In line with previous literature, what are the factors that influence the preference and adoption of EVs? By answering this question, the research is able to answer the following:
  - a. What does a Spanish consumer of EVs look like (sociodemographic variables)?
  - b. What effect do experience, governmental incentives, information availability, and other car attributes have on EV preference?

In this case, the dependent variable focuses on a variable that includes whether a consumer prefers to buy an electric or others, more traditional cars (1 = Yes, EV; 0 = No EV). This research question adds further evidence to the existing literature on potential consumers in Spain, a Southern European country where such profiling is lacking. Moreover, it compares previous results and fulfills future research recommendations for the "experience" variable.

- In order to shed light on the importance of consumer behavior, are consumers' status, reputation, and image driven when adopting EVo?
  - a. With respect to the different technologies of a car, if all types of car technology cost the same, would a consumer prefer to buy an electric or gasoline/diesel car?
  - b. Are consumers rather driven by reputation when purchasing an EV?

In this case, the dependent variable focuses on consumer preferences if EVs cost the same as other cars, that is to say, if all cars have the same purchase price, regardless of technological differences. This research question helps to obtain results on the importance of status and reputation.

The present study contributes to the literature by gaining insights into consumer behavior for EVs, especially by analyzing consumers' behavior and preferences with equal and different prices for EV compared to Internal Combustion Engine Vehicles (ICEV). Consistent with previous literature, it also identifies the sociodemographic characteristics of EV consumers, focusing on experience while applying a structured and comprehensive approach to include environmental aspects and car attributes.

The explanatory research is based on a solid theoretical foundation related to consumer behavior. Based on the theoretical framework and the empirical study, car attributes and external attributes, environmental settings that could influence the preference for EVs are discussed. Current literature has analyzed the factors of EV adoption and their motivators and barriers; however, this paper provides a holistic overview of different factors for EV adoption and a better understanding of consumer behavior and car preferences if EVs cost the same as other cars. The results show clear policy implications, indicating the importance of the availability of information on EVs, a better infrastructure to charge EVs, and governmental incentives to promote EVs.

To accomplish the aforementioned objectives, the rest of the paper is organized as follows. First, in Section 2 a review of the literature is presented, then the conceptual model guiding this research is presented, followed by the hypotheses. Section 3 explains the variables extracted from the survey and Section 4 shows the empirical results of both research questions. In this section, special emphasis is placed on consumer behavior in relation to status- and reputation-driven factors. Finally, Section 5 shows the main conclusions as well as the limitations of the current research and future lines of research.

### 2. Literature review, conceptual model, and hypotheses

### 2.1. Different types of EVs

In order to develop a search related to the topic of interest, it is necessary to explain that "EV" is a general term for electric vehicles and includes different types of electric technologies. Table 8 in the appendix explains the different types of EVs so that we can specify the coverage of the present research. This study focuses on EVs in general.

### 2.2. Past Research, theoretical framework, and respective hypothesis

In order to identify relevant studies that help to accomplish the objectives of this research, a literature review was conducted (see Table 9). The search for research studies published in peer-reviewed journals included keyword combinations such as Electric Vehicles, preference, adoption, consumer behavior, and consumer attitudes. It is important to note that this paper aims to analyze consumer behavior for EV preferences from a Marketing and managerial perspective, thus excluding engineering papers and other areas irrelevant to this research.

An increasing amount of research on consumers' purchase intentions and preferences is found as well as the role of self-image when purchasing green products (e.g., Hahnel et al., 2014; Ozaki, 2011; Lane and Potter, 2007; Hur et al., 2013; Herberz et al., 2020; Griskevicius et al., 2010; Hafner et al., 2017). According to previous literature, consumer behavior plays an important role in the adoption of new technologies, such as EVs, which are considered a sustainable solution. In this research, it is of interest to investigate consumers' motivations and preferences for sustainable behavior.

The paper distinguishes itself from other papers in its approach of systematically applying a comprehensive analysis of EV

### Transportation Research Part D 114 (2023) 103530

consumers with respect to three subcategories (consumers' demographic variables, car attributes, environmental settings) and then by comparing the model to a second model with another dependent variable representing the impact of consumer preferences if EVs cost the same as other cars. Our results highlight the importance of symbolic attributes, such as status, reputation and image, in opting for EVs.

Based on the literature review, we have identified three pillars that aggregate different variables that influence the preference for EVs: (1) the consumer, (2) car attributes, and (3) environmental settings. By doing so, we aim to answer the research questions stated above via a holistic approach. Li et al. (2017a, 2017b) applied a systematic structured approach and divided their systematic literature review also into three types: (1) demographic, (2) situational, and (3) psychological factors. Likewise, Lane and Potter (2007) illustrated the factors for the adoption of EV with situational and psychological factors, whereby situational factors include environmental settings, such as regulations or infrastructure, and psychological factors include attitudes, symbols, influences, etc.

### 2.2.1. Consumers' variables & behavior

In general, the literature has shown contradictory results for demographic variables of EV consumers. Previous studies have provided evidence that females are more environmentally concerned than men are and thus more willing to buy green products (Johansson-Stenman and Martinsson, 2006; Knez et al., 2014; Prakash et al., 2014; Jansson et al., 2017; Simsekoglu and Nayum, 2018; Yang et al. 2019). Sovacool et al. (2019) explained, based on "gendering of (electric) mobility" references going back to 1880, that the gender discussion was already prevalent in the earliest discussions about automobiles when EVs were more common and had a larger market share. Plötz et al. (2014)found that it is rather men who are the first buyers of EVs.

H1: Females are more likely to prefer EVs than men.

Regarding the variable age, the results of the current literature are inconsistent. On the one hand, the existing literature shows evidence that green consumers are rather young (Hackbarth and Madlener, 2016; Hidrue et al., 2011; Knez et al., 2014; Laroche et al. 2001; Mukherjee and Ryan, 2020; Sanitthangkul et al., 2012). In contrast, other authors have found that older consumers are willing to purchase an EV (Jansson et al., 2017; Zhang et al., 2011). Plötz et al. (2014) and Peters and Dütschke (2014) found that middle-aged men are the most likely group of private EV buyers. Johansson-Stemman and Martinsson (2006) concluded that age had a positive influence, claiming that older people buy this type of green product.

H2: The younger the consumer, the higher the likelihood of preferring an EV over an ICEV.

There is evidence in the literature that individuals with higher education are more environmentally concerned and thus more willing to purchase an EV (Hidrue et al., 2011; Jansson et al., 2017; Mukherjee and Ryan, 2020; Sanitthangkul et al., 2012; Olson, 2013). Nayum and Klöckner (2014) found that higher education had a positive impact on the purchase of more fuel-efficient cars. However, there are also research studies that show a negative influence of education on EV adoption, meaning that less educated consumers are more likely to purchase EVs (Hackbarth and Madlener, 2016; Johansson-Stemman and Martinsson, 2006; Zhang et al., 2011).

H3: Higher education leads to an increased probability of preferring an EV over an ICEV.

For the variable income, different effects have been found in different studies. Bjerkan et al. (2016) concluded that income levels matter only when consumers compare the usage costs of BEVs and ICEVs. When the purchase cost of a BEV and ICEV is similar, people with lower incomes favor the option with lower usage costs. In line with this, Plötz et al (2016; 2017); Junquera et al. (2016), and Erdem et al. (2010) found that consumers with higher incomes were more likely to adopt an EV. In contrast, Nayum and Klöckner (2014) found that household income had a negative effect on purchasing a fuel-efficient vehicle. In accordance with this, Gleim and Lawson (2014) found through cluster analysis that the group with the highest average income did not have the highest purchase intention toward green products. Sanithangkul et al. (2012) found no significant influence of income in determining the attitude toward eco-cars, which is in line with the studies by Egbue and Long (2012), Knez et al. (2014), Hidrue et al. (2011).

H4: Higher income leads to an increased probability of preferring an EV.

With reference to the living area of consumers, Mukherjee and Ryan (2020) showed that BEV owners tended to live in urban centers with very high population densities. In contrast, Plotz et al. (2014) found that the most likely group of EV buyers lived in rural or suburban areas. However, as is later stated in the limitations section, it is important to consider whether more educated people rather live in urban areas and less educated people in rural areas, which could also affect whether or not they own an EV. In addition, there are more cities that limit access to the city center to cars with reduced or no CO<sub>2</sub> emissions, which could also affect the decision concerning which car technology to buy.

H5: Living in urban areas leads to an increased probability of preferring an EV.

It is also of interest whether having children, that is to say a family with more family members, increases the preference for an EV (Zhang et al., 2011; Nayum and Klöckner, 2014).

H6: Having children leads to an increased probability of preferring an EV.

Furthermore, car ownership seems to positively influence the purchase intention toward EVs. Zhang et al. (2011) showed that the number of vehicles owned by a family increased the willingness to purchase an EV. Nayum and Klöckner (2014) showed that a higher number of cars in the household positively impacted the purchase of more fuel-efficient cars. Hidrue et al. (2011) investigated the fact of owning multiple cars and found that it decreased the probability of being in the groups supporting EVs. It is also important to consider that nowadays the younger generation tends not to purchase a car of their own. This fact could influence the later results of the research as younger people do not necessarily own cars anymore.

H7: Possessing a car (independent of model) leads to an increased probability of preferring an EV.

Another important factor to consider is the impact of experience on EV uptake. As Liu et al. (2020) summarized, there are several studies analyzing the impact of experience on the adoption of BEVs but without general consensus. There are several studies that have

### Transportation Research Part D 114 (2023) 103530

investigated the role of direct BEV experience for its adoption or purchase intention (Günther et al., 2019; Liu et al., 2020; Nayum et al., 2016; Schmalfuß et al., 2014; Schmalfuß et al. 2017; Peters and Dütschke, 2014; Jensen et al., 2013). Individuals with BEV experience accepted higher purchase prices and showed a higher willingness to pay more for a BEV compared to individuals who had no experience (Larson et al., 2014; Peters and Dütschke, 2014). Hahnel et al. (2014) summarized from other authors that previous experience positively influenced the willingness to drive an EV. Herberz et al. (2020) concluded that first-hand experience with an unfamiliar technology helps to incentivize the purchase of sustainable products. The study by Xu et al. (2020) showed that consumers' EV driving experience had a significantly positive effect on consumers' intention to adopt EVs. Skippon et al. (2016) analyzed the influence of having had experience with a BEV and found that willingness to consider a BEV declined after experiencing this type of car in a controlled trial. Bühler et al. (2014) found a positive significant effect of experience on the general perceptions on EVs but not on purchase intentions for EVs. Rauh et al. (2020) showed that practical driving experience, together with range-related knowledge, reduced so-called range anxiety or stress, resulting in experience as a means to overcome range anxiety as a barrier.

H8: Having had previous experience leads to an increased probability of preferring an EV.

As previously mentioned, consumer behavior and attitudes toward sustainable behavior are gaining more attention, and studies highlight the importance of self-image when purchasing green products. Hahnel et al. (2014) explained that consumers use products to define and express their self-image and match it with the "value-expressive attributes of the products." (p. 318) Johansson-Stenman and Martinsson (2006) explained that individuals often want others to have a good impression of them with social approval and esteem, in other words, to use products to make people believe that they are more environmentally friendly and socially responsible than they really are. Individuals focus more on positive self-image than they care to admit, as "being motivated largely by status concerns is perceived to be an unfavorable character trait." (Johansson-Stenman and Martinsson, 2006, p.131). The authors defined this behavior as self-deception and explained that pretending to be very concerned about the environment can lead to a better selfimage, as others value the fact of "being" environmentally friendly. Rahmani and Loureiro (2019) showed that consumers buy EVs more for reputational issues rather than for environmental reasons. Ozaki (2011) has given evidence that people focus on their identity, image, values, and norms when adopting green technology, which is consistent with the study by Laroche et al. (2001). Moreover, Lane and Potter (2007) highlighted the importance and role of a car as a status symbol, and found evidence that consumers want others to know about their green vehicle, which should positively affect their image. Hur et al. (2013) explained that green products can represent the consumer's image or socially responsible values, and their use can show to which consumer group they belong. Hahnel et al. (2014) showed that the activation of pro-environmental values leads to lower price sensitivity to higher purchase prices of EVs. However, as Herberz et al. (2020) mentioned, it is important to keep in mind that "changing consumer behavior can be difficult, especially in conservative, slow-changing sectors such as the transportation domain" (p.102). Interestingly, Griskevicius et al. (2010) showed the interrelations of environmental behavior and status and found that "(...) a desire for status can spur self-sacrifice [that] also presents a powerful tool for motivating prosocial and proenvironmental action." (Griskevicius et al. 2010, p.402).

H9: Reputation- and status-driven consumers are more likely to prefer EVs.

### 2.2.2. Car attributes

There is a common understanding that a high purchase price is one of the main reasons why consumers hesitate to adopt EVs. The initial purchase price of EVs is usually higher than that of conventional cars, and the market share and diffusion of EVs may not increase if the purchase price does not decrease (Bjerkan et al., 2016; Cecere et al., 2018; Egbue and Long, 2012; Knez et al., 2014; Lane and Potter, 2007; Lieven et al., 2011; Ozaki, 2011). Ozaki (2011) has explained that individuals see green alternatives as too expensive, and Lieven et al. (2011) confirmed that "price is the top priority for both conventional and the electric vehicles (...)" (p. 139). Bjerkan et al. (2016) concluded that purchase cost reduction is the strongest incentive to promote BEV adoption.

H10 A higher list price for EV lowers the preference for EVs.

At the same time, lower consumption and lower maintenance costs can offset a higher purchase price (Egbue and Long, 2012; Gallagher and Muchlegger, 2011; Lane and Potter, 2007).

H11 Lower consumption and lower maintenance costs compensate for the higher purchase price of EVs and leads to an increased probability of preferring an EV.

In terms of car attributes, it has been shown that a higher range leads to higher acceptance of EVs and that a limited range has a negative impact on EV adoption, distribution, acceptance and usage (Barkenbus, 2020; Cecere et al., 2018; Egbue and Long, 2012; Günther et al., 2019; Hackbarth and Madlener, 2016; Hidrue et al. 2011; Hoen and Koetse, 2014; Lieven et al., 2011; Schneidereit et al. 2015). Hereby, range refers to the distance an EVs can travel before the battery needs to be recharged. Cecere et al. (2018) have suggested that manufacturers improve the quality of EVs' batteries to increase driving range in order to achieve greater diffusion of EVs. Franke and Krems (2013) has shown that, in particular, experienced EV drivers seek average and maximum range, while inexperienced drivers show weak affect towards range needs. Range anxiety is associated with higher range preferences, according to the trial study conducted by Franke and Krems (2013). Hereby, range anxiety refers to the fear of running out of battery before reaching a charging station.

H12 A higher range of EVs, leads to an increased probability of preferring an EV.

### 2.2.3. Environmental settings

Several authors have shown the importance of the development of charging infrastructures in order to promote EVs and have concluded that the availability of a functioning charging infrastructure is significantly related to BEV markets (Barkenbus, 2020; Hardman et al., 2018; Li et al., 2017a; Sierzchula et al., 2014). Oliveira et al. (2019) also pointed out the importance of including charging/ fueling infrastructure in future research for EV. Martínez-Lao et al. (2016) illustrated the need for "structured

### Transportation Research Part D 114 (2023) 103530

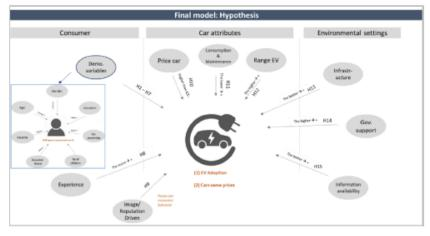


Fig. 1. Final model Overview.

implementation strategies" (p. 970) with public charging stations to enhance electric mobility. Hoen and Koetse (2014) demonstrated that charging potential and recharge time are limiting factors for preference choices for Alternative Fuel Vehicles (AFVs). Harrison and Thiel (2016) concluded that minimal infrastructural objectives could be advantageous; however, in their scenarios, the provision of charging points appeared to be weaker than other vehicles subsidies.

H13 Better infrastructure (charging stations, wallbox installations) the context shows leads to an increased probability of preferring an EV.

There are several studies showing the importance of governmental supports to further promote EV (Cordera et al., 2019; Gallagher and Muchlegger, 2011; Hardman et al., 2017; Li et al., 2019; Turcksin et al., 2013). Wang et al. (2017) divided policy measures into three categories, such as financial incentives, information provision, and convenience policy measure and displayed that all three catalogs are significantly related to EV adoption intention. Hackbarth and Madlener (2016) found that governmental purchase price subsidies were not sufficiently valued by consumers, although non-monetary government incentives and vehicle tax exemptions could increase the likelihood of choosing an AFV. Similarly, Mukherjee and Ryan (2020) has shown that financial incentives can especially encourage younger consumers with lower savings and also showed the positive impact of exclusive bus lanes or free parking while recharging. Zhang et al. (2011) found a negative influence of government policies on EV adoption.

H14 Governmental support for EVs leads to an increased probability of preferring an EV.

In order to overcome other barriers for EV adoption, it is necessary to improve the availability and diffusion of information about low emission cars. Some authors have shown that consumers are often resistant to new technologies because of their novelty, unfamiliarity, and uncertainty (Hidrue et al, 2011; Ozaki, 2011; Egbue and Long, 2012; Turcksin et al., 2013). Rezvani et al. (2015) showed that so-called "engaged green" consumers pursued a more technology-oriented lifestyle and were open to change. Rahmani and Loureiro (2019) found mistrust and misconceptions about this technology to be other reasons for a lack of interest.

H15 More available information combined with the know-how of dealers, leads to an increased probability of preferring an EV.

This literature review provides a comprehensive overview of existing studies that analyze the variables that motivate or hinder EV adoption. As stated by Nayum and Klöckner (2014), it is important not only to include sociodemographic factors but also psychological factors to avoid misguidance for industry and policy decisions.

### 2.3. Hypotheses and model

Following the literature review, our hypotheses refer to the following categories: (1) demographic factors including individual variables and experience, and consumer behavior; (2) car attributes, such as range, price, etc.; and (3) situational factors, such as environmental settings. Table 9 in the appendix shows the hypotheses with the respective study references.

### 2.3.1. Final model

Fig. 1 shows the final model, which is a logit regression, for this research in a visual approach. This study differs from previous studies by not only offering a complete overview of demographic variables of consumers but also by taking into consideration car attributes and environmental settings in the same model, with the objective of analyzing the factors that influence consumer intention to adopt EVs. Additionally, and more importantly, it analyzes the impact on consumer behavior if EVs cost the same as other cars, namely if EVs are not more expensive than traditional vehicles.

The model is built on the following:

# Table 1

### Transportation Research Part D 114 (2023) 103530

Variable	Question	Definition	Descriptive
Yea_EV_1_0	Based on the variable Future EV: Would you rather buy an electric or Diesel/Gasoline car as your next	0-50% = 0 -> No EV	0 = 64%/ 1 = 36% Std deviation: 30.23524
	future car? (Dummy variable)	51%-100% = 1 -> Yea EV	Min: 0 Max: 100
Car_sameprice	With regard to the different technologies of a car, if all types of cars cost the same, would you rather buy an electric or Diesel/ Gasoline car?	<ol> <li>Electric vehicle, 0 = Traditional vehicle (Diesel or Gazoline. ICE - internal combustion engine)</li> </ol>	1 = 82%, 0 = 18%
Driver License	Do you possess a driver's license?	1 = Si/Yes, 0 = No	90% Yea/ 10% No
Age	How old are you?	indication of age	Min: 18/ Max. 87
			Average 31 Std deviation: 13.00326
Gender	What is your gender?	0 = female, 1 = male	0 = 5496
			1 = 4696
Own_Car	Do you have a car (independently if it is a leasing,	0 = No, 1 = Yes, Petrol car, 2 = Yes, Diesel Car, 3 =	0 = 26%/1 = 36%/2 =
	financed, property)?	Others	30%
			3 = 8%
Type_car	What type of car would you like to buy as your next	1 = Gazoline/Gazolina, 2 = Diezel, 3 = Battery Electric	1 = 2196/2 = 1396/3 =
	one?	car/ Vehículo eléctrico de batería (BEV), 4 = Plug in Hybrid/Vehículo hibrido enchufable (PHEV), 5 = Othero	17%/ 4 = 21%/ 5 = 289
Puture_EV	How likely (in %) is it that you buy an electric vehicle (EV) as your next vehicle (0% not likely at all, 100% certain)?	Indication in 96	mean = 46%
Area	What area do you live in?	1 = City Center (urban area) / 2 = suburban area/ 3 = nural area	1 = 56%/2 = 31%/3 =
Bdu	What is your highest level of education?	2 = High school (Abitur), 3 = Bachelor Degree, 4 =	1396 2 = 1896/3 = 3896/4 =
bula	what is your highest level of education?	2 = High school (Abitur), 3 = Bachelor Degree, 4 = Master Degree, 5 = Doctor and above	2 = 1896/ 3 = 3896/ 4 = 2796/ 5 = 1796
Salary	What is your annual salary? (gross income)	Master Degree, $5 = \text{Doctor and above}$ $1 = \langle 20.000\%, 2 = 20.000\% \cdot 34.999\%, 3 = 35.000\% \cdot 34.999\%$	2/96/5 = 1/96 1 = 6196/2 = 1496/3 =
and y	what is your annual catary? (group income)	$1 = \langle 20.000\ell, 2 = 20.000\ell \cdot 54.999\ell, 3 = 55.000\ell \cdot 49.999\ell, 4 = 50.000\ell \cdot 64.999\ell, 5 = 65.000\ell \text{ or more}$	1 = 6190/2 = 1490/3 = 9%/4 = 6%/5 = 10%
Children	How many children do you have?	0 = none; 1 = 1; 2 = 2; 3 = 3; 4 = 4; 5 = 5  or more	0 = 79%/1 = 7%/2 =
		·	1196/3 = 396/4 = 0,14 5 = 0.05
PrevExp2	Have you had previous experience with electric vehicles (EVs)? Response	0 = No. No experience at all / $1 = Yea$	0 = 7896/1 = 2296

• Dependent variables: "EV Adoption" and "Cars same price".

• Independent variables: Demographic variables, car attributes, environmental settings

$$\begin{split} EV = b_0 + b_1 Age + b_2 Educ + b_3 \ Gender + b_4 \ Income + b_5 \ Owncar + b_6 \ Area + b_7 \ Children + b_8 \ Exper + b_9 \ Image + b_{10} \ Price car + b_{11} \ Consump + b_{12} \ Range + b_{13} \ Infrastructure + b_{14} \ Govsupport + b_{15} \ Infoavail + e \end{split}$$

# 3. Empirical analysis

In this section, we focus on the data set with which we worked and the analyses performed. The main techniques are: (i) factor analysis, which helps to reduce variables, and (ii) logit to determine the relevance of the factors for increasing the probability of considering purchasing an EV.

### 3.1. Data Collection: The survey

Data were collected via a web-based survey (Survey Monkey Platform, Premium member) through an online questionnaire. Distribution of the survey and participation were completely anonymous and without any remunerative aspects. Before issuing the final survey, an intense check-control process was carried out. The survey was sent to six experts from the automotive industry and four other persons, who were invited to comment. This improved the quality of the survey. The common method of online invitations sent via email was applied. The study was sent out from Barcelona, Spain and was conducted online during the months of March until May 2021. After passing several evaluation committees at the University of Autonoma de Barcelona, the survey was finally approved to be sent in both English and Spanish to the UABs data set. This data set consists of students, professors, and administrative employees.

The survey was not distributed through a paid-based platform due to lack of funding. Throughout the entire process, the utmost attention was paid to a careful sample design with a focus on controlling sampling errors and avoiding biases that could be introduced unconsciously. Subsequently, sample validation was also conducted to ensure that the sample was representative of the population, as explained in the following.

Regarding the sampling method, a quota sampling approach was developed for contacting people from the University Autonoma of Barcelona with the goal of obtaining a "quota" of each stratum of the population, according to gender and age (sampling people

### Transportation Research Part D 114 (2023) 103530

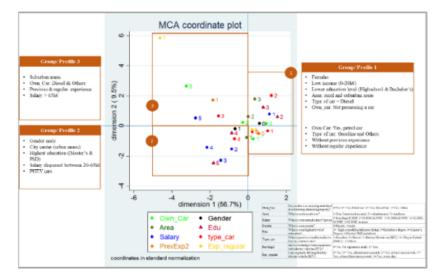


Fig. 2. Results MCA Analysis.

between 18 and 87 years old), in order to be more representative of the population of interest (Barcelona, Spain). Based on official sources from the National Institute of Statistics (INE, 2022) and focusing on the gender and age of the population for Barcelona from 18 years until 87 years with a sample of 4.46 million habitants, 48.4% were male and 51.6% were female. In order to determine the sample size, we considered an infinite population, a confidence level of 95%, with p = q = 0.5 and a sampling error of + 2%, which supposed a theoretical sample size of 2,400 observations.

The questionnaire consisted of two parts: the first part gave information on the profile of the respondents, including gender, age, education, income, and residential location, and the second part contained measurement items of additional variables of experience, preferences in cars, etc. In total, 2,198 answers were collected. In order to ensure the quality of the sample, 50 answers were excluded due to missing values for variables that will be used later to perform the two different factor analyses to be applied, resulting in a total sample of 2,148 responses.

The overall sample ranged in age from 18 to 87, with an average age of 31 years, which is a fairly young sample. When tabulating the sample by gender and age, we obtained 45.67% males and 54.32% females on the basis of 2,115 valid answers. The majority had an income of less than 20,000€ and up to 35,000€. Referring to official sites of population distribution in Spain (INE, 2022), the majority lived in urban areas, with 56% living in urban areas/ city areas and 31% in sub-urban areas, for a total of 87%. Comparing this figure to the Spanish Urban population (INE, 2022) an 80% of the population lives in urban areas in 2020. The difference with respect to the proportions in the population is + 2.7%. This sampling error is slightly above the theoretical one, so we consider that the sample obtained is an acceptable representation of the population of interest.

### 3.2. Data and Description of variables

In order to achieve the objectives of this work, the variables as found in Table 1 were defined.

The dependent variable "EV" asked about the preference for an EV or "other" and was changed into a binary variable for the sake of simplicity, with 1 as opting for an EV as a future car, and 0 for opting for "other". Interestingly, 64% would rather buy an "other" vehicle than an EV. If all vehicles cost the same, 82% would opt for an EV (variable "car\_sameprice"). Ninety percent of respondents possessed a driver's license, and 26% did not possess their own vehicle.

### 4. Empirical results

### 4.1. Most important factors when buying a new car

When analyzing the direct question "What are the most important factors when buying a new car? Indicate on a scale from "1 = not important at all" to "10 = most important," the factors price, driving range, and consumption (refers to fuel consumption) showed the highest importance. Interestingly, social acceptance had the lowest importance. This is an important finding for the following analysis when prices are assumed to be the same for all vehicles.

manufable "DecRie"

### Transportation Research Part D 114 (2023) 103530

### Table 2

New variable "Profile"		Description		
Category 1	profile = 1 if $d1 > 0$	• Females	Frequency	
		<ul> <li>Low income (0–20 k€)</li> </ul>	1.244	
Pemales with low income, low education level living in		<ul> <li>Low education level (Highschool and</li> </ul>	58%	
suburban and rural areas		Bachelors Degree)		
		<ul> <li>Area: rural and suburban areas</li> </ul>		
		<ul> <li>Type_car = Diesel</li> </ul>		
		<ul> <li>Own_car: Not possessing a car</li> </ul>		
		<ul> <li>Own Car: Yes, gasoline car</li> </ul>		
		<ul> <li>Type_car: Gasoline + Others</li> </ul>		
		<ul> <li>Without previous experience</li> </ul>		
		<ul> <li>Without regular experience</li> </ul>		
Category 2	profile = 2 if $d1 < 0$ and	Males	Frequency:	
Males with high education in city center and higher	d2 < 0	City center	583	
income		<ul> <li>Highest education (Masters and PhD)</li> </ul>	2796	
		<ul> <li>Income dispersed between 20 and 65 k€</li> </ul>		
		<ul> <li>PHEV cars</li> </ul>		
Category 3	profile = 3 if $d1 < 0$ and	<ul> <li>Suburban areas</li> </ul>	Frequency:	
Male with highest income living in suburban areas with	d2>0	<ul> <li>Own_Car: Diesel and Others</li> </ul>	323	
experience		<ul> <li>Previous and regular experience</li> </ul>	15%	
		<ul> <li>Income &gt; 65 k€</li> </ul>		

### 4.2. Exploratory Factor analysis

Due to the relationships among the explanatory quantitative variables, and with the purpose of avoiding future problems of collinearity in the explanatory analysis, we first conducted an Exploratory Factor Analysis (EFA) with all quantitative predictor variables (33 variables in total). These included those that loaded on factors listed in Table 10 in the appendix, with a total of nine carfactor importance items (measured on a 10-point Likert scale in response to the question, "What are the most important aspects when buying a new car?") and another 22 EV opinion items (measured on a 5-point Likert scale of agreement/disagreement). Additionally, the quantitative variables "age" and "children" were included in the EFA. Principal component factor analysis with varimax rotation was implemented. We considered only factors with an eigenvalue > 1 (number# of factors was 10). With 10 factors, we captured 60.31% of the total information contained in the original variables (kMO value: 0.753 and Bartlett's test for sphericity Chi-squared =  $16470.16^{***}$ , df = 528). In Table 12 and 13 in the appendix, we show the rotated factor loadings, eigenvalues, and the percentage of variance explained by each factor obtained through factor analysis.

### 4.3. Multiple correspondence analysis (MCA)

Due to possible relationships between the qualitative variables and in order to avoid future problems of collinearity in the explanatory analysis, we performed a Multiple Correspondence Analysis (MCA) for the qualitative variables (see Fig. 2). We worked with two dimensions because graphing is more intuitive. Furthermore, the principal inertia of dimension 1 was 0.024, and the principal inertia of dimension 2 was 0.004. The percentages of original information captured by these two dimensions were, respectively, 56.74% and 9.53%, with the cumulative percentage being 66.27%. For the MCA all qualitative variables were selected to check the possible dimensions and to provide a first interpretation.

In the upper right in Fig. 2 as "Group/Profile 1," we find the gender "female" and the income category 0–20 kF, combined with a lower education level (2) with High School (Bachillerato) and Bachelor. These individuals live in rural and suburban areas and do not own a car. In the same dimension of the coordinate plot < 0 are grouped individuals who own a gasoline car and would choose gasoline or others as future cars and who do not have any EV experience yet. On the left-hand side dimension, we find individuals who can be grouped into "Profile 2," that is, males living in the city center with the highest education level (master's and PhD) and a dispersed income level of 20 kF – 65 kF. Individuals who are grouped into "Profile 3" are those living in suburban areas, owning diesel cars & others, with previous and regular EV experience and the highest salary at > 65 kF. Although MCA helps to detect and represent underlying structures of categorical variables in order to define groups of individuals with a similar profile, it is possible that the groups included individuals who did not fit 100% into the profile definition.

In summary, MCA helped to reduce qualitative variables in only one variable "profile" with three subcategories (see Table 2). Later, in the regression analysis, the categories represented the initial variables.

### 4.4. Relationship between profiles and factors

As the factors were quantitative variables and profile was a qualitative variable with three categories, through one-way ANOVA, we tested whether the population means of the new quantitative variables (which were the factors obtained) were equal for the categories

### Transportation Research Part D 114 (2023) 103530

### Table 3

able o							
Oneway factors.							
oneway (factorX) ANOVA profile, tab	F	Prob > F	Variances homogeneity				
		(p-value)	Prob > chi2				
Factor 1: Reputation-Driven	6.32	0.0018	0.528				
Factor 2: Fitting necessities	10.26	0.0000	0.137				
Factor 3: Social status	6.29	0.0019	0.279				
Pactor 4: Performance	0.70	0.4946	0.068				
Factor 5: Price compensation	0.75	0.4702	0.147				
Factor 6: Life Stage	283.048(a)	0.0000	0.0000				
Pactor 7: Lack of knowledge	21.98	0.0000	0.578				
Factor 8: Missing infrastructure	2.305 (a)	0.1002	0.024				
Factor 9: Price of BV	19.19	0.0000	0.564				
Factor 10: Range Anxiety	4.10	0.0167	0.301				

(a)F value of applying fstar option. Based on the fact that variances homogeneity is not given for the factor "Life Stage" and "Missing infrastructure", the F-value represents the one obtained through fstar command in Stata.

### Table 4

Logit regression Model 1 Option 1.

Model 1 Option 1: Dependent Variable BV					
Definition Pactor	Coef	Std. Err.	P> s	Lower limit ci 95%	Upper limit ci 95%
Factor 1: Reputation-Driven	0.0844426	0.0540744	0.118	-0,0215	0.1904
Pactor 2: Fitting necessities	1.012105	0.0661058	0.000	0.8825	1.1416
Pactor 3: Social status	0.1690223	0.0535709	0.002	0.0640	0.2740
Pactor 4: Performance	0.4864028	0.0588977	0.000	0.3709	0.6018
Factor 5: Price compensation	0.4599024	0.056502	0.000	0.3491	0.5706
Pactor 6: Life Stage	0.2579496	0.0519183	0.000	0.1561	0.3597
Pactor 7: Lack of knowledge	-0.0025247	0.0543732	0.963	-0.1090	0.1040
Pactor 8: Missing infrastructure	-0.0412599	0.0535949	0.441	-0.1436	0.0637
Factor 9: Price of EV	-0.1288551	0.0556772	0.021	-0.2379	-0.0197
Pactor 10: Range Anxiety	0.0311045	0.0531473	0.558	-0.0730	0.1352
cons	-0.7759184	0.0560567	0.000	-0.8857	-0.6660

Log likelihood: -1073.1354.

Number of observ: 1985. LR chi2(10): 448.26.

Prob > chi2; 0.0000

Pseudo R2: 0.1728.

### of the variable "profile" (see Table 3).

All factors except "performance," "price compensation," and "missing infrastructure" showed a statistically significant difference in the means corresponding the three categories of "profiles." Therefore, only these factors, each unrelated to the variable "profile," were selected for the logit regression that included the profile variable to avoid potential collinearity. The close relationship between the profiles and factor 6 (life stage) probably arises because both represent socio-demographic differences.

### 4.5. Estimation of the explanatory model: Analysis

After defining the factors and the new categorical variable "profile," we checked their relations with the other variables before estimating the model. In order to overcome multicollinearity, we tested the variables for possible correlation problems between them. We related and hypothesized the factors obtained through EFA that did not show any multicollinearity with the variable "profile" and the preference for EV in the future. The analysis of this study includes robustness assessments, factor analysis, and multivariate logit analyses of the individuals' attitudinal and behavioral opinion towards EV.

In order to determine how the obtained factors and the profiles impacted on the dependent variable, attending to the nature of this variable, logit regression was implemented. There were two different approaches due to the relationship identified between "factors" and "profile": (1) used only the factors as explanatory variables (see 4.5.1) and, (2) worked with "profile" and factors not related to profile as explanatory variables (see 4.5.2). Option (2) helped us to verify and strengthen the results of option (1,) at least for the factors which were not related to profile. It is noteworthy to highlight that the survey asked about preferences and beliefs, so the interpretations were limited to the relationship between opinions and preferences.

### 4.5.1. Option 1: Logit regression only with factors

In a first assessment, a logit regression was performed only with the factors defined above. The Pseudo R-squared shown in the following tables refers to McFaddens  $R^{2}$  and is a measure of goodness of fit. The overall fit of the model was significant and the correctly classified observations were 72.80% (66.17% "yes" and 75.28% "no"). All factors except the factors "reputation-driven",

### Transportation Research Part D 114 (2023) 103530

### Table 5

Logit Regression Model 1 Option 2 (with "profile").

Model 1 Option 2						
Yea EV 1 0	Coef	Std. Err.	P> s	Lower limit ci 95%	Upper limit ci 95%	
Iprofile_2 (Male city center)	. 8,744,242	0.112426	0.000	0.6540	1.0947	
Iprofile 3 (Male highest salary)	. 8,970,386	0.1370168	0.000	0.6284	1.1655	
Factor 4:Performance	. 3,974,305	0.053762	0.000	0.2920	0.5028	
Factor 5: Price compensation	. 3,600,625	0.0513426	0.000	0.2594	0.4606	
Factor 8: Missing infrastructure	-0.0329299	0.0496488	0.507	-0.1302	0.0643	
cons	-1.011134	0.0683952	0.000	-1.1451	-0.8770	

Log likelihood: -1199.7339. Number of obs = 1985.

K.M. Buhmann and J.R. Criado

Prob > chi2 = 0.0000.Pseudo R2 = 0.0752.

### Table 6

Logit Regression Model 2 Option 1 ("Car\_sameprice").

Car_sameprice2	Coef	Std. Err.	p-value	Lower limit ci 95%	Upper limit ci 95%
Factor 1: Reputation-Driven	-0.4422998	0.0741533	0.000	-0,5876	-0.2969
Pactor 2: Fitting necessities	1.369866	0.0856904	0.000	1.2019	1.5378
Factor 3: Social status	0.4801909	0.0733781	0.000	0.3363	0.6240
Pactor 4: Performance	0.3579716	0.06851	0.000	0.2236	0.4922
Pactor 5: Price compensation	0.4091105	0.0711792	0.000	0.2696	0.5486
Pactor 6: Life Stage	0.0783293	0.070079	0.264	-0.0590	0.2156
Pactor 7: Lack of knowledge	0.2137138	0.0676224	0.002	0.0811	0.3462
Pactor 8: Missing infrastructure	-0.2510928	0.0717101	0.000	-0.3916	-0.1105
Factor 10: Range Anxiety	-0.2778786	0.0743539	0.000	-0.4236	-0.1321
conz	2.152514	0.0894543	0.000	1.9771	2.3278

Log likelihood: -656.81695. Number of observ: 1981. LR chi2(9) = 546.18. Prob > chi2 = 0.0000. Pseudo R2 = 0.2937.

Info: Factor 9 not included in this model (Price).

"lack of knowledge," "missing infrastructure" and "range anxiety" showed a significant effect (see Table 4). The more the EV fit the personal and professional "necessities," the higher the probability of preferring an EV as their next car. If consumers perceived that an EV could fit their professional and personal necessities, the higher the probability of purchasing one. "Social status" represented the understanding that an EV improves social status and image in society. The greater the attention paid to social status, the higher the probability of purchasing one. "Social status, the higher the probability of preferring an EV over a gasoline/ diesel vehicle as the next future car. Thus, status-driven consumers were more akin with one another in preferring and purchasing EVs compared to non status-driven consumers. The "performance" factor included car attributes, such as range, performance, consumption and emissions, and the better these data were for the vehicle, the higher the probability of preferring an EV. The factor "price compensation" showed a positive coefficient and included variables that defined that lower consumption and lower maintenance and consumption compensated for the initial purchase price. The "life stage" factor included the consumer's age and number of children, and the positive coefficient indicated that the older and the more children the consumer had, the higher the preference for an EV. The "price" factor included aspects related to the higher price for EVs and showed a negative coefficient, which means that the higher the price for EV, the lower the probability of purchasing an EV as their next car.

### 4.5.2. Option 2: Logit regression with "Profile" and not related factors

The global fit of the model considering the factors and profile was significant, and the correctly classified observations were 67.51% (58.75% "yes" and 69.72% "no"). As for the newly introduced variable "profile," we can see that belonging to profile 2 or 3, instead of profile 1, increased the preference for an EV as the next car compared to an ICEV (see Table 5). As explained above, profile 1 was made up of females with lower education levels and lower income, while profile 2 and 3 were made up of men with higher salaries and who owned cars. We can see that all categories were statistically significant, which means that profile 2 and 3 individuals were more likely to prefer an EV than the group of individuals assigned to profile 1.

In order to analyze the impact on the dependent variable, only the factors not related to profile were introduced: "performance," "price," and "missing infrastructure" (see Table 5). Two of these three factors were statistically significant. "Performance" showed

LR chi2(5) = 195.06.

statistical significance with a positive coefficient, so the better the technical data of an EV, the higher the preference for this type of technology. This coincided with the positive, significant results of the factor "price compensation".

### 4.6. Consumer behavior when assuming equal prices

In order to deepen the analysis of consumer attitudes, the hypothetical situation that EVs cost the same as other cars was introduced. Therefore, a new dependent variable "car\_sameprice" was introduced, which refers to the question that if EVs cost the same as other cars, which car would the consumer prefer. As previously explained, the variable "price" has a statistical significance impact on the purchase intention of EV and is therefore important to analyze. This approach helped to provide evidence on consumer behavior and to shed further light on the importance of reputation and image when adopting an EV. As previously explained, two different approaches to explanatory variables were used: (1) used only factors (see 4.6.1) and; (2) used "profile" and not related factors (see 4.6.2).

### 4.6.1. Option 1: Logit regression only with factors

First, a logit regression was conducted (see Table 6). The global fit of the model considering nine factors (factor price was excluded) was significant and the correctly classified observations were 85.71% (87.67% "yes" and 68.02% "no"). The factor "price" was excluded from this model as the dependent variable itself supposed that EVs cost the same as other cars. Factors "fitting necessities," "social status," "performance," "price compensation," and "lack of knowledge" showed statistical significance with positive signs. The factors "reputation-driven", "missing infrastructure" and "range anxiety" were statistically significant with negative coefficients. The factor "life stage" was not statistically significant in this model.

The factor "reputation driven," which had not shown a significant effect on the preference for EV in the first model, was significant in the second model with a negative coefficient, meaning the more consumers were driven by reputation (based on the vehicle's brand, design, social acceptance, and reputation), the less they opted for an EV in the situation that EVs cost the same. This is in line with the significance level of the factor "social status" in the first model. Considering the situation that EVs cost the same and the significance level of this factor, it showed that reputation-driven consumers were influenced by the higher price of an EV. Thus, reputation-driven consumers seemed to prefer higher-priced EVs to increase their status and reputation. As previously shown, this is in line with the study by Griskevicius et al. (2010), explaining that status motives increased the desirability of green products when they cost more than non green products.

The factors "fitting necessities," "social status," "performance," and "price compensation" can be interpreted in the same way as in Model 1. The factor "life stage", representing age and having children, showed a positive effect on the preference for an EV, without statistical significance if we assumed that car prices were the same. "Lack of knowledge," which had no significant effect on the probability of increasing one's preference for EVs according the first model, now became positive and significant. Therefore, if EVs cost the same as other cars, and the more information and knowledge about EVs was provided, it seems that consumers had a higher probability of preferring EVs over other cars. Factor "missing infrastructure" now showed a negative coefficient, which was interpreted as if infrastructure was lacking, consumers showed a decreasing probability of preferring EVs, assuming that the car prices were the same. The same happened for "range anxiety," which showed no significant effect on the probability of preferring EVs according to the first model, but when the assumption about the same price for all cars was introduced, "range anxiety" showed a negative coefficient, which led to the assumption that the worse the range, the lower the probability of preferring an EV. In summary, the results of the first option of the second model give additional information on factors that were not statistically relevant in the first model.

### 4.6.2. Option 2: Logit regression with "Profile" and not related factors

In line with the previous approach in Model 1 Option 2, the new dependent variable was also compared with the created variable "profile" and the factors "performance," "price compensation," and "missing infrastructure," which were factors not related to profile (see Table 7). The overall fit of the model considering the three factors and "profile" was significant, and the correctly classified observations was 82.23% (82.28% "yes" and 66.67% "no"). Category 2 of the newly created variable "profile" showed statistical relevance, meaning that male consumers living in the city center showed a higher probability of buying an EV compared to female

### Table 7

Logit Regression Me	del 2 Option 2 '	"Car_sameprice"	(with "profile").
---------------------	------------------	-----------------	-------------------

Car_sameprice	Coef	Std. Err.	P> s	Lower limit ci 95%	Upper limit ci 95%
Iprofile_2 (Male city center)	0.3754224	0.1471205	0.011	0.0370	0.6637
Iprofile 3 (Male highest salary)	0.1037161	0.1722673	0.528	-0.2289	0.4463
Pactor 4: Performance	0.2885597	0.0565134	0.000	0.1777	0.3993
Factor 5: Price Compensation	0.3249849	0.0583146	0.000	0.2106	0.4392
Factor 8: Missing infrastructure	-0.2060537	0.0620898	0.001	-0.3277	-0.0843
cone	1.488456	0.0775327	0.000	1.3364	1.6404

Log likelihood: -892.87321. Number of obs = 1981. LR chi2(5) = 74.07.

Prob > chi2 = 0.0000. Pseudo R2 = 0.0398.

### Transportation Research Part D 114 (2023) 103530

consumers with lower income and education, living in suburban and rural areas. However, category 3 of the variable "profile," which referred to male consumers with the highest salary living in suburban areas and having had previous experience with EV, showed no statistical significance; thus, the coefficients tended to suggest that for this consumer group there was no influence on the preference for EV if these type of cars cost the same as the others.

In contrast to Model 1, "missing infrastructure" now showed statistical significance with a negative coefficient in both logit options, assuming that consumers' preferences for EVs were lower with a missing infrastructure for recharging. "Price compensation" was interpreted to mean that lower consumption and lower maintenance costs can compensate for the higher purchase price for EVs. "Performance" referred to technical data, such as range and performance, and the better these data were, the higher the preference for an EV.

In summary, when comparing all four models, the price comparable models showed slightly better prediction accuracy, which strengthens the present approach of conducting a second model with the control variable of prices. In the following, the pseudo R2 and accuracy of the four models are summarized.

- Model 1 Option 1: pseudoR2 = 0.17, accuracy (correctly classified preferences) = 72.80%
- Model 1 Option 2: pseudoR2 = 0.08, accuracy (correctly classified preferences) = 67.51%
- Model 2 Option 1: pseudoR2 = 0.29, accuracy (correctly classified preferences) = 85.71%
- Model 2 Option 1: pseudoR2 = 0.04, accuracy (correctly classified preferences) = 82.23%

### 4.7. Results of hypotheses for both models

In comparison to the first model (assuming different prices), the second model (assuming equal prices) provided further statistical relevance. It is noteworthy that reputation-driven consumers showed negative statistical relevance in the second model based on Factor 1 "reputation-driven," meaning that if prices were the same for all vehicles, the probability of preferring an EV over an ICB vehicle would decrease. Griskevicius et al. (2010) also found that status motives increased the preference for green products, especially when these products cost more than non green products. Griskevicius et al. (2010) and Hafner et al. (2017) have suggested that people might not agree that image matters when adopting EV when asked directly. Therefore, the role of image and reputation is highly complex, and consequently consumers behavior. For five of our hypothese, we found statistical evidence in only one of the two models, which raises the possibility that the positive tests may have been "false positives" due to the increasing error rate, and thus increasing the probability of incorrectly rejecting the true null hypothesis by coming about a significant result by chance. However, we found no concerning impact. Table 11 in the appendix shows the hypothese' results.

### 4.7.1. Consumer hypotheses

Regarding Hypothesis 1, "Females are more likely to prefer EVs than men," this assumption can be rejected in both models, as profiles 2 and 3, which included male consumers, showed a positive sign compared to group 1 in which women were prevalent; thus, in this sample men seemed more likely to prefer EVs. As previously explained, it is important to consider that not each individual who responded to the survey fit 100% the definition of the different groups created from MCA. If this result is accepted with some caution, Hypothesis 1 is to be rejected, and this outcome is in line with Plötz et al. (2014). As for the variable age, our result suggests rejecting Hypothesis 2 based on Model 1, as the factor "life stage," which included the variable "age," showed a positive sign, meaning that the older the consumers were, the higher the probability of preferring an EV. This result supports the findings by Johansson-Stenman and Martinsson (2006), Zhang et al. (2011), Plötz et al. (2014), Peters and Dütschke, (2014) and Jansson et al. (2017). As previously explained, this hypothesis was rejected in the first model, and statically was not significant in the second model. Hypothesis 3 can be accepted with the different profile categories created through MCA that showed a positive impact of belonging to profile 2 or 3 (higher education) compared to profile 1 (lower education). Thus, a higher level of education led to a higher probability of preferring an EV, which is in line with the current literature (Hidrue et al., 2011; Sanitthangkul et al., 2012; Olson, 2013; Jansson et al., 2017; Mukherjee & Ryan, 2020; Nayum and Klöckner, 2014). The same applies for Hypothesis 4, according to which a higher income leads to a higher probability of preferring an EV, in accordance with Bjerkan et al. (2016), Plötz et al. (2016), Plötz et al. (2017), Junquera et al. (2016), Erdem et al. (2010). Hypothesis 5 is to be accepted based on the different profile categories, which showed that people living in urban areas (profile 2) were more likely to purchase an EV than those living in rural areas (profile 1). This result is in line with Mukherjee and Ryan (2020) ) and adds further evidence concerning this variable. Hypothesis 6 states that consumers who have children (more household members) are more likely to buy an EV, as the results of Zhang et al. (2011), Nayum and Klöckner (2014), Plötz et al. (2014) showed. This was confirmed in both models, based on the positive significance of factor 6. Also, the fact of owning a car, as Hypothesis 7 assumes, can be accepted in both models and provides further evidence for what Zhang et al. (2011) and Nayum and Klöckner (2014) found. As for Hypothesis 8, having had previous experience seemed to increase the preference for EVs and therefore, Hypothesis 8 can be accepted based on the result of the previously defined profiles. The positive impact of having had previous experience confirms former findings found for this variable, among others by Xu et al. (2020), Liu et al. (2020) and Schmalfuß et al. (2017) and Jensen et al.

### Transportation Research Part D 114 (2023) 103530

(2013). Hypothesis 9 deals with the question of whether reputation- and status-driven people have a higher probability of preferring an EV, aiming to provide further contribution to the literature especially based on the research by Hahnel et al. (2014), Johansson-Stemman & Martinsson (2006), Rahmani and Loureiro (2019), Ozaki (2011), Laroche et al. (2001), Lane and Potter (2007), and Hur et al. (2013). This can be accepted based on the significant level of the factor "social status" in Model 1 Option 1. Consumers believe that an EV improves their image, reputation, and social status. The result regarding the impact of status was reinforced in Model 2 Option 1, where "social status" again showed a positive statistical significance. More interestingly, the factor "reputation-driven consumers only prefer EVs if these types of vehicles are more expensive. Once EVs cost the same as other vehicles, they seemed not to be a preferred option for this consumer group. This is an interesting result and can serve as useful evidence for future research.

### 4.7.2. Car attributes hypotheses

Hypothesis 10 states that a higher purchase price for EV decreases the preference for EVs, and this is to be accepted based on Model 1 due to the statistical significance of the factor "price of EV." This outcome strengthens the results of Egbue and Long (2012), Knez et al. (2014), Lane and Potter (2007), Bjerkan et al. (2016), Ozaki (2011), Lieven et al. (2011), and Cecere et al. (2018). As mentioned above, the factor "price" was not included in Model 2, based on the model's assumption that all cars cost the same. Hypothesis 11, stating that lower consumption and lower maintenance of an EV can compensate for the higher purchase price, represented by the factor "price" was validated in both models. This evidence is in line with the research conducted by Lane and Potter (2007), Gallagher and Muchlegger (2011), Egbue and Long (2012). Hypothesis 12 concerns whether a higher driving range, in the form ofthe distance the vehicle can drive before recharging, increases the preference for an EV. Several authors (see e.g. Hidrue et al. 2011, Lieven et al., 2011; Egbue and Long, 2012; Hackbarth and Madlener, 2016; Barkenbus, 2020) have supported this assumption with their research results. In our analysis, the driving range was represented by both the factors "performance" and "range anxiety," and based on the statistical significance of the factor "performance," Hypothesis 12 is to be accepted in both models. Although the factor "range anxiety" and "performance" showed statistical significance. All in all, the hypothese about the different car attributes helped to better understand consumer behavior and the factors that influence their preferences for EVs.

### 4.7.3. Environmental settings hypotheses

Hypothesis 13 analyzes the impact of an EV charging infrastructure, which was represented by the factor "missing infrastructure." Several authors found a significant, positive impact of a good infrastructure for charging on the preference for EVs (Sierzchula et al., 2014; Hoen and Koetse, 2014; Li et al., 2017a; Martínez-Lao et al. (2016); Hardman et al., 2018; Oliveira et al., 2019; Barkenbus, 2020). Our results for this variable showed no statistical significance in Model 1 but a statistical significance with a negative coefficient in Model 2 in both logit options. Therefore, Hypothesis 13 is to be accepted based on Model 2. Hypothesis 14 concerns whether governmental supports increase the preference for an EV, which had been investigated in several research studies with positive affirmation (Gallagher and Muehlegger, 2011; Tureksin et al., 2013; Hardman et al., 2017; Wang et al., 2017; Cordera et al., 2019; Li et al., 2019). We showed (Section 4.5.1, Table 4) that people who consider EV prices important (factor 9) are less likely to intend to buy an EV. The 'subventions' variable ("The purchase of an electric vehicle should be incentivized by financial advantages") has a rotated factor loading of 0.490 on factor 9, as shown in Table 12 in the appendix ("Scale\_subv-s" for Factor 9). This indicates that the two are associated and, hence, that that price-conscious car buyers may also tend to support subventions for EVs. This is consistent with the hypothesis that governmental supports would increase the preference for an EV through their tendency to reduce the initial purchase price. Since the factor "price of EV" showed statistical significance in Model 1, Hypothesis 14 can be accepted, according to which government support contributes to increasing the preference for an EV. Hypothesis 15 analyzed the impact of information availability reflected in the factor "lack of knowledge," in order to support the positive relationship between information availability and EV preference, as found by Hidrue et al. (2011), Ozaki (2011), Egbue and Long (2012), Tureksin et al. (2013), Rahmani and Loureiro (2019). In Model 1, the factor was not significant; however, it was statistically significant in Model 2 and therefore can be confirmed based on the Model 2

Comparing both models proved the robustness of the first model and yielded good performance. The second model provided additional validity and improved interpretation and understanding of consumer behavior, showing that reputation-driven consumers are interested in EV as a sustainable product only when prices are more expensive compared to other vehicles. The model revealed that reputation-driven consumers prefer EVs due to their higher purchase price, as they apparently provide some kind of exclusivity. This fact is of great interest and is explained in more detail in our conclusions, Section 5, below. The approach of running two models with two different dependent variables is acceptable in order to provide greater interpretation and a deeper understanding of consumers of EVs when assuming the same price for all vehicles. However, and as stated as a limitation in the last section, future research should focus on different prices within hypothetical choice experiments.

### 5. Discussion, conclusion and policy implications

In conclusion, this paper presents, in a comprehensive and systematic way, the impact of different variables influencing the preference for EVs with a strong emphasis on consumer behavior. It includes (1) consumers' sociodemographic variables with an

### Transportation Research Part D 114 (2023) 103530

additional focus on experience and consumer behavior, (2) car attributes, and (3) environmental settings, such as governmental support schemes and infrastructure development on the preference for EV, additional to the findings of how consumer preferences would change if purchase prices were the same for both BEV and ICB vehicles. Based on this structural approach, the findings and recommendations help validate the present research literature to improve the utility of future studies. This study explores the role of reputation, status, and image as factors related to whether an individual will prefer an EV over other vehicles. By highlighting the importance of reputation, it gives valuable information about consumers' behavior. Regarding socioeconomic factors, there are contradictory results in the current literature. At the same time, there is a common understanding that sociodemographic variables exert significant influence. In summary, we could show that a higher education and higher salary, as well as having children and living in urban areas, rather than rural areas and owning a vehicle are positively reflected in the preference for an EV.

At the outset, we asked, "What effect does EV experience have on potential EV adoption?" Previous research has shown that experiences can encourage EV adoption (Liu et al., 2020; Xu et al., 2020; Rauh et al., 2020; Schmalfuß et al., 2017; Hahnel et al, 2014; Schmalfuß et al., 2014; Jensen et al., 2013). We found that experience was more common in a particular socio-demographic group: men with higher salaries who live in suburban areas tended to have EV experience. Compared to a reference group of women with less education, lower income, and living in rural or suburban areas, these men in our sample set had more intention to purchase EVs but did not show a clear difference in EV preference (at equal prices with other vehicles). This could be interpreted as showing that lower-income groups tend not to have experimented with EVs (perhaps due to price barriers) but may share preferences for EVs with those who have. However, given those previous research findings that indicate the encouraging effect of EV experiences it may also be encourage EV adoption in this group, particularly as prices of EVs and non-EVs begin to equalize.

Furthermore, our study suggest that the more consumers are driven by reputation, the less they opt for an EV in the situation that EVs cost the same, which is an interesting finding. It is worth considering whether "reputation drive" does not capture the socially desirable aspects of cars other than EVs once "social desirability" is controlled statistically within the model and "purchase price" is removed from the equation (since high-status cars are usually more expensive). A possible follow-up is a moderated multiple regression approach allowing the two variables reputation and price to together explain more, or less, variance than they might do each individually.

Analysis of the heterogeneity of a driver's willingness to purchase an EV is important and useful for public decision-makers, such as governments, to implement correct measures by understanding the market and consumers. Although the study sample is representative of the population of Barcelona with respect to age and gender, it is still useful to take the results into account for policy and decision-making. As other studies have shown (e.g. Gallagher and Muchlegger, 2011; Hardman et al., 2017; Wang et al., 2017; Li et al., 2019), the adoption of EVs is likely to be limited without significant governmental incentives. The potential impact of governmental incentives was validated in both models of this study. Given the low market penetration of EVs, incentives are believed to be a prerequisite to eventually change consumers' environmental behavior. As for the Spanish market, the government put in place the new "MOVES III" support in 2021, which is an aid program to encourage the purchase of electric, plug-in hybrid and fuel cell vehicles; however, it needs certain improvements, on which automotive associations are working. Governments should encourage the availability of information on EVs to clarify misunderstandings about their performance. Additionally, a good infrastructure system should be promoted and implemented.

Overall, the study addresses environmental and sustainability research by focusing on consumer behavior. The hypotheses are tested with two different dependent variables. In doing so, the present study is one of the first to investigate the consumers behavior and preference for EVs using different dependent variables while contrasting previous results concerning sociodemographic variables. The second model highlights the importance of reputation for consumers, when adopting an EV. Being reputation-driven positively influences the preference for EVs only if these cars are more expensive. This result leads to the interpretation that inexpensive sutainable products might undermine a consumers' ability to signal their wealth and purchasing power, and therefore green products are only preferred if they are more expensive. This research can lead to the conclusion that people tend to care more about reputation and social acceptance than about environmental issues. In summary, this study adds value and insights for EV adoption from a consumer perspective and confirms earlier findings while applying new empirical approaches. The research provides a comprehensive analysis of consumer' demographic variables when adopting EVs, car attributes, and external environmental settings, and applies an additional model to analyze consumer behavior by assuming the same prices for all vehicles.

### 6. Limitations

Although this research shows interesting findings and consequently applicable measures for higher EV adoption, some limitations must be taken into account when interpreting the results. Overall, it should be taken into consideration that it is a study of the relationships between different questionnaire answering patterns and not a study of cause and effect, such as an experiment trial. For future studies, an experiment trial could be applied. Regarding environmental concern, this study included statements to be answered on a Likert Scale, such as "It is important to care for the environment," "For the purchase of an EV, I am motivated by lower contamination compared to an ICEV," etc.; however, future research should focus more on environmental measurements and use as reference the items of the NEP Scale by Dunlap and Van Liere published in 1978. In relation to consumer attitudes and behavior, further research on the connection between EVs and environmental concerns is essential.

### Transportation Research Part D 114 (2023) 103530

The study focuses on EV in general, which also includes HEV and PHEV, where psychological barriers to adaptation are easier to overcome than in the case of pure BEVs, which only run on electricity and have clearer technological differences. It might be treacherous to generalize results from AFVs to BEVs. Therefore, in order to enrich the literature and focus on the most innovative technologies, future studies should mainly focus on BEVs. In line with the study by Noppers et al. (2016), it is critical to keep in mind that people do not necessarily highlight and recognize the importance of symbolic self-attributes, such as the impact on self-identity and social status, when asked directly about important factors for the adoption of sustainable innovations, such as an EV. Consistent with Herberz et al. (2020) and Gleim and Lawson (2014), consumers may admit the importance of a sustainable approach to green products, but they do not always translate this attitude into actual behavior. Future research should further analyze the psychology of consumers to review whether consumers underestimate the importance of symbolic attributes. The present paper applied factor analysis (EFA) and MCA, which implied data reduction in order to create and label different factors and dimensions. This approach helps to reduce correlation between variables; however, it has to be acknowledged that original hypotheses cannot be evinced unambiguously.

Also, it is important to consider that consumer behavior may change over time and it would be interesting to know how status- and image-focused behavior will change once EVs become more accessible to all consumers (see for further information Adnan et al. 2017). It is vital to deal with consumers' attitudes and preferences to be more successful in adopting sustainable means, such as green vehicles. At the same time, it is important to conduct a cross-country comparison to generalize the results. Southern Buropean Countries, such as Spain or Italy, suffer a shortfall of research in this field. Regarding sociodemographic variables, future research should take into consideration the change in transportation patterns in society, e.g., decreasing car ownership and increasing car-sharing options, especially for younger generations (see Efthymiou et al., 2013). At the same time, it is interesting to analyze the relationship between vehicle ownership and household relocations, euch as moving to suburban geographics (see Schouten, 2022).

Future research could also analyze in depth the role of the different automotive brands. In the present study, the variable "brand" is included in the factor analyses, but it would be of interest to know whether consumers prefer EVs of a specific brand when adopting luxury brands that might convey social status (is consumer's behavior different when adopting luxury brands, such as Porsche, Mercedes, Audi compared to VW, Renault, KIA, etc.). Despite these limitations, our study does point out a path toward fruitful future research that can be built up from this paper's outcome.

### Declaration of Competing Interest

The authors declare that they have no known competing financial interests or personal relationships that could have appeared to influence the work reported in this paper.

### Data availability

Data will be made available on request.

### Appendix A

See Tables 8-13

# Table 8

Definition EVs.		
Vehicle type	Short name	Description*
Battery Electric Vehicle	BEV	BEVs run entirely by an electric motor which works solely with batteries, and consequently are without any combustion gasoline engine. The batteries are usually larger than the ones for PHEVs and are rechargeable, so that the vehicle can be plugged into an external source of electricity. BEVs can also, like all electric vehicles, recharge their batteries through regenerative braking for which its kinetic energy is converted into electricity when slowing the car down. Such cars are zero emission vehicles.
Plug-in Hybrid	PHEV	PHEVs consist of an electric or battery motor in combination with an internal combustionengine; while the battery- powered electric motor is the main power source. The battery is often smaller than the one in pure BEVs. Both HEVs and
Electric Vehicles		PHEVs combine the internal combustion engine with the battery and electric motor, but the PHEVs can be recharged from external sources, such as plugging them in at home, regenerative braking, or by gas engine.
Hybrid electric vehicles	HEV	HEV is a hybrid vehicle, and is mainly powered by an internal gasoline combustion engine. The electric motor is only used to complement this combustion engine. Such cars use the electric motor at low speeds and then change into gasoline power, in contrast to PHEVs. Thus, the main power source is still gasoline. In doing so, such cars combine benefits of both kinds of power sources and are considered a combination of low emission and conventional care.
Fuel-cell electric vehicles	FCEV	PCEVs uses electricity which is created by using a fuel cell powered by hydrogen from an on-board tank that is combined with atmospheric oxygen. These vehicles do not produce tailpipe emissions.
Range-extended electric vehicle	REEV	REEV is powered by an electric motor and an auxiliary power which is a small petrol engine as electric generator to supply the electric motor. The auxiliary combustion engine is used only to supplement battery charging and consequently to increase the vehicles range.

Source: U.S.Department of Transportation (2022); (Tran et al., 2021).

\* Further types are existing, but are not explained in more detail here, e.g. hydrogen fuel cell vehicles, natural gas vehicles NGV.

References Liter	rature R	eview. Hypothesis	Authors (Literature Review)	In contrast
Consumer	H1	Pemales are more likely to prefer EVs than men.	Johanson-Stemman & Martinsson, 2006; Knes et al., 2014; Prakash et al., 2014; Jansson et al., 2017; Simzekoglu & Nayum, 2018; Yang et al. 2019; Sowarong et al., 2019	Plöts et al., 2014
	H2	The younger the consumer, the higher the likelihood of preferring an EV over an ICE vehicle.	laroche et al., 2001; Hidrue et al., 2011; Sanitthangkul et al., 2012; Knes et al., 2014; Hackbarth & Madlener, 2016; Mukherjee & Ryan, 2020	Johansson-Stenman and Martinsson, 2006; Zhang et al. 2011; Plöts et al., 2014; Peters & Dütschke, 2014 Jansson et al., 2017
	HS	Higher education leads to an increased probability of	Hidrue et al., 2011: Sanitthanskul et al., 2012: Olson, 2013: Jansson et al.,	no signficance: Egbue and Long, 2012 Johansson-Stenman and Martinsson, 2006: Zhang
	H4	preferring an EV over an ICE vehicle. Higher income leads to an increased probability of	2017; Muldherjee & Ryan, 2020; Nayum and Klöckner, 2014 Bjerkan et al., 2016; Plöts et al., 2016; Plöts et al., 2017; Junquera et al.	et al., 2011; Hackbarth & Madlener, 2016. Nayum and Klöckner, 2014;
		preferring an EV.	(2016); Erdem et al., 2010	no significance: Sanitthangkul et al., 2012; Egbue and Long, 2012; Knes et al., 2014; Hidrue et al., 2011. Green products: Gleim and Lawson (2014)
	H5	Living in urban areas leads to an increased probability of preferring an BV.	Mukherjee and Ryan, 2020	Plötz et al., 2014
	H6	Having children leads to an increased probability of preferring an EV.	Zhang et al., 2011; Nayum and Klöckner, 2014; Plötz et al., 2014. household size	-
	H7	Possessing a car (independent of model) leads to an increased probability of preferring an BV.	Zhang et al., 2011; Nayum and Klöckner, 2014: number of cara	Hidrue et al., 2011
	HB	Having had previous experience leads to an increased probability of preferring an EV.	Jensen et al., 2013; Schmalfuß et al., 2014; Peters & Dütschlee, 2014; Hahnel et al., 2014; Jaron et al., 2014; Peters & Dütschlee, 2014; Nayum et al., 2016; Schmalfuß et al. 2017; Günther et al., 2019; Rauh et al., 2020; Herbers et al., 2020;Xu et al., 2020; Liu et al. (2020)	Skippon et al., 2016; Bühler et al., 2014
	H9	Reputation- and status-driven consumers are more likely to prefer EVs.	Hahnel et al., 2014; Johanson-Stemman & Martinason, 2006; Rahmani and Loureiro, 2019; Otaki, 2011; Laroche et al., 2001; Lane & Potter, 2007; Hur et al., 2013	-
Car attributes	H10	A higher list price for $\ensuremath{EV}$ lowers the preference for $\ensuremath{EVs}$ .	et al., 2015 Bgbue and Long, 2012; Knes et al., 2014; Lane and Potter, 2007; Bjerkan et al., 2016: Ocaki 2011: Lieven et al., 2011: Cecere et al. 2018	-
	H11	Lower consumption and lower maintenance costs	Lane and Potter, 2007; Gallagher and Muehlegger, 2011; Egbue and Long,	-
		compensate for the higher purchase price of EVs and leads to an increased probability of preferring an EV	2012	
	H12	A higher range of EVs, leads to an increased probability of preferring an EV.	Hidrue et al. 2011; Lieven et al., 2011; Egbue & Long, 2012; Hoen & Koetse, 2014; Schneidereit et al. 2015; Hackbarth & Madlener, 2016; Cecere et al., 2018: Günther et al., 2019: Barkenbus, 2020	For unexperienced drivers: Franke & Krema, 2013
Environ- mental	H13	Better infrastructure (charging stations, wallbox installations) the context shows leads to an increased	Sierrchula et al., 2014; Hoen & Koetze, 2014; Li et al., 2017a; Martínez-Lao et al. (2016): Hardman et al., 2018: Oliveira et al., 2019: Barkenbus, 2020	Weaker than other incentives: Harrison and Thiel, 2016
oettingo		probability of preferring an EV.		
-	H14	Oovernmental support for EVs leads to an increased probability of preferring an EV.	Gallagher and Muehlegger, 2011; Turckøin et al., 2013; Hardman et al., 2017; Wang et al., 2017; Cordera et al., 2019; Li et al., 2019	Zhang et al., 2011; Hackbarth & Madlener, 2016; For younger consumers: Mukherjee and Ryan, 2020
	H15	More available information combined with the know- how of dealers, leads to an increased probability of	Hidrue et al, 2011; Ozaki, 2011; Egbue and Long, 2012; Turcksin et al., 2013; Rahmani & Loureiro, 2019	-

Transportation Research Part D 114 (2023) 103530

# Table 10

10 Factors	defined	through	factor	analysis.	

Factor	Variables	Definition Variables	Question Survey	Definition Factor
Pactor 1	Pactor_Brand Factor_Design Factor_SocAccept	Brand Design Social Acceptance	What are the most important factors when buying a new car? Please indicate on a scale from "1 = not important at all" to "10 = most	Reputation driven
Factor	Factor Reput Scale personalnecess	Reputation An electric vehicle fits my personal	important". Please indicate on a scale from 1 (completely	Fitting
2	Scale_professionalnecess	necessities. An electric vehicle fits my professional necessities.	disagree) to 5 (completely agree) with the following. (EV = electric vehicle. ICE = internal combustion engine; traditional	necessities
	Scale_lessemiss	Recenter. For the purchase of an EV, I am motivated by a lower contamination of an EV (compared to an ICE).	vehicle)	
Factor 3	Scale_image_socialstatus	Driving an electric vehicle would improve my image and social status.	Please indicate on a scale from 1 (completely disagree) to 5 (completely agree) with the	Social Statue
	Scale_ecofriendlyimage	For the purchase of an EV, I am motivated by an eco-friendly image towards others (others will think that I care about the environment).	following. (EV = electric vehicle. ICE = internal combustion engine; traditional vehicle)	
	Scale_statussociety	Individuals who purchase an EV have a better status in society.		
Pactor 4	Factor_Drive	Driving Range (distance your car can drive before recharging/refueling)	What are the most important factors when buying a new car? Please indicate on a scale	Performance
	Factor_Conzum Factor_Perf Factor_Emiss	Consumption Performance (HP, lowH) Emissions	from "1 = not important at all" to "10 = most important".	
actor 5	Scale_lowerconsumhigherprice	The lower consumption (cost) of an electric vehicle can compensate for a higher initial price of EVs vs traditional care.	Please indicate on a scale from 1 (completely disagree) to 5 (completely agree) with the following. (EV = electric vehicle. ICE =	Price compensation
	Scale_lowrunningcosts	The lower running costs for workshop, parts, maintenance etc. can compensate for the higher initial price of electric vehicles va traditional care.	internal combustion engine; traditional vehicle)	
Pactor 6	Age Children	quantitative variable	How old are you How many children do you have?	Life Stage
actor 7	Evless_lessinfo	<ul> <li> the little information provided about electric vehicles.</li> </ul>	Electric vehicles are not sold more often due to	Lack of knowledge
	Evless_knowledgeDealer	the lack of knowledge about electric vehicles of sales advisors in dealerships	Please indicate from a scale from 1 (completely disagree) to 5 (completely agree) for the following assumptions of why electric vehicles are not sold more often.	
actor 8	Evless_wallbox	the fact of not having a private parking space to install chargers (Wallbox).	Electric vehicles are not sold more often due to	Missing infrastructure
	Bvless infrastr Bvless_installprivatecharger	the lack of public chargers. the effort (approval by community) to install a private charger in a shared parking space.	Please indicate from a scale from 1 (completely disagree) to 5 (completely agree) for the following assumptions of why electric vehicles are not cold more often.	
actor 9	Factor_Price	Price, cost of car	What are the most important factors when buying a new car? Please indicate on a scale from "1 = not important at all" to "10 = most important".	Price/ Financi aspects
	Bvlear_price	Electric vehicles are not sold more often due tothe high purchase price.	Electric vehicles are not sold more often due to Please indicate from a scale from 1 (completely disagree) to 5 (completely agree) for the following assumptions of why electric vehicles are not sold more often.	
Pactor 10	Evless perfor Evless_range	the performance of the electric vehicle. the limited range of electric vehicles.	Electric vehicles are not sold more often due to Please indicate from a scale from 1 (completely disagree) to 5 (completely agree) for the following assumptions of why electric vehicles are not sold more often.	Range Anxiety

5

# K.M. Bulwnann and J.R. Criada

Category		Hypothesis	Results Model 1 (assuming different prices)	Results Model 2 (assuming equal prices)
Consumer	H1	Females are more likely to prefer EVs than men.	Rejected (Profile category 2 and 3 are males)	Rejected (Profile category 2 : males)
	H2	The younger the consumer, the higher the likelihood of preferring an EV over an ICE vehicle.	Rejected (Factor 6)	not significant (Pactor 6)
	H3	Higher education leads to an increased probability of preferring an EV over an ICE vehicle.	Accepted (Profile)	Accepted (Profile)
	H4	Higher income leads to an increased probability of preferring an EV.	Accepted (Profile)	Accepted (Profile)
	HS	Living in urban areas leads to an increased probability of preferring an EV.	Accepted (Profile)	Accepted (Profile)
	H6	Having children leads to an increased probability of preferring an EV.	Accepted (Pactor 6)	Accepted (Factor 6)
	H7	Possessing a car (independent of model) leads to an increased probability of preferring an BV.	Accepted (Profile)	Accepted (Profile)
	HS	Having had previous experience leads to an increased probability of preferring an EV.	Accepted (Profile)	Accepted (Profile)
	H9	Reputation- and status-driven consumers are more likely to prefer EVs.	Accepted (Pactor 3)	Accepted (Pactor 3 and Pacto
			Not significant (Factor 1)	1)
Car attributes	H10	A higher list price for EV lowers the preference for EVs.	Accepted (Pactor 9)	Not included
	H11	Lower consumption and lower maintenance costs compensate for the higher purchase price of EVs and leads to an increased probability of preferring an EV	Accepted (Factor 5)	Accepted (Pactor 5)
	H12	A higher range of EVs, leads to an increased probability of preferring an EV.	Accepted (Factor 4)	Accepted (Factor 4)
			Not significant (Pactor 10)	Accepted (Pactor 10)
Environ-mental settings	H13	Better infrastructure (charging stations, wallbox installations) the context shows leads to an increased probability of preferring an EV.	not significant (Factor 8)	Accepted (Pactor 10)
	H14	Governmental support for EVs leads to an increased probability of preferring an EV.	Accepted (Factor 9)	(Factor 9 not included)
	H15	More available information combined with the know-how of dealers, leads to an increased probability of preferring	not significant (Pactor 7)	Accepted (Pactor 7)
		an EV.	-	-

K.M. Bulynann and J.R. Criado

Table 12		
Rotated factor loadi	ings and unique variances – 1 Rotated factor loadings (pattern matrix) and unique variances.	

Variable	Factor1	Factor2	Factor3	Factor4	Pactor5	Factor6	Pactor7	Factor8	Factor9	Factor10	Uniquenea
Age	0.0540	-0.0121	-0.0372	0.0485	-0.0436	0.8996	-0.0352	0.0177	-0.0406	0.0605	0.1751
Children	0.0352	-0.0240	0.0151	0.0146	-0.0043	0.8376	-0.0060	-0.0233	0.0132	-0.0012	0.2091
actor_Brand	0.7488	0.0588	-0.0611	-0.0262	0.0252	0.1090	-0.0331	0.0603	0.0578	0.0384	0.4093
actor Price	-0.0235	-0.0537	0.0156	0.2934	-0.0119	-0.3606	0.0296	-0.0126	0.5471	-0.0673	0.4752
actor Drive	0.1126	0.0469	0.0148	0.6471	-0.0196	0.0939	-0.1025	0.0676	-0.0042	0.1613	0.5159
Pactor Des – n	0.7421	0.1075	-0.0416	0.0766	-0.0057	-0.0917	-0.0366	0.0550	-0.0145	0.1111	0.4048
Pactor Con - m	-0.0402	-0.0430	0.0051	0.7516	0.0084	-0.0843	0.1457	0.0417	0.2500	-0.0312	0.3376
Pactor_Perf	0.3840	-0.0666	-0.1636	0.5283	-0.0561	-0.0393	0.1236	0.0450	0.0251	0.0768	0.5121
Pactor Emiss	-0.0798	0.2625	0.0605	0.7006	0.0991	0.1781	0.1319	-0.0322	-0.1415	0.0230	0.3493
Pactor_Soc - t	0.6976	-0.0112	0.3546	-0.0598	0.0194	0.1019	0.0687	-0.0207	-0.1133	0.0035	0.3551
actor Reput	0.7403	-0.0607	0.2133	0.0174	0.0439	0.0652	0.0333	-0.0279	-0.0590	-0.0324	0.3899
cale_pere - c	0.0377	0.7966	0.0608	0.0528	0.0920	-0.0480	0.0737	-0.0438	0.0623	-0.1328	0.3179
cale prof – c	0.0991	0.7910	0.0475	-0.0106	0.0341	-0.0015	-0.0167	-0.0001	0.0469	-0.0606	0.3548
cale_imag - o	0.1032	0.1959	0.7537	0.0041	0.0987	-0.0607	-0.0464	0.0273	0.0336	-0.0442	0.3635
cale life – e	-0.0237	0.4820	0.4605	0.0775	0.1378	-0.0305	0.1897	-0.0557	0.0503	-0.0254	0.4813
cale envi – n	-0.2265	0.3992	0.0632	0.3035	0.0902	-0.1022	-0.0068	0.1270	-0.1119	0.0658	0.6415
cale less - s	-0.0909	0.5215	0.2923	0.1964	0.2238	0.0687	0.1559	0.0074	0.1463	0.0225	0.4947
cale ecof – e	0.2181	0.0147	0.7174	-0.0547	0.0609	0.0575	0.1274	-0.0444	0.0019	0.0388	0.4079
cale_stat - y	0.0093	0.0375	0.7932	0.0397	0.0717	-0.0220	-0.0587	0.0627	-0.0001	0.0226	0.3543
icale_pena – y	-0.0269	0.2695	0.1975	0.1123	0.3799	0.1953	0.1019	-0.0257	-0.1848	0.0102	0.6473
cale_oubv - o	-0.0512	0.3892	0.2175	0.0376	0.1067	0.0572	0.1435	0.1061	0.4901	0.1027	0.5000
icale_will – e	-0.1063	0.2741	0.1176	0.2996	0.4755	0.0999	-0.0429	0.0197	-0.3449	0.0440	0.4503
cale lowe - e	0.0290	0.0902	0.0730	0.0270	0.8823	-0.0457	0.0031	0.0271	-0.0095	-0.0272	0.2027
cale_lowr - a	0.0351	0.0288	0.0636	-0.0296	0.8667	-0.0316	0.1010	0.0253	0.0723	-0.0175	0.2245
vless price	-0.0792	0.1553	-0.0030	0.0223	0.0199	0.0391	-0.0070	0.1449	0.7313	0.0441	0.4093
wless wal - x	0.0103	-0.0455	0.0109	0.0551	0.0397	0.0006	0.0225	0.8026	0.1053	-0.0385	0.3356
vless les — o	-0.0092	0.0993	-0.0121	0.1113	0.0662	-0.0564	0.8031	0.1279	0.0541	0.0130	0.3056
vless kno – r	0.0270	0.0544	0.0437	0.0560	0.0818	0.0203	0.3041	0.0970	-0.0132	0.0311	0.3270
vless inf – r	0.0104	0.0647	-0.0088	0.0216	0.0366	0.0396	0.1400	0.7536	0.0712	0.0711	0.3947
wless cos - y	0.0462	-0.1440	-0.0261	0.0608	-0.1104	-0.1304	0.3946	0.2061	0.0245	0.3040	0.6363
vless per - r	0.0555	-0.0629	-0.0012	0.0479	-0.0299	-0.0218	0.2816	-0.0956	0.0198	0.7715	0.3053
vless range	0.0434	-0.1065	0.0145	0.0487	-0.0149	0.1382	-0.2107	0.2052	0.0140	0.7535	0.3104
vlem ing – r	0.0729	-0.0712	0.0547	-0.0247	-0.0030	-0.0833	0.2403	0.6296	-0.0665	0.1468	0.4983

### Transportation Research Part D 114 (2023) 103530

### Table 13

Rotated factor loadings and unique variances -2 Rotated factor loadings (pattern matrix) and unique variances.

Variable	Factor1	Factor2	Factor3	Factor4	Factor5	Pactor6	Factor7	Factor8	Factor9	Factor10	Uniqueness
Age						0.8996					0.1751
Children						0.8876					0.2091
Factor Brand	0.7488										0.4093
Factor_Price									0.5471		0.4752
Factor Drive				0.6471							0.5159
Factor Des - n											0.4048
Factor Con - m				0.7516							0.3376
Pactor_Perf				0.5283							0.5121
Pactor Emise				0.7006							0.3493
Factor_Soc - t	0.6976										0.3551
Factor_Reput	0.7403										0.3899
Scale_pere – c		0.7966									0.3179
Scale_prof – c		0.7910									0.3548
Scale_imag – a			0.7537								0.3635
Scale_life – e											0.4813
Scale_envi – n											0.6415
Scale_less — s		0.5215									0.4947
Scale_ecof - e			0.7174								0.4079
Scale_stat - y			0.7932								0.3543
Scale_pena – y											0.6473
Scale_subv – s											0.5000
Scale will - e											0.4503
Scale lowe - e					0.8823						0.2027
Scale_lowr - a					0.3667						0.2245
Evless_price									0.7313		0.4093
Evless_wal - x								0.8026			0.3356
Evless les – o							0.8031				0.3056
Evless kno – r							0.8041				0.3270
Evless inf - r								0.7536			0.3947
Evless cos - y											0.6368
Evless per – r										0.7715	0.3053
Evless range										0.7535	0.3104
Evless ins – r								0.6296			0.4983

(blanks represents abs(loading) < 0.5).

### References

Adnan, N., Nordin, S.M., Rahman, I., Raali, A.M., 2017. A new era of sustainable transport: An experimental examination on forecasting adoption behavior of EVs among Malaysian consumer. Transp. Res. A Policy Pract. 103, 279-295. https://doi.org/10.1016/j.tra.2017.06.010.
 Barkensbus, J., 2020. Prospects for Electric Vehicles. Sustainability. 12, 5813. https://doi.org/10.3390/eu12145813.
 Bjerkan, Nyrbech, and Nordstmme, 2016. Incentives for promoting battery electricvehicle (BEV) adoption in Norway. Transp Res Part D: Transp Environ 2016;43: 169-30. 10.1016/j.tra.2015.12.002.002.

Bühler, P., Ocron, P., Neumann, I., Franke, T., Kremz, J.P., 2014. In EV experience related to EV acceptance? Transport. Res. F: Traffic Paychol. Behav. 25, 34-49. Geerer, G., Corrocher, N., Guerzoni, M., 2018. Price or performance? A probabilistic choice analysis of the intention to buy electric vehicles in European countries. Energy Policy 118, 19-32. https://doi.org/10.1016/j.enpol.2018.03.034. Corders, Ruben and Dell'Olio, Luigi and Ibeas, Angel and Ortúzar, Juan de Dios, 2019. Demand for environmentally friendly vehicles: A review and new evidence. Int.

Conders, Ruben and Dell'Olio, Luigi and Ibeas, Angel and Orticar, Juan de Dios, 2019. Demand for environmentally triendly vehicles: A review and new evidence. Int. J. Sustain. Transport. 13, 210-223. 10.1000/15560318.2018.1459969.
EEA (2021). Greenhouse gas emissions from transport in Europe. Published 18<sup>th</sup> of November 2021. Accessed on 15<sup>th</sup> of March 2022.
Ethymiou, D., Antoniou, C., Waddell, P., 2013. Factors affecting the adoption of vehicle sharing systems by young drivers. Transp. Pol. 29, 64-73.
Egbe, O., Long, S., 2012. Barriers to widespread adoption of electric vehicles: An analysis of consumer attitudes and perceptions. Energy Policy 48, 717–729. https://doi.org/10.1016/i.mon2.2012.06.009.

Brdem, G., Şentürk, İ., Şüngel, T., 2010. Identifying the factors affecting the willingness to pay for fuel-efficient vehicles in Turkey. A case of hybrids. Energy Policy 33, 3030-3043. https://doi.org/10.1016/j.enpol.2010.01.043.

Erdem, C., Senturit, L., Sungel, T., 2010. Identifying the factors affecting the willingness to pay for rue-t-efficient ventices in furkey. A case of myorids. Energy Policy 30, 303–3043. https://doi.org/10.1016/j.engpl.2010.01.043. Pranke, T., Krema, J., 2013. What drives range preferences in electric vehicle users? Transp. Policy 30, 56–62. https://doi.org/10.1016/j.tranpol.2013.07.005. Offein, M., & J. Lawoon, S., 2014. Spanning the gap: an examination of the factors leading to the green gap. J. Consum. Market, 31, 6/7, 503–514. Oriskevicius, V., Tybur, J. M., Van den Bergh, B., 2010. Osing Oreen to Be Seen: Status, Reputation, and Conspicuous Conservation Going Green to Be Seen: Status, Reputation, and Conspicuous Conservation. May 2014. https://doi.org/10.1037/a0017346.

Gallagher, K.S., Muchlegger, E., 2011. Giving green to get green? Incentives and consumer adoption of hybrid vehicle technology. J. Environ. Econ. Manage. 61 (1), 1-15. https://doi.org/10.1016/j.jeem.2010.05.004.

1-15. https://doi.org/10.1016/j.jem.2010.05.004.
Oünther, M., Rauh, N., Krema, J., 2019. How driving experience and consumption related information influences eco-driving with battery electric vehicles – Results from a field study. Transport. Res. P. Traffic Psychol. Behav. 62, 435-450. https://doi.org/10.1016/j.trf.2019.01.016.
Hackbarth, A., Mallener, R., 2016. Willingness-to-pay for alternative fuel vehicle characteristics: A stated choice study for Germany. Transp. Res. A Policy Pract. 09-111, 08. https://doi.org/10.1016/j.trs.2015.12.005.
Hafner, R., Walker, I., Verplanken, B., 2017. Image, not environmentalism: A qualitative exploration of factors influencing vehicle purchasing decisiona. Transp. Res.

97 89 105

A Poincy Pract. 97, 09-103. Hahnel, U.J.J., Goels, S., Spada, H., 2014. How does green suit me? Consumers mentally match perceived product attributes with their domain-specific motives when making green purchase decisions. J. Consum. Behav. 13, 317–327. https://doi.org/10.1002/cb.1471.

Hardman, S., Chandan, A., Tal, O., Turrentine, T., 2017. The effectiveness of financial purchase incentives for battery electric vehicles – A review of the evidence. Renew. Sustain. Energy Rev. 80, 1100–1111. https://doi.org/10.1016/j.rser.2017.05.255.

Transportation Research Part D 114 (2023) 103530

Hardman, S., Jenn, A., Tal, G., Axsen, J., Beard, G., Daina, N., Figenbaum, E., Jakobsoon, N., Jochem, P., Kinnear, N., Plöta, P., Ponteo, J., Refa, N., Sprei, F., Turrentine, T., Witlamp, B., 2018. A review of consumer preferences of and interactions with electric vehicle charging infrastructure. Transp. Res. Part D: Transp. Environ. 62, 508-523. https://doi.org/10.1016/j.trd.2018.04.002.

Harrison, G., Thiel, G., 2016. An exploratory policy analysis of electric vehicle sales competition and sensitivity to infrastructure in Europe. Technol. Forecast. Soc. Chang. 114 https://doi.org/10.1016/j.techfore.2016.08.007.
Herbern, M., Hahnel, U.J.J., Brosch, T., 2020. The importance of consumer motives for green mobility. A multi-modal perspective. Transp. Res. A Policy Pract. 139,

102 118

Hidrue, M.K., Parsons, O.R., Kempton, W., Gardner, M.P., 2011. Willingness to pay for electric vehicles and their attributes. Resour. Energy Econ. 33 (3), 686-705. https://doi.org/10.1016/j.resenseco.2011.02.002.

Hoen, A., Koetze, M.J., 2014. A Choice Experiment on Alternative Fuel Vehicle Preferences of Private Car Owners in the Netherlands. Transp. Res. A Policy Pract. 61, 199-215. https://doi.org/10.1016/j.tra.2014.01.008

Hofenk, D., van Birgelen, M., Bloemer, J., Semeijn, J., 2019. How and When Retailers' Sustainability Efforts Translate into Positive Consumer Responses: The Interplay Between Personal and Social Pactors. J. Bus. Ethics 156, 473–492. https://doi.org/10.1007/s10551-017-3616-1.

Hur, W.M., Kim, Y., Park, K., 2013. Assessing the Effects of Perceived Value and Satisfaction on Customer Loyalty: A "Oreen" Perspective. Corp. Soc. Respon. Environ. Manag. 20 (3), 146-156. https://doi. rg/10.1002/car IAE, 2020. International Energy Agency. Tracking Report May 2020. Accessed on 15th of February 2022.

MSI Iberia, 2022. MSI Informe. Matriculaciones Cierre 2021. Accessed on 18th of Pebruary 2022

INB, 2022. Instituto Nacional de Estadística. Censos de población y viviendas. Accessed on 28<sup>th</sup> of Abril 2022.

coon, J., Pettersson, T., Mannberg, A., Brännlund, R., Lindgren, U., 2017. Adoption of alternative fuel vehicles: Influence from neighbors, family and coworkers. Transp. Res. Part D: Transp. Environ. 54, 61–73. https://doi.org/10.1016/j.trd.2017.04.012. i.org/10.1016

Jensen, A.F., Cherchi, B., Mabit, S.L., 2013. On the stability of preferences and attitudes before and after experiencing an electric vehicle. Transp. Res. D Transp. Environ. 25, 24-32. https://doi.org/10.1016/j.trd.2013.07.006. Jochem, P., Babrowski, S., Pichtner, W., 2015. Assessing CO2 emissions of electric vehicles in Germany in 2030. Transport. Res. A 78 (2015), 68-63. https://doi.org/

10.1016/j.tra.2015.05.007. Johannoon-Stemman, O., Martinnoon, P., 2006. Honestly, why are you driving a BMW? J. Econ. Behav. Organ. 60, 129-146. https://doi.org/10.1016/j.

jebo.2004.08.006. quera, B., Moreno, B., Álvarez, R., 2016. Analyzing consumer a vehicle confidence. Technol. Forecast. Soc. Ghang. 109, 6-14. attitudes towards electric vehicle purchasing intentions in Spain: Technological limitations and

M., Jereb, B., Obrecht, M., 2014. Factors influencing the purchasing decisions of low emission cars: A study of Slovenia. Transp. Res. Part D: Transp. Envir Kne 3-61.

Lane, B., Potter, S., 2007. The adoption of cleaner vehicles in the UK: exploring the consumer attitude-action gap. J. Clean. Prod. 15 (11-12), 1005-1092. https://doi. .1016/i.icler

Laroche, M., Bergeron, J., Barbaro-Forleo, G., 2001. Targeting consumers who are willing to pay more for environmentally friendly products. J. Consum. Mark 18 (6), 503. 550. https://doi.org/10.1109/810400000000155 00615 org/10.1108/E 503 520 h Larson, P., Viafara, J., Parsons, R., Elias, A., 2014. Consumer attitudes about electric care: Pricing analysis and policy implications. Transp. Res. A Policy Pract. 69,

299-314. https://doi.org/10.1016/j.tra.2014.09.002. Li, W., Long, R., Chen, H., Geng, J., 2017a. A review of factors influencing consumer intentions to adopt battery electric vehicles. Renew. Sustain. Energy Rev. 78 299-314. htt

(2017), 318-328, htt /10.1016/i.mer.2017.04.07 Li, W., Long, R., Chen, H., Chen, F., Zheng, X., Yang, M., 2019. Effect of policy incentives on the uptake of electric vehicles in China. Sustainability 11, 3323. https://

Li, S., Tong, L., Xing, J., Zhou, Y., 2017b. The Market for Electric Vehicles: Indirect Network Effects and Policy Design. J. Assoc. Environ. Resour. Econ. 4, 89-133.

Lieven, T., Mühlmeier, S., Henkel, S., Waller, J., 2011. Who will buy electric caro? An empirical study in Germany. Transp. Res. D 16, 236-243. https://doi.org/

Liu, R., Ding, Z., Jiang, X., Sun, J., Jiang, Y., Qiang, W., 2020. How does experience impact the adoption willingness of battery electric vehicles ? The role of peychol ogical factore. Environ. Sci. Pollut. Res. 2020 (27), 25230-25247. https . i.org/10.1007/s11356-0

Martínez-Lao, J., Montoya, F., Montoya, M., Manzano-Agugliaro, F., 2016. Electric vehicles in Spain: An overview of charging systems. Renew. Sustain. Energy Rev. ni.org/10.1016/j.mer.2016.11.239 77 httpa

Mukherjee, S.C., Ryan, L., 2020. Factors influencing early battery electric vehicle adoption in Ireland. Renew. Sustain. Energy Rev. 118, 109504.

Nayum, A., Klockner, C.A., 2014. A comprehensive socio-psychological approach to car type choice. J. Environ. Psychol. 40, 401–411. Nayum, A., Klockner, C.A., Mehmetoglu, M., 2016. Comparison of Socio-Psychological Characteristics of Conventional and Battery Electric Car Buyers. Travel Behav. Soc. 3, 8-20. https://doi.org/10.1016/j.tbs.2015.03.005.

Noppero, B.H., Keiser, K., Milova novic, M., Steg, L, 2016. The importance of instrumental, symbolic, and environmental attributes for the adoption of amart energy systema. Energy Policy 96, 12-18. https://doi.org/10.1016/j.enpol.2016.08.007. Oliveira, G., Roth, R., Diaa, L., 2019. Diffusion of alternative fuel vehicles considering dynamic preferences. Technol. Forecast. Soc. Chang. 147, 83-99. https://doi.

fore.2019.06.002. org/10.1016/j.tech

on, BL, 2013. It's not easy being green: The effects of attribute tradeoffs on green product preference and choice. J. Acad. Mark. Sci. 41 (2), 171-184. ald, R., 2011. 'Adopting austainable innovation: what makes consumers sign up to green electricity?', Business Strategy and the Environment, 20, 1-17. B Ozaki, R., 2011. 'Add Rev. 2011, 10-13.

Peters, A., Dütschke, E., 2014. How do Consumers Perceive Electric Vehicles? A Comparison of German Consumer Groups. J. Environ. Plann. Policy Manage. 16 (3),

Plöts, P., Schneider, U., Globisch, J., Dütschke, B., 2014. Who will buy electric vehicles? Identifying early adopters in Germany, Transp. Res. A Policy Pract. 96-109. 0.1016 2014.0

Plötz, P., Onann, T., Sprei, F., 2016. Can policy measures foster plug-in electric vehicle market diffusion? World Electr. Veh. J. 8, 789-797. https://doi.org/10.3390/ Plöts, P., Onann, T., and Spre, F., 2017. What are the effects of incentives on plug-in electric vehicle sales in Burope?, Collection of open conferences in research

sport (2017), Vol. 2017, 280 Prakash, N., Kapoor, R., Kapoor, A., Malik, Y., 2014. Gender Preferences for alternative energy transport with focus on electric vehicle. J. Soc. Sci. 10, 114-122.

hee /doi.org/10.3844/ia p.2014.114.122 M.L., 2019. Au ng drivero' preferences for hybrid electric vehicles (HEV) in Spain. Res. Trans port. Econ., Elsevier vol. 73(C), 89-97. D., Lou

Rauh, N., Günther, M., Krema, J., 2020. Positive influence of practical electric vehicle driving septences and range related knowledge on drivers' experience and range related knowledge on drivers' experience and range stress. Transport. Res. F: Traffic Psychol. Behav. 71, 182–197. https://doi.org/10.1016/j.trf.2020.03.013. Resvani Z., Jansson J., and Bodin J., 2015. Advances in consumer electric vehicle adoption research. A review and research agend. Transport. Res. Part D: Transp.

Environ. (2015), 122-136, 34. doi:10.1016/j.trd.2014.10.010. itthangkal, J., Rataamevongian, A., Charoenwongmitr, W., Wongkantarakom, J., 2012. Factors Affecting Consumer Attitude toward the Use of Eco-car Vehicles. Procedia. Soc. Behav. Sci. 40, 461-466. https://doi.org/10.1016/j.sbapro.2012.03.216.

Schmalfuß, P., Cocron, P., Kreißig, I., Franke, T., Krema, J., 2014. Is EV experience related to EV acceptance? Results from a German field study. Transport. Res. F: Traffic Psychol. Behav. 25, 34-49. https://doi.org/10.1016/j.trf.2014.05.002.

Transportation Research Part D 114 (2023) 103530

Schmalfuß, F., Mühl, K., Krema, J.P., 2017. Direct experience with battery electric vehicles (BEVs) matters when evaluating vehicle attributes, attitude and purchase intention. Transp. Res. F 46, 47-69. https://doi.org/10.1016/j.trf.2017.01.004.
 Schneidereit, T., Franke, T., Günther, M., Krems, J.P., 2015. Does range matter? Exploring perceptions of electric vehicles with and without a range extender among potentialearly adopters in Germany. Renzy Res Goc GG 8, 198-206. https://doi.org/10.1016/j.erms.2015.06.001.
 Schouten, A., 2022. Residential relocations and changes in vehicle ownership. Transportation 49 (1), 89-113.

Sieruchula, W., Bakker, S., Maat, K., van Wee, B., 2014. The influence of financial incentives and other socio-ecor mic factors on electric vehicle adoption. Energy

Policy 68, 183-194. https://doi.org/10.1016/j.enpol.2014.01.043. Simzekoglu, O., Nayum, A., 2018. Predictors of intention to buy a battery electric vehicle among conventional car drivers. Transport. Res. F: Traffic Psychol. Behav. 60, 1-10. https://doi.org/10.1016/j.trf.2018.10.001.

Skippon, S.M., Kinnear, N., Lloyd, L., Stannard, J., 2016. How experience of use influences mass-market drivers' willingness to consider a battery electric vehicle: A Skippon, S.M., Kinnear, N., Lloyd, L., Stannard, J., 2016. How experience of use influences mase-market drivers' willingness to consider a battery electric vehicle: A randomised controlled trial. Transp. Res. A Policy Pract. 92, 26-42. https://doi.org/10.1016/j.tra.2016.06.034.
 Sovacool, B., Kesterb, J., Noel, L., Zarasua de Rubens, O., 2019. Are electric vehicles masculinised? Gender, identity, and environmental values in Nordic transport practices and vehicle-to-grid (V20) preferences. Transp. Res. D 72, 187–202. https://doi.org/10.1016/j.trd.2019.04.013.
 Trans, M.K., Bhatti, A., Vrolyk, R., Wong, D., Panchal, S., Povler, M., Frazer, R., 2021. A review of range extenders in battery electric vehicles: Current progress and future perspectives. World Electric Veh. J. 12 (2) https://doi.org/10.3990/wevj12020054.
 Turchsin, L., Maireoze, O., Macharia, C., 2013. Private household demand for vehicles on alternative fuels and drive trains: A review. Bur. Transp. Res. Rev. 5 (3), 149–164. https://doi.org/10.1007/12544+013-0095-a.
 Dementer of Enverse trainer and the Partice Particle Vehicle Transp. Res. D 70, 1970.

149-164. https://doi.org/10.1007/s12544-013-0095-m.
U.S.Department of Transportation (2022): EV Basics. Electric Vehicle Types. United States Government, accessed on 25<sup>th</sup> of July 2022.
Wang, S., Jun, Li, Zhao, D., 2017. The impact of policy measures on consumer intention to adopt electric vehicles: Evidence from China. Transp. Res. A Policy Pract, V 105, 14-26. https://doi.org/10.1016/j.tra.2017.00.013.
Xu, O., Wang, S., Li, J., Zhao, D., 2020. Moving towards austainable purchase behavior: examining the determinants of consumers' intentions to adopt electric vehicles. Environ. Sci. Pollut. Res. 27 (18), 22535-22546.
Yang, S., Cheng, P., Li, J., Wang, S., 2019. Which group should policies target? Effects of incentive policies and product cognitions for electric vehicle adoption among Chinese consumers. Energy Policy 135, 111009.
Chang, V. Y., Zou, B. 2011. Advances and accentures and accentures of algebraic fiel vahicles in Chiny. The case of EV. Energy: Policy 39, 2015. 2024.

Zhang, Y., Yu, Y., Zou, B., 2011. Analyzing public awareness and acceptance of alternative fuel vehicles in China: The case of EV. Energy Policy 39, 7015-7024. https://doi.org/10.1016/j.enpol.2011.07.055.